

www.ichangemycity.com/budget

Area:

10.5 km²

\*Inner Ward / Outer Ward:

#### **OUTER WARD**

\*Inner Wards are mostly BMP Wards.
Outer Wards were newly added to BMP in 2009.

#001 KEMPEGOWDA WARD

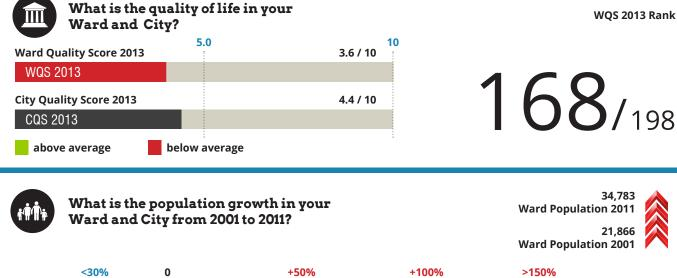
Sri. Y N Ashwath

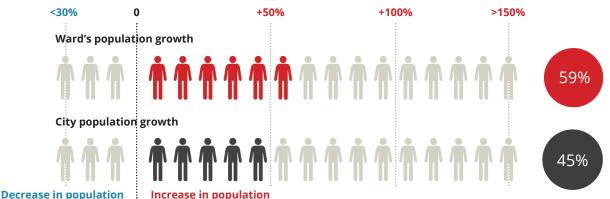
Assembly Constituency (AC):


<u>YEL</u>AHANKA

Zone:

**BYATARAYANAPURA** 







Rs.4,818 is allocated to every citizen in your ward



Have you got enough funds for your Ward, compared to what other Wards have got?

Your WQS is below average, your population growth is high and your per capita allocation is high

How will you:

- Improve your Ward Quality Score
- Deal with your Ward's population growth
- Meet urgent needs of citizens in your Ward





www.ichangemycity.com/budget



















= Total

Footpaths

Storm Water Drains

Garbage

Public

Amenities

Playgrounds, Parks & Lakes

Other Infrastructure & Services

Others

							<b>6</b> )	Percentage (%
100	0.0	58.7	10.8	0.0	0.0	0.0	0.0	30.5
	Budget 2014-15 (in Rs. Crores)							
16.7	0.0	9.8	1.8	0.0	0.0	0.0	0.0	5.1
Revised estimates 2013-14 (in Rs. Crores)								
10.4	0.0	4.4	1.6	0.0	0.0	0.0	0.0	4.4



### What is the status of work in your ward budget 2014-15?



# 4.4 Cr. (26.3%)

#### **Current Works**

What are the new works planned for 14-15?

### 1.6 Cr. (9.6%)

#### **Spillover Works**

How many projects from past years remain incomplete?

3.7 Cr. (22.2%)

#### **Pending Bills**

How much of your budget will go towards paying off bills from last year?


7.0 Cr. (41.9%)

#### **Unassigned Works**

Where's the status of work for these projects?



# What other funds are there in Budget 2014-15 to develop your Ward?



### Funds for your Zone (14 Wards)







### Funds not assigned to any Ward/AC/Zone (all 198 Wards)







<sup>\*</sup> The funds for your AC are those funds which do not have the ward specified but can be assigned to any or all wards in your AC. The same applies for funds in your zone and the city. Speak to your corporator requesting for allocation from these buckets.



www.ichangemycity.com/budget

Area:

 $7.1_{\rm km^2}$ 

\*Inner Ward / Outer Ward :

#### **OUTER WARD**

\*Inner Wards are mostly BMP Wards.
Outer Wards were newly added to BMP in 2009.

#002 CHOWDESHWARI WARD

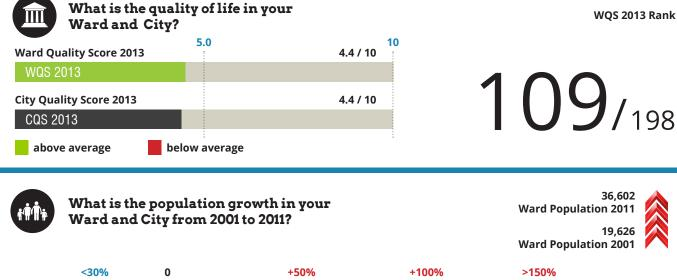
Smt. K V Yashoda

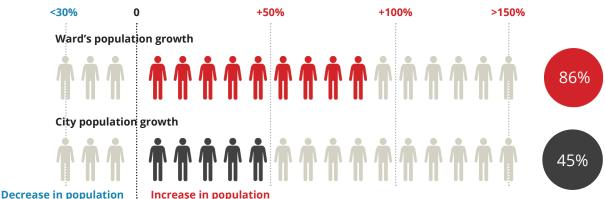
**Assembly Constituency (AC):** 

YELAHANKA

Zone:

**BYATARAYANAPURA** 







What is your Ward's share in Budget 2014-15?



9.8 Cr.

is your Ward's share in Budget 2014-15



9.8Cr

is the average share of a Ward in Budget 2014-15

Rs.2,699 is allocated to every citizen in your ward



Have you got enough funds for your Ward, compared to what other Wards have got?

Your WQS is average, your population growth is high and your per capita allocation is high

#### How will you:

- Improve your Ward Quality Score
- Deal with your Ward's population growth
- Meet urgent needs of citizens in your Ward





www.ichangemycity.com/budget



















= Total

100

9.8

Roads

Percentage (%)

0.0

0.0

0.0

Budget 2014-15 (in Rs. Crores)

Footpaths

0.0

0.0

Revised estimates 2013-14 (in Rs. Crores)

0.0

Storm
Water
Drains

0.0

0.0

0.0

Garbage

0.0

0.0

0.0

Public Amenities

0.0

0.0

0.0

Playgrounds, Parks & Lakes

0.0

0.0

0.0

Other Infrastructure & Services

100.0

9.8

4.4

Others

0.0

0.0

0.0

# What is the status of work in your ward budget 2014-15?



4.4 Cr. (44.9%)

#### **Current Works**

What are the new works planned for 14-15?

### 1.6 Cr. (16.3%)

#### **Spillover Works**

How many projects from past years remain incomplete?

### 3.7 Cr. (37.8%)

#### **Pending Bills**

How much of your budget will go towards paying off bills from last year?


### 0.1 Cr.<sub>(1.0%)</sub>

#### **Unassigned Works**

Where's the status of work for these projects?



## What other funds are there in Budget 2014-15 to develop your Ward?



#### Funds for your Zone (14 Wards)







### Funds not assigned to any Ward/AC/Zone (all 198 Wards)





242

<sup>\*</sup> The funds for your AC are those funds which do not have the ward specified but can be assigned to any or all wards in your AC. The same applies for funds in your zone and the city. Speak to your corporator requesting for allocation from these buckets.



www.ichangemycity.com/budget

Area:

 $10.2_{\rm km^2}$ 

\*Inner Ward / Outer Ward:

#### **OUTER WARD**

\*Inner Wards are mostly BMP Wards.
Outer Wards were newly added to BMP in 2009.

#003 ATTURU

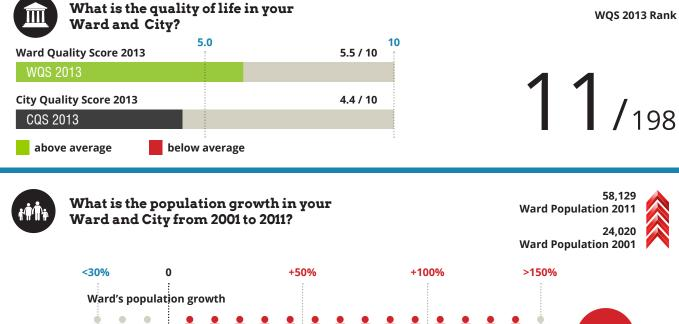
Smt. K N Geetha Shashikumar

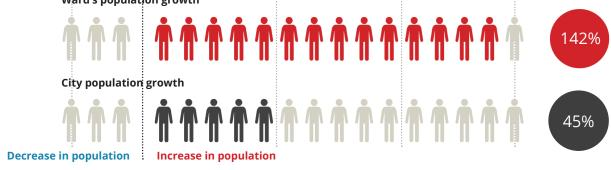
**Assembly Constituency (AC):** 

YELAHANKA

Zone:

**BYATARAYANAPURA** 







What is your Ward's share in Budget 2014-15?



11.4 Cr. is your Ward's share in

**Budget 2014-15** 

₹

9.8Cr

is the average share of a Ward in Budget 2014-15

Rs.1,970 is allocated to every citizen in your ward



Have you got enough funds for your Ward, compared to what other Wards have got?

Your WQS is above average, your population growth is high and your per capita allocation is low

#### How will you:

- Improve your Ward Quality Score
- Deal with your Ward's population growth
- Meet urgent needs of citizens in your Ward





www.ichangemycity.com/budget



















Total

Roads

Percentage (%)

8.8

Footpaths

0.0

Storm Water Drains

0.0

Garbage

Public Amenities

Playgrounds, Parks & Lakes

5.2

Other Infrastructure & Services

Others

0.0

Budget 2014-15	(in Rs. Crores)
1.0	0.0

0.0

0.0

0.0

0.0

0.0

0.6

9.8

86.0

0.0

11.4

100

Revised estimates 2013-14 (in Rs. Crores)

0.4

0.0

0.0

0.0

0.0

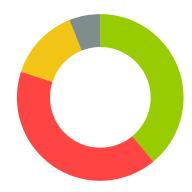
0.4

4.4

0.0



#### What is the status of work in your ward budget 2014-15?



4.4 Cr. (38.6%)

#### **Current Works**

What are the new works planned for 14-15?

1.6 Cr. (14.0%)

#### **Spillover Works**

How many projects from past years remain incomplete?

4.7 Cr. (41.2%)

#### **Pending Bills**

How much of your budget will go towards paying off bills from last year?


0.7 Cr. (6.2%)

#### **Unassigned Works**

Where's the status of work for these projects?



#### What other funds are there in Budget 2014-15 to develop your Ward?



#### Funds for your Zone (14 Wards)







#### Funds not assigned to any Ward/AC/Zone (all 198 Wards)







<sup>\*</sup> The funds for your AC are those funds which do not have the ward specified but can be assigned to any or all wards in your AC. The same applies for funds in your zone and the city. Speak to your corporator requesting for allocation from these buckets.



www.ichangemycity.com/budget

Area:

\*Inner Ward / Outer Ward :

#### OUTFR WARD

WQS 2013 Rank

\*Inner Wards are mostly BMP Wards. Outer Wards were newly added to BMP in 2009.



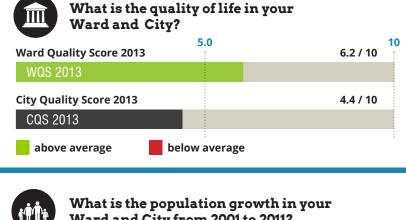
Sri. M Muniraju

Assembly Constituency (AC):

YELAHANKA

Zone:

**BYATARAYANAPURA** 



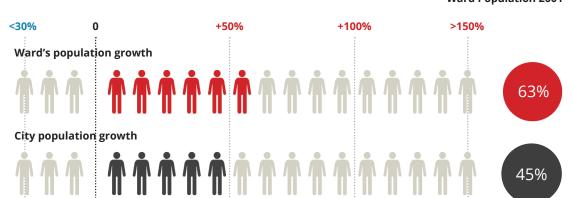
7/198

Ward and City from 2001 to 2011?

41,986 **Ward Population 2011** 

25,782

Ward Population 2001



What is your Ward's share in Budget 2014-15?



**Decrease in population** 

is your Ward's share in **Budget 2014-15** 



is the average share of a Ward in Budget 2014-15

Rs.3,067 is allocated to every citizen in your ward



Have you got enough funds for your Ward, compared to what other Wards have got?

Your WQS is above average, your population growth is high and your per capita allocation is high

How will you:

- Improve your Ward Quality Score
- Deal with your Ward's population growth
- Meet urgent needs of citizens in your Ward







www.ichangemycity.com/budget



















Total

Roads

Percentage (%)

23.4

Footpaths

0.0

Storm
Water
Drains

Garbage

Public

Amenities

0.0

Playgrounds,

Parks &

Lakes

0.0

Other Infrastructure & Services

Others

0.0

Budget 2014-15	(in Rs. Crores)
3.0	0.0

0.0

0.0

0.0

0.0

0.0

0.0

9.8

76.6

0.0

12.8

100

Revised estimates 2013-14 (in Rs. Crores)

0.0

0.0

0.0

0.0

0.0

0.0

4.4

0.0



#### What is the status of work in your ward budget 2014-15?



## 4.4 Cr. (34.4%)

#### **Current Works**

What are the new works planned for 14-15?

## 1.6 Cr. (12.5%)

#### **Spillover Works**

How many projects from past years remain incomplete?

### 3.7 Cr. (28.9%)

#### **Pending Bills**

How much of your budget will go towards paying off bills from last year?


### 3.1 Cr. (24.2%)

#### **Unassigned Works**

Where's the status of work for these projects?



#### What other funds are there in Budget 2014-15 to develop your Ward?



#### Funds for your Zone (14 Wards)







#### Funds not assigned to any Ward/AC/Zone (all 198 Wards)







<sup>\*</sup> The funds for your AC are those funds which do not have the ward specified but can be assigned to any or all wards in your AC. The same applies for funds in your zone and the city. Speak to your corporator requesting for allocation from these buckets.



www.ichangemycity.com/budget

Area:

24.0<sub>km</sub>

\*Inner Ward / Outer Ward :

#### **OUTER WARD**

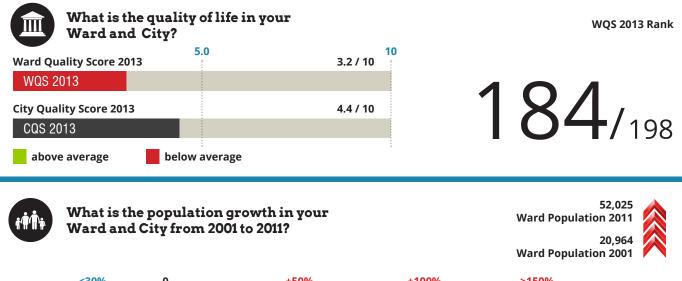
\*Inner Wards are mostly BMP Wards. Outer Wards were newly added to BMP in 2009.

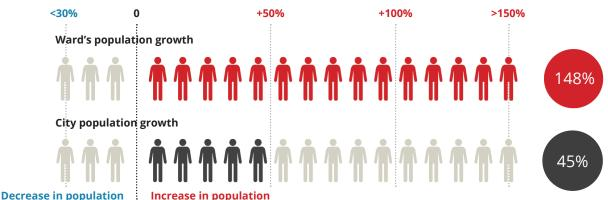
#005 JAKKURU Sri. K A Muneendra Kumar

Assembly Constituency (AC): BYATARAYANAPURA

Zone :

BYATARAYANAPURA







What is your Ward's share in Budget 2014-15?



11.8 Cr

is your Ward's share in Budget 2014-15



9.8Cr

is the average share of a Ward in Budget 2014-15

Rs.2,270 is allocated to every citizen in your ward



Have you got enough funds for your Ward, compared to what other Wards have got?

Your WQS is below average, your population growth is high and your per capita allocation is low

#### How will you:

- Improve your Ward Quality Score
- Deal with your Ward's population growth
- Meet urgent needs of citizens in your Ward





www.ichangemycity.com/budget



















Total

Roads

Percentage (%)

12.7

Footpaths

0.0

Storm Water Drains

0.0

Garbage

Public Amenities

Playgrounds, Parks & Lakes

Other Infrastructure & Services

Others

Budget 2014-15	(in Rs. Crores)
1 5	0.0

0.0

0.0

0.0

0.0

0.2

1.7

0.0

0.0

10.1

85.6

0.0

0.0

11.8

100

Revised estimates 2013-14 (in Rs. Crores)

0.2

0.0

0.0

0.2

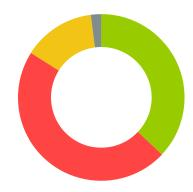
0.0

4.9

0.0



#### What is the status of work in your ward budget 2014-15?



4.4 Cr. (37.3%)

#### **Current Works**

What are the new works planned for 14-15?

1.6 Cr. (13.6%)

#### **Spillover Works**

How many projects from past years remain incomplete?

5.5 Cr. (46.6%)

How much of your budget will go towards paying off bills from last year?


0.3 Cr. (2.5%)

#### **Unassigned Works**

Where's the status of work for these projects?



#### What other funds are there in Budget 2014-15 to develop your Ward?



#### Funds for your Zone (14 Wards)







#### Funds not assigned to any Ward/AC/Zone (all 198 Wards)







<sup>\*</sup> The funds for your AC are those funds which do not have the ward specified but can be assigned to any or all wards in your AC. The same applies for funds in your zone and the city. Speak to your corporator requesting for allocation from these buckets.



www.ichangemycity.com/budget

Area:

1 () , () <sub>km²</sub>

\*Inner Ward / Outer Ward:

#### **OUTER WARD**

\*Inner Wards are mostly BMP Wards.
Outer Wards were newly added to BMP in 2009.

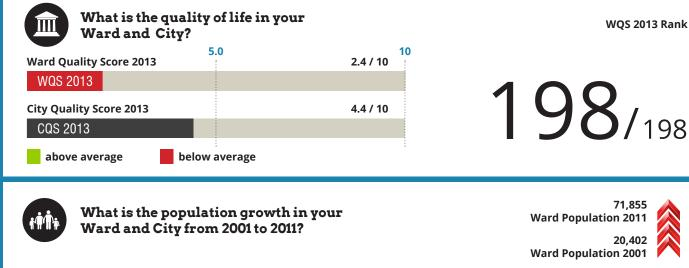
#006 THANISANDRA

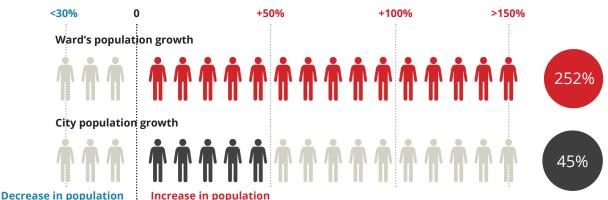
**Smt. Lalitha** 

Assembly Constituency (AC): BYATARAYANAPURA

Zone :

BYATARAYANAPURA







What is your Ward's share in Budget 2014-15?



10.3 cr.

is your Ward's share in Budget 2014-15



9 8 Cr

is the average share of a Ward in Budget 2014-15

Rs.1,440 is allocated to every citizen in your ward



Have you got enough funds for your Ward, compared to what other Wards have got?

Your WQS is below average, your population growth is high and your per capita allocation is low

How will you:

- Improve your Ward Quality Score
- Deal with your Ward's population growth
- Meet urgent needs of citizens in your Ward





www.ichangemycity.com/budget



















= Total

100

10.3

4.6

Roads

Percentage (%)

0.2

Footpaths

Storm Water Drains

0.0

Garbage

- \

Public Amenities

Playgrounds, Parks & Lakes

0.0

Other Infrastructure & Services

4.4

Others

4.9	0.0	0.0	0.0	0.0	0.0	95.1	0.0
Budget 2014-1	5 (in Rs. Cror	es)					
0.5	0.0	0.0	0.0	0.0	0.0	9.8	0.0

0.0

# 0

## What is the status of work in your ward budget 2014-15?

Revised estimates 2013-14 (in Rs. Crores)

0.0



4.4 Cr. (42.7%)

0.0

#### **Current Works**

What are the new works planned for 14-15?

1.6 Cr. (15.5%)

#### **Spillover Works**

How many projects from past years remain incomplete?

4.2 Cr. (40.8%)

0.0

#### Pending Bills

How much of your budget will go towards paying off bills from last year?


0.1 Cr.<sub>(1.0%)</sub>

#### **Unassigned Works**

Where's the status of work for these projects?



## What other funds are there in Budget 2014-15 to develop your Ward?



### Funds for your Zone (14 Wards)







### Funds not assigned to any Ward/AC/Zone (all 198 Wards)





242

<sup>\*</sup> The funds for your AC are those funds which do not have the ward specified but can be assigned to any or all wards in your AC. The same applies for funds in your zone and the city. Speak to your corporator requesting for allocation from these buckets.



www.ichangemycity.com/budget

Area:

\*Inner Ward / Outer Ward :

#### OUTFR WARD

WQS 2013 Rank

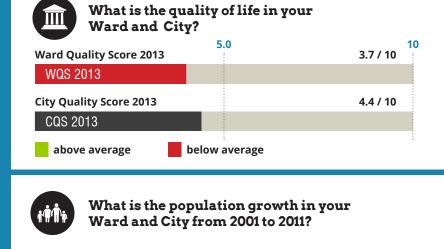
\*Inner Wards are mostly BMP Wards. Outer Wards were newly added to BMP in 2009.

#007 BYATARAYANAPURA

**Smt. Indira** 

Assembly Constituency (AC): BYATARAYANAPURA

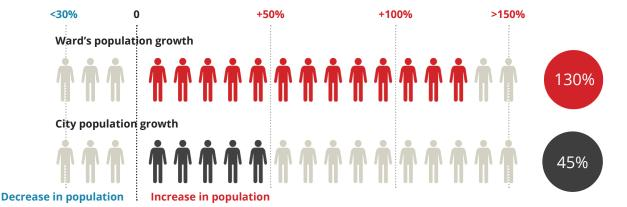
BYATARAYANAPURA



165/198

72 154 **Ward Population 2011** 31,400

Ward Population 2001





What is your Ward's share in Budget 2014-15?



is your Ward's share in **Budget 2014-15** 



is the average share of a Ward in Budget 2014-15

Rs.1,434 is allocated to every citizen in your ward



Have you got enough funds for your Ward, compared to what other Wards have got?

Your WQS is below average, your population growth is high and your per capita allocation is low

#### How will you:

- Improve your Ward Quality Score
- Deal with your Ward's population growth
- Meet urgent needs of citizens in your Ward





www.ichangemycity.com/budget



















= Total

100

10.3

4.6

Roads

Percentage (%)

0.2

Footpaths

Storm Water Drains

0.0

Garbage

- \

Public Amenities

Playgrounds, Parks & Lakes

0.0

Other Infrastructure & Services

4.4

Others

4.9	0.0	0.0	0.0	0.0	0.0	95.1	0.0
Budget 2014-1	5 (in Rs. Cror	es)					
0.5	0.0	0.0	0.0	0.0	0.0	9.8	0.0

0.0

# 0

## What is the status of work in your ward budget 2014-15?

Revised estimates 2013-14 (in Rs. Crores)

0.0



4.4 Cr. (42.7%)

0.0

#### **Current Works**

What are the new works planned for 14-15?

1.6 Cr. (15.5%)

#### **Spillover Works**

How many projects from past years remain incomplete?

4.2 Cr. (40.8%)

0.0

#### **Pending Bills**

How much of your budget will go towards paying off bills from last year?


0.1 Cr.<sub>(1.0%)</sub>

#### **Unassigned Works**

Where's the status of work for these projects?



#### What other funds are there in Budget 2014-15 to develop your Ward?



### Funds for your Zone (14 Wards)







### Funds not assigned to any Ward/AC/Zone (all 198 Wards)





242

<sup>\*</sup> The funds for your AC are those funds which do not have the ward specified but can be assigned to any or all wards in your AC. The same applies for funds in your zone and the city. Speak to your corporator requesting for allocation from these buckets.



www.ichangemycity.com/budget

Area:

\*Inner Ward / Outer Ward :

#### OUTER WARD

WQS 2013 Rank

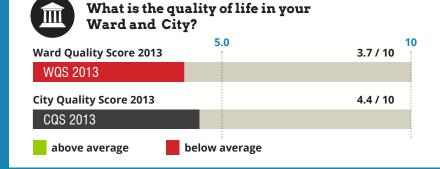
\*Inner Wards are mostly BMP Wards. Outer Wards were newly added to BMP in 2009.

#008 KODIGEHALLI

Sri. Ashwath Narayan Gowda

Assembly Constituency (AC): BYATARAYANAPURA

BYATARAYANAPURA



160/198



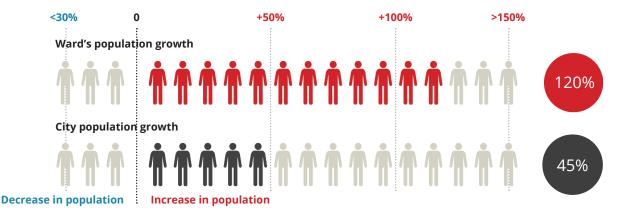
What is the population growth in your Ward and City from 2001 to 2011?

47,546 **Ward Population 2011** 

21,635

**Ward Population 2001** 







What is your Ward's share in Budget 2014-15?



is your Ward's share in **Budget 2014-15** 



is the average share of a Ward in Budget 2014-15

Rs.2,764 is allocated to every citizen in your ward



Have you got enough funds for your Ward, compared to what other Wards have got?

Your WQS is below average, your population growth is high and your per capita allocation is high

#### How will you:

- Improve your Ward Quality Score
- Deal with your Ward's population growth
- Meet urgent needs of citizens in your Ward





www.ichangemycity.com/budget



















Total

Percentage (%)

22.9

Footpaths

0.0

Storm Water Drains

0.0

Garbage

0.0

Public Amenities

0.0

Playgrounds, Parks & Lakes

Other Infrastructure & Services

Others

0.0

3.0	0.0	

Budget 2014-15 (in Rs. Crores)

0.0

77.1

100

Revised estimates 2013-14 (in Rs. Crores)

0.0



#### What is the status of work in your ward budget 2014-15?



### 4.4 Cr. (33.6%)

#### **Current Works**

What are the new works planned for 14-15?

## 1.6 Cr. (12.2%)

#### **Spillover Works**

How many projects from past years remain incomplete?

### 4.0 Cr. (30.5%)

#### **Pending Bills**

How much of your budget will go towards paying off bills from last year?


### 3.1 Cr.<sub>(23.7%)</sub>

#### **Unassigned Works**

Where's the status of work for these projects?



#### What other funds are there in Budget 2014-15 to develop your Ward?



#### Funds for your Zone (14 Wards)







#### Funds not assigned to any Ward/AC/Zone (all 198 Wards)







<sup>\*</sup> The funds for your AC are those funds which do not have the ward specified but can be assigned to any or all wards in your AC. The same applies for funds in your zone and the city. Speak to your corporator requesting for allocation from these buckets.

What is the quality of life in your



www.ichangemycity.com/budget

Area:

\*Inner Ward / Outer Ward :

#### OUTFR WARD

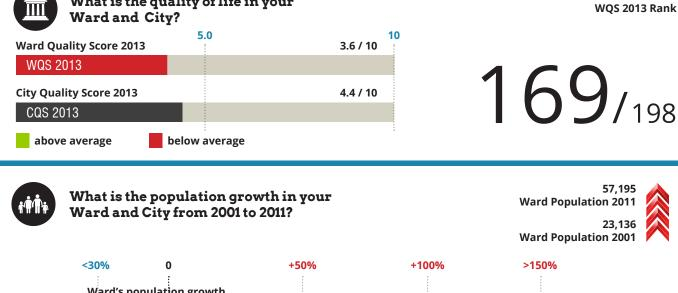
\*Inner Wards are mostly BMP Wards. Outer Wards were newly added to BMP in 2009.

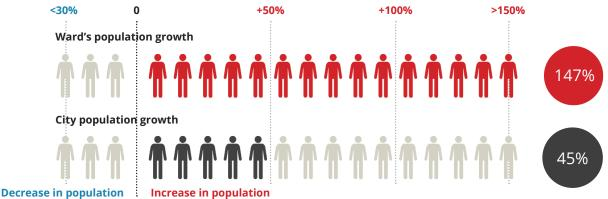
#009 VIDYARANYAPURA

Smt. K Nandini

Assembly Constituency (AC): BYATARAYANAPURA

BYATARAYANAPURA







What is your Ward's share in Budget 2014-15?



is your Ward's share in

**Budget 2014-15** 

is the average share of a Ward in Budget 2014-15

Rs.2,347 is allocated to every citizen in your ward



Have you got enough funds for your Ward, compared to what other Wards have got?

Your WQS is below average, your population growth is high and your per capita allocation is high

How will you:

- Improve your Ward Quality Score
- Deal with your Ward's population growth
- Meet urgent needs of citizens in your Ward





www.ichangemycity.com/budget



















Total

Percentage (%)

9.7

1.3

Footpaths

0.0

Storm Water Drains

0.0

Garbage

Public Amenities

Playgrounds, Parks & Lakes

Other Infrastructure & Services

75.4

Others

0.0

		C

0.0

0.0

0.0

0.0

2.0

14.9

0.0

0.0

10.1

0.0

13.4

100

Revised estimates 2013-14 (in Rs. Crores)

0.0

Budget 2014-15 (in Rs. Crores)

0.0

0.0

0.0

0.0

0.0

4.9

0.0



#### What is the status of work in your ward budget 2014-15?



4.4 Cr. (32.8%)

#### **Current Works**

What are the new works planned for 14-15?

1.6 Cr. (11.9%)

#### **Spillover Works**

How many projects from past years remain incomplete?

5.3 Cr. (39.6%)

How much of your budget will go towards paying off bills from last year?


2.1 Cr. (15.7%)

#### **Unassigned Works**

Where's the status of work for these projects?



#### What other funds are there in Budget 2014-15 to develop your Ward?



#### Funds for your Zone (14 Wards)







#### Funds not assigned to any Ward/AC/Zone (all 198 Wards)







<sup>\*</sup> The funds for your AC are those funds which do not have the ward specified but can be assigned to any or all wards in your AC. The same applies for funds in your zone and the city. Speak to your corporator requesting for allocation from these buckets.



www.ichangemycity.com/budget

Area:

 $4.7_{\mathrm{km}^2}$ 

\*Inner Ward / Outer Ward :

#### **OUTER WARD**

WQS 2013 Rank

36,396

\*Inner Wards are mostly BMP Wards.
Outer Wards were newly added to BMP in 2009.

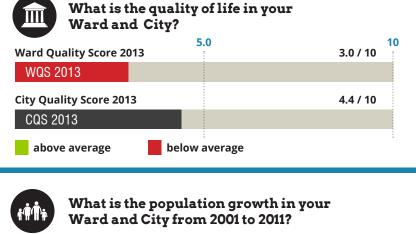
#010 DODDA BOMMASANDRA

Sri. M E Pillappa

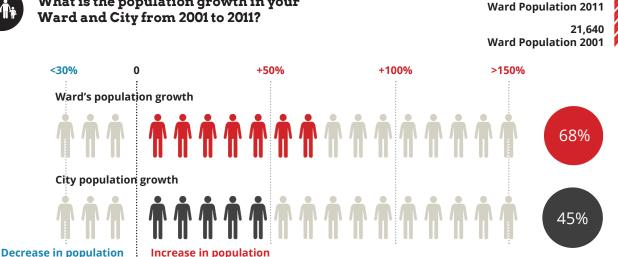
Assembly Constituency (AC):
BYATARAYANAPURA

Zone ·

BYATARAYANAPURA



189/198





What is your Ward's share in Budget 2014-15?



19.7 cr.

is your Ward's share in Budget 2014-15



9.8Cr

is the average share of a Ward in Budget 2014-15

Rs.5,424 is allocated to every citizen in your ward



Have you got enough funds for your Ward, compared to what other Wards have got?

Your WQS is below average, your population growth is high and your per capita allocation is high

#### How will you:

- Improve your Ward Quality Score
- Deal with your Ward's population growth
- Meet urgent needs of citizens in your Ward





www.ichangemycity.com/budget





















Roads

Percentage (%)

45.7

Footpaths

0.0

Storm Water Drains

0.0

Garbage

0.0

Public Amenities Playgrounds, Parks & Lakes

Other Infrastructure & Services Others

0.0

Budget 2014-15 (in Rs. Crores)						
9.0	0.0	(				

...

0.0

0.0

0.0

0.0

0.1

0.5

10.6

53.8

0.0

19.7

100

Revised estimates 2013-14 (in Rs. Crores)

0.0 0.0

)

0.0

0.0

0.0

0.0

4.9

0.0

4



### What is the status of work in your ward budget 2014-15?



4.4 Cr. (22.3%)

#### **Current Works**

What are the new works planned for 14-15?

1.6 Cr. (8.1%)

#### Spillover Works

How many projects from past years remain incomplete?

4.0 Cr. (20.3%)

#### **Pending Bills**

How much of your budget will go towards paying off bills from last year?


9.7 Cr. (49.3%)

#### **Unassigned Works**

Where's the status of work for these projects?



#### What other funds are there in Budget 2014-15 to develop your Ward?



#### Funds for your Zone (14 Wards)







### Funds not assigned to any Ward/AC/Zone (all 198 Wards)







<sup>\*</sup> The funds for your AC are those funds which do not have the ward specified but can be assigned to any or all wards in your AC. The same applies for funds in your zone and the city. Speak to your corporator requesting for allocation from these buckets.



www.ichangemycity.com/budget

Area:

\*Inner Ward / Outer Ward :

#### OUTFR WARD

WQS 2013 Rank

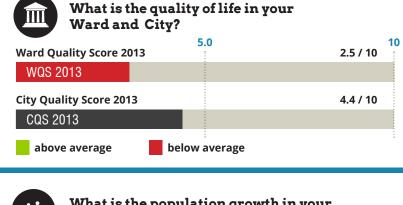
\*Inner Wards are mostly BMP Wards. Outer Wards were newly added to BMP in 2009.

#011 KUVEMPU NAGAR

Smt. K R Yashodamma

Assembly Constituency (AC): BYATARAYANAPURA

**BYATARAYANAPURA** 



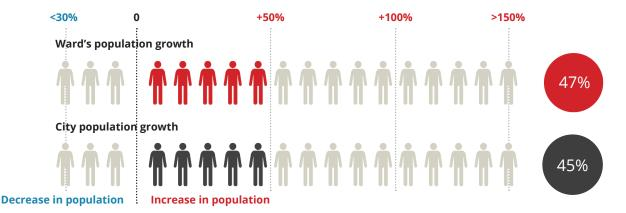
197/198



What is the population growth in your Ward and City from 2001 to 2011?

37,128 **Ward Population 2011** 

25,295 **Ward Population 2001** 





What is your Ward's share in Budget 2014-15?



is your Ward's share in **Budget 2014-15** 



is the average share of a Ward in Budget 2014-15

Rs.2,661 is allocated to every citizen in your ward



Have you got enough funds for your Ward, compared to what other Wards have got?

Your WQS is below average, your population growth is high and your per capita allocation is high

#### How will you:

- Improve your Ward Quality Score
- Deal with your Ward's population growth
- Meet urgent needs of citizens in your Ward





www.ichangemycity.com/budget



















Total

Footpaths

Storm

Garbage

Public

Playgrounds, Parks &

Other

Others

noud	rootpatiio	Water Drains	Garbage	Amenities	Parks & Lakes	Infrastructure & Services	Cinero	
Percentage (%)								
0.0	0.0	0.0	0.0	0.0	0.0	100.0	0.0	100
Budget 2014-15	(in Rs. Crore	s)						
0.0	0.0	0.0	0.0	0.0	0.0	9.8	0.0	9.8
Revised estimat	es 2013-14 (i	in Rs. Crores	)					
0.0	0.0	0.0	0.0	0.0	0.0	4.4	0.0	4.4



#### What is the status of work in your ward budget 2014-15?



## 4.4 Cr. (44.9%)

#### **Current Works**

What are the new works planned for 14-15?

### 1.6 Cr. (16.3%)

#### **Spillover Works**

How many projects from past years remain incomplete?

### 3.7 Cr. (37.8%)

#### **Pending Bills**

How much of your budget will go towards paying off bills from last year?

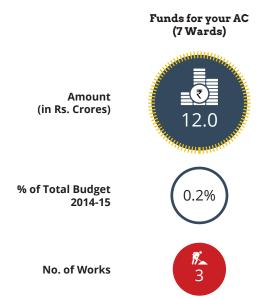
### 0.1 Cr.<sub>(1.0%)</sub>

#### **Unassigned Works**

Where's the status of work for these projects?



#### What other funds are there in Budget 2014-15 to develop your Ward?



#### Funds for your Zone (14 Wards)







#### Funds not assigned to any Ward/AC/Zone (all 198 Wards)





<sup>\*</sup> The funds for your AC are those funds which do not have the ward specified but can be assigned to any or all wards in your AC. The same applies for funds in your zone and the city. Speak to your corporator requesting for allocation from these buckets.



www.ichangemycity.com/budget

Area:

\*Inner Ward / Outer Ward :

#### OUTFR WARD

WQS 2013 Rank

\*Inner Wards are mostly BMP Wards. Outer Wards were newly added to BMP in 2009.

#012 SHETTIHALLI

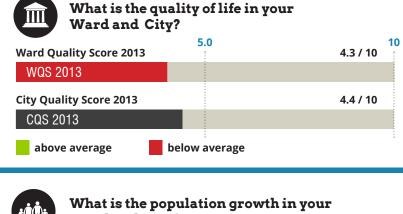
**Smt. Sharadamma** 

Assembly Constituency (AC):

DASARAHALLI

Zone:

**DASARAHALLI** 



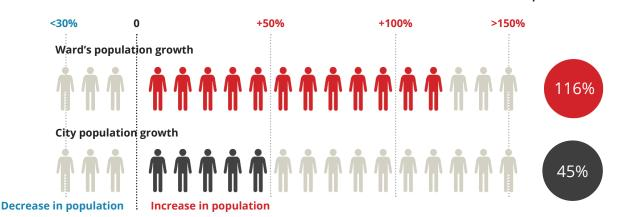
113/198



Ward and City from 2001 to 2011?

61,071 **Ward Population 2011** 

28,309 Ward Population 2001





What is your Ward's share in Budget 2014-15?



is your Ward's share in **Budget 2014-15** 



is the average share of a Ward in Budget 2014-15

Rs.1,709 is allocated to every citizen in your ward



Have you got enough funds for your Ward, compared to what other Wards have got?

Your WQS is average, your population growth is high and your per capita allocation is low

#### How will you:

- Improve your Ward Quality Score
- Deal with your Ward's population growth
- Meet urgent needs of citizens in your Ward





www.ichangemycity.com/budget











Amenities









= Total

Roads

Footpaths

Storm Water Drains Garbage

Public

Playor

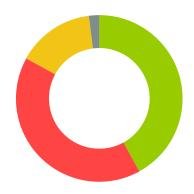
Playgrounds, Parks & In Lakes

Other Infrastructure & Services Others

P	ercentage (%)								
	5.8	0.0	0.0	0.0	0.0	0.0	94.2	0.0	100
В	Budget 2014-15	(in Rs. Crore	es)						
	0.6	0.0	0.0	0.0	0.0	0.0	9.8	0.0	10.4
R	evised estimat	tes 2013-14 (	in Rs. Crore	s)					
	0.0	0.0	0.0	0.0	0.0	0.0	4.4	0.0	4.4



# What is the status of work in your ward budget 2014-15?



4.4 Cr. (42.3%)

#### **Current Works**

What are the new works planned for 14-15?

1.6 Cr. (15.4%)

#### **Spillover Works**

How many projects from past years remain incomplete?

4.3 Cr. (41.3%)

#### Pending Bills

How much of your budget will go towards paying off bills from last year?


0.1 Cr.<sub>(1.0%)</sub>

#### **Unassigned Works**

Where's the status of work for these projects?



## What other funds are there in Budget 2014-15 to develop your Ward?



### Funds for your Zone (10 Wards)







### Funds not assigned to any Ward/AC/Zone (all 198 Wards)







<sup>\*</sup> The funds for your AC are those funds which do not have the ward specified but can be assigned to any or all wards in your AC. The same applies for funds in your zone and the city. Speak to your corporator requesting for allocation from these buckets.



www.ichangemycity.com/budget

Area:

\*Inner Ward / Outer Ward :

#### OUTFR WARD

WQS 2013 Rank

\*Inner Wards are mostly BMP Wards. Outer Wards were newly added to BMP in 2009.

#013 MALLASANDRA

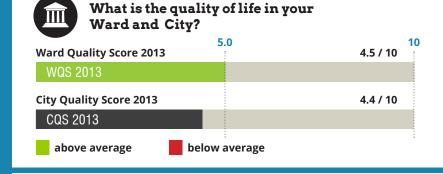
Smt. R P Shashi

Assembly Constituency (AC):

DASARAHALLI

Zone:

**DASARAHALLI** 



97/198



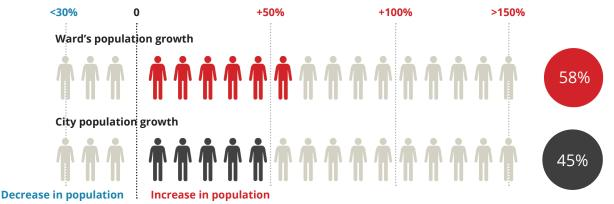
What is the population growth in your Ward and City from 2001 to 2011?

41.482 **Ward Population 2011** 

26,253

**Ward Population 2001** 







What is your Ward's share in Budget 2014-15?



is your Ward's share in **Budget 2014-15** 



is the average share of a Ward in Budget 2014-15

Rs.3,239 is allocated to every citizen in your ward



Have you got enough funds for your Ward, compared to what other Wards have got?

Your WQS is average, your population growth is high and your per capita allocation is high

#### How will you:

- Improve your Ward Quality Score
- Deal with your Ward's population growth
- Meet urgent needs of citizens in your Ward





www.ichangemycity.com/budget



















= Total

Roads

Footpaths

Storm Water Drains Garbage

Public Amenities

Playgrounds, Parks &

Other Infrastructure & Services Others

			Drains			Lakes	& Services				
Percentage (%)											
	4.5	0.0	0.0	0.0	0.0	22.4	73.1	0.0	100		
Budget 2014-15 (in Rs. Crores)											
	0.6	0.0	0.0	0.0	0.0	3.0	9.8	0.0	13.4		
Re	evised estima	tes 2013-14 (	in Rs. Crores	5)							
	0.0	0.0	0.0	0.0	0.0	0.0	4.4	0.0	4.4		



## What is the status of work in your ward budget 2014-15?



4.4 Cr. (32.8%)

#### **Current Works**

What are the new works planned for 14-15?

1.6 Cr. (12.0%)

#### **Spillover Works**

How many projects from past years remain incomplete?

4.3 Cr. (32.1%)

#### **Pending Bills**

How much of your budget will go towards paying off bills from last year?


3.1 Cr. (23.1%)

#### **Unassigned Works**

Where's the status of work for these projects?



#### What other funds are there in Budget 2014-15 to develop your Ward?



### Funds for your Zone (10 Wards)







### Funds not assigned to any Ward/AC/Zone (all 198 Wards)





242

<sup>\*</sup> The funds for your AC are those funds which do not have the ward specified but can be assigned to any or all wards in your AC. The same applies for funds in your zone and the city. Speak to your corporator requesting for allocation from these buckets.



www.ichangemycity.com/budget

Area:

\*Inner Ward / Outer Ward :

#### OUTFR WARD

WQS 2013 Rank

\*Inner Wards are mostly BMP Wards. Outer Wards were newly added to BMP in 2009.

#014 BAGALAKUNTE

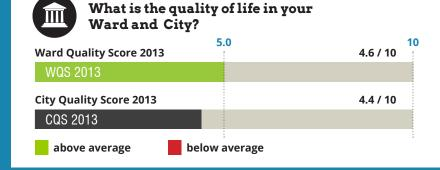
Sri. B R Chandrashekar

**Assembly Constituency (AC):** 

DASARAHALLI

Zone:

**DASARAHALLI** 





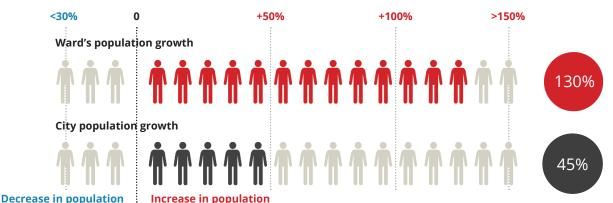
What is the population growth in your Ward and City from 2001 to 2011?

65,113 **Ward Population 2011** 

28,306

Ward Population 2001







What is your Ward's share in Budget 2014-15?



is your Ward's share in **Budget 2014-15** 



is the average share of a Ward in Budget 2014-15

Rs.1,910 is allocated to every citizen in your ward



Have you got enough funds for your Ward, compared to what other Wards have got?

Your WQS is above average, your population growth is high and your per capita allocation is low

#### How will you:

- Improve your Ward Quality Score
- Deal with your Ward's population growth
- Meet urgent needs of citizens in your Ward





www.ichangemycity.com/budget



















= Total

Percentage (%)

Footpaths

Storm
Water
Drains

Garbage

Public Amenities

Playgrounds, Parks & Lakes

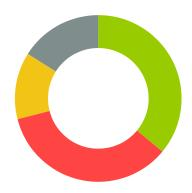
Other Infrastructure & Services

Others

							-,	
100	0.0	79.0	16.1	0.0	0.0	0.0	0.0	4.9
						ores)	5 (in Rs. Cro	Budget 2014-1
12.4	0.0	9.8	2.0	0.0	0.0	0.0	0.0	0.6
					es)	4 (in Rs. Cror	ates 2013-1	Revised estim
4.4	0.0	4.4	0.0	0.0	0.0	0.0	0.0	0.0



## What is the status of work in your ward budget 2014-15?



## 4.4 Cr. (35.5%)

#### **Current Works**

What are the new works planned for 14-15?

### 1.6 Cr. (12.9%)

#### **Spillover Works**

How many projects from past years remain incomplete?

## 4.3 Cr. (34.7%)

#### **Pending Bills**

How much of your budget will go towards paying off bills from last year?


### 2.1 Cr. (16.9%)

#### **Unassigned Works**

Where's the status of work for these projects?



## What other funds are there in Budget 2014-15 to develop your Ward?



### Funds for your Zone (10 Wards)







### Funds not assigned to any Ward/AC/Zone (all 198 Wards)







<sup>\*</sup> The funds for your AC are those funds which do not have the ward specified but can be assigned to any or all wards in your AC. The same applies for funds in your zone and the city. Speak to your corporator requesting for allocation from these buckets.



www.ichangemycity.com/budget

Area:

0.9<sub>km<sup>2</sup></sub>

\*Inner Ward / Outer Ward:

#### **OUTER WARD**

WQS 2013 Rank

\*Inner Wards are mostly BMP Wards.
Outer Wards were newly added to BMP in 2009.

#015 T DASARAHALLI

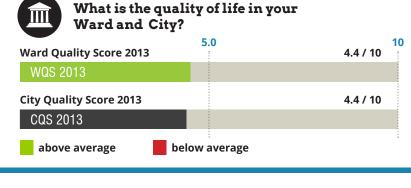
**Smt. Puttamma** 

Assembly Constituency (AC):

DASARAHALLI

Zone:

**DASARAHALLI** 



103/198

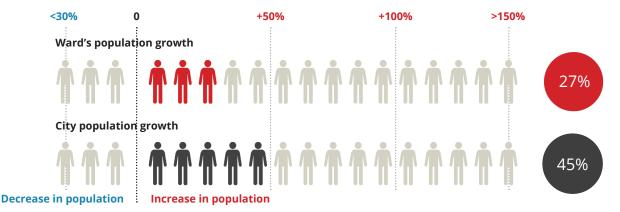


What is the population growth in your Ward and City from 2001 to 2011?

33,042 Ward Population 2011

26,050 Ward Population 2001







What is your Ward's share in Budget 2014-15?



9.8 Cr.

is your Ward's share in Budget 2014-15



9 8 Cr

is the average share of a Ward in Budget 2014-15

Rs.2,990 is allocated to every citizen in your ward



Have you got enough funds for your Ward, compared to what other Wards have got?

Your WQS is average, your population growth is low and your per capita allocation is high

#### How will you:

- Improve your Ward Quality Score
- Deal with your Ward's population growth
- Meet urgent needs of citizens in your Ward





www.ichangemycity.com/budget



















= Total

Roads

Percentage (%)

Footpaths

Storm Water Drains Garbage

Public

Amenities

Playgrounds, Parks & Lakes

Other Infrastructure & Services Others

1 611	cerreage (70)								
	0.0	0.0	0.0	0.0	0.0	0.0	100.0	0.0	100
Bud	lget 2014-15	(in Rs. Crore	es)						
	0.0	0.0	0.0	0.0	0.0	0.0	9.8	0.0	9.8
Rev	ised estima	tes 2013-14 (	in Rs. Crore	s)					
	0.0	0.0	0.0	0.0	0.0	0.0	4.4	0.0	4.4



## What is the status of work in your ward budget 2014-15?



4.4 Cr. (44.9%)

#### **Current Works**

What are the new works planned for 14-15?

1.6 Cr. (16.3%)

#### Spillover Works

How many projects from past years remain incomplete?

3.7 Cr. (37.8%)

#### **Pending Bills**

How much of your budget will go towards paying off bills from last year?


0.1 Cr.<sub>(1.0%)</sub>

#### **Unassigned Works**

Where's the status of work for these projects?



## What other funds are there in Budget 2014-15 to develop your Ward?



### Funds for your Zone (10 Wards)







### Funds not assigned to any Ward/AC/Zone (all 198 Wards)





242

<sup>\*</sup> The funds for your AC are those funds which do not have the ward specified but can be assigned to any or all wards in your AC. The same applies for funds in your zone and the city. Speak to your corporator requesting for allocation from these buckets.



www.ichangemycity.com/budget

Area:

5.2 km<sup>2</sup>

\*Inner Ward / Outer Ward :

#### INNER WARD

\*Inner Wards are mostly BMP Wards. Outer Wards were newly added to BMP in 2009.

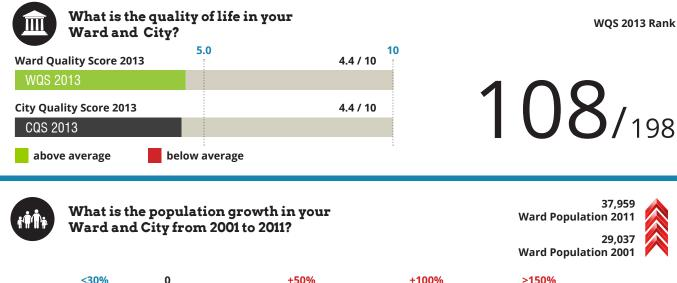
#016 JALAHALLI

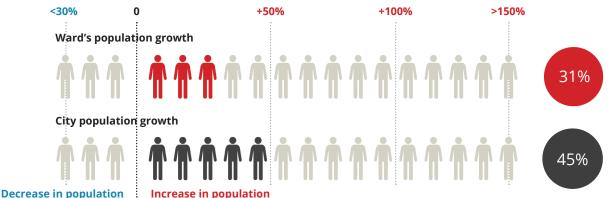
Sri. R Narayana Swamy

Assembly Constituency (AC):
RAJARAJESHWARI NAGAR

Zone :

**WEST BANGALORE** 







What is your Ward's share in Budget 2014-15?



6.8 Cr.

is your Ward's share in Budget 2014-15



9.8Cr

is the average share of a Ward in Budget 2014-15

Rs.1,800 is allocated to every citizen in your ward



Have you got enough funds for your Ward, compared to what other Wards have got?

Your WQS is average, your population growth is low and your per capita allocation is low

#### How will you:

- Improve your Ward Quality Score
- Deal with your Ward's population growth
- Meet urgent needs of citizens in your Ward





www.ichangemycity.com/budget



















= Total

Footpaths

Storm Water

Garbage

Public Amenitie

Playgrounds, Parks &

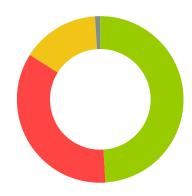
Other Infrastructure & Services

Others

			VVater Drains		Amenities	Lakes	& Services		
Per	centage (%)								
	0.0	0.0	0.0	0.0	0.0	0.0	100.0	0.0	100
Budget 2014-15 (in Rs. Crores)									
	0.0	0.0	0.0	0.0	0.0	0.0	6.8	0.0	6.8
Revised estimates 2013-14 (in Rs. Crores)									
	0.1	0.0	0.0	0.0	0.0	0.0	2.9	0.0	3.0



## What is the status of work in your ward budget 2014-15?



## 3.3 Cr. (48.5%)

#### **Current Works**

What are the new works planned for 14-15?

### 1.0 Cr. (14.7%)

#### **Spillover Works**

How many projects from past years remain incomplete?

### 2.4 Cr. (35.3%)

#### **Pending Bills**

How much of your budget will go towards paying off bills from last year?


### 0.1 Cr.<sub>(1.5%)</sub>

#### **Unassigned Works**

Where's the status of work for these projects?



# What other funds are there in Budget 2014-15 to develop your Ward?



#### Funds for your Zone (48 Wards)







### Funds not assigned to any Ward/AC/Zone (all 198 Wards)







<sup>\*</sup> The funds for your AC are those funds which do not have the ward specified but can be assigned to any or all wards in your AC. The same applies for funds in your zone and the city. Speak to your corporator requesting for allocation from these buckets.



www.ichangemycity.com/budget

Area:

\*Inner Ward / Outer Ward :

#### INNER WARD

WQS 2013 Rank

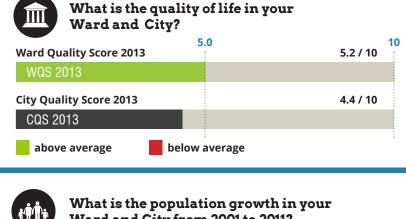
\*Inner Wards are mostly BMP Wards. Outer Wards were newly added to BMP in 2009.

#017 J P PARK

Sri. B R Nanjundappa

**Assembly Constituency (AC):** RAJARAJESHWARI NAGAR

**WEST BANGALORE** 





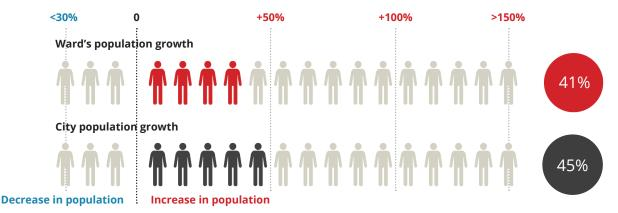
Ward and City from 2001 to 2011?

49 610 **Ward Population 2011** 

35,174

Ward Population 2001







What is your Ward's share in Budget 2014-15?



is your Ward's share in **Budget 2014-15** 



is the average share of a Ward in Budget 2014-15

Rs.2,194 is allocated to every citizen in your ward



Have you got enough funds for your Ward, compared to what other Wards have got?

Your WQS is above average, your population growth is low and your per capita allocation is low

#### How will you:

- Improve your Ward Quality Score
- Deal with your Ward's population growth
- Meet urgent needs of citizens in your Ward





www.ichangemycity.com/budget



















= Total

100

10.8

Percentage (%)

0.0

0.0

0.0

Budget 2014-15 (in Rs. Crores)

Footpaths

0.0

0.0

Revised estimates 2013-14 (in Rs. Crores)

0.0

Storm Water Drains

0.0

0.0

0.0

Garbage

0.0

0.0

0.0

Public Amenities

0.0

0.0

0.0

Playgrounds, Parks & Lakes

31.5

3.4

0.8

Other Infrastructure & Services

68.5

7.4

3.9

Others

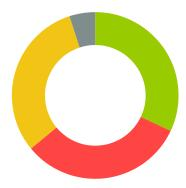
0.0

0.0

0.0

_	_	_	

## What is the status of work in your ward budget 2014-15?



3.5 Cr. (32.4%)

#### Current Works

What are the new works planned for 14-15?

# 3.3 Cr. (30.6%)

#### **Spillover Works**

How many projects from past years remain incomplete?

### 3.4 Cr. (31.5%)

#### Pending Bills

How much of your budget will go towards paying off bills from last year?

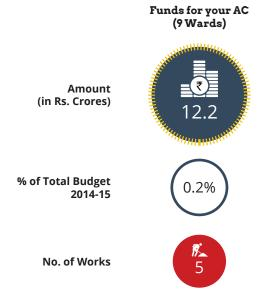
### 0.6 Cr. (5.5%)

#### **Unassigned Works**

Where's the status of work for these projects?



#### What other funds are there in Budget 2014-15 to develop your Ward?



#### Funds for your Zone (48 Wards)







### Funds not assigned to any Ward/AC/Zone (all 198 Wards)







<sup>\*</sup> The funds for your AC are those funds which do not have the ward specified but can be assigned to any or all wards in your AC. The same applies for funds in your zone and the city. Speak to your corporator requesting for allocation from these buckets.



www.ichangemycity.com/budget

Area:

) () <sub>km²</sub>

\*Inner Ward / Outer Ward :

#### INNER WARD

WQS 2013 Rank

\*Inner Wards are mostly BMP Wards.
Outer Wards were newly added to BMP in 2009.

#018 RADHAKRISHNA TEMPLE WARD

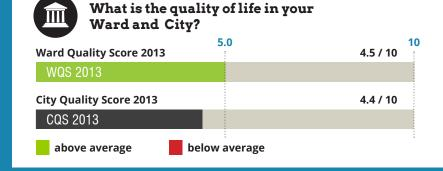
Sri. D Venkatesha

Assembly Constituency (AC):

HEBBAL

Zone:

**WEST BANGALORE** 



92/198

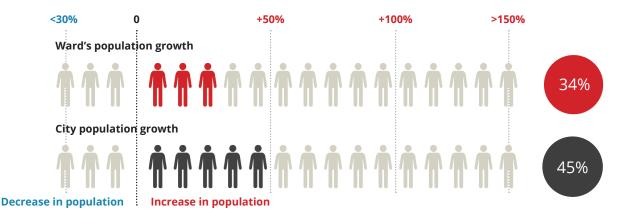


What is the population growth in your Ward and City from 2001 to 2011?

35,122 Ward Population 2011

26,211 Ward Population 2001







What is your Ward's share in Budget 2014-15?



6.8 Cr.

is your Ward's share in Budget 2014-15



9 8 Cr

is the average share of a Ward in Budget 2014-15

Rs.1,946 is allocated to every citizen in your ward



Have you got enough funds for your Ward, compared to what other Wards have got?

Your WQS is average, your population growth is low and your per capita allocation is low

#### How will you:

- Improve your Ward Quality Score
- Deal with your Ward's population growth
- Meet urgent needs of citizens in your Ward





www.ichangemycity.com/budget





















Roads

Footpaths

Storm Water Garbage

Public

Playgrounds, Parks &

Other Infrastructure & Services Others

			Drains		Amemnes	Lakes	& Services		
	Percentage (%)								
	0.0	0.0	0.0	0.0	0.0	0.0	100.0	0.0	100
Budget 2014-15 (in Rs. Crores)									
	0.0	0.0	0.0	0.0	0.0	0.0	6.8	0.0	6.8
Revised estimates 2013-14 (in Rs. Crores)									
	0.0	0.0	0.0	0.0	0.0	0.0	2.9	0.0	2.9



## What is the status of work in your ward budget 2014-15?



3.3 Cr. (48.5%)

#### **Current Works**

What are the new works planned for 14-15?

1.0 Cr. (14.7%)

#### **Spillover Works**

How many projects from past years remain incomplete?

2.4 Cr. (35.3%)

#### **Pending Bills**

How much of your budget will go towards paying off bills from last year?

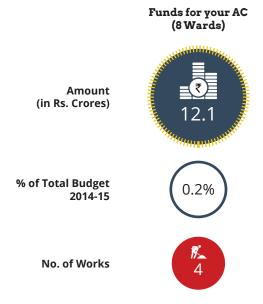
0.1 Cr.<sub>(1.5%)</sub>

#### **Unassigned Works**

Where's the status of work for these projects?



## What other funds are there in Budget 2014-15 to develop your Ward?



#### Funds for your Zone (48 Wards)







### Funds not assigned to any Ward/AC/Zone (all 198 Wards)





242

<sup>\*</sup> The funds for your AC are those funds which do not have the ward specified but can be assigned to any or all wards in your AC. The same applies for funds in your zone and the city. Speak to your corporator requesting for allocation from these buckets.



www.ichangemycity.com/budget

Area:

 $1.5_{\mathrm{km}^2}$ 

\*Inner Ward / Outer Ward :

### INNER WARD

\*Inner Wards are mostly BMP Wards. Outer Wards were newly added to BMP in 2009.

#019 SANJAYA NAGAR

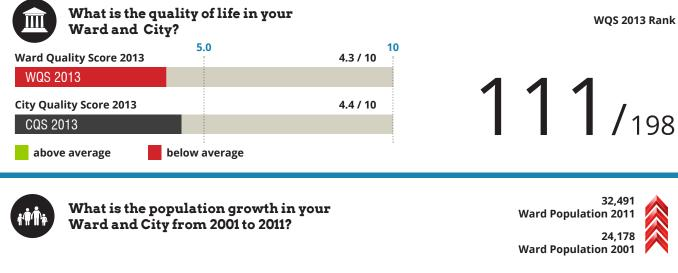
Sri. N M Krishnamurthy

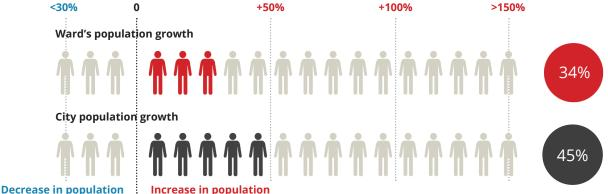
**Assembly Constituency (AC):** 

**HEBBAL** 

Zone:

**WEST BANGALORE** 







What is your Ward's share in Budget 2014-15?



6.9 Cr.

is your Ward's share in Budget 2014-15



9 8 Cr

is the average share of a Ward in Budget 2014-15

Rs.2,117 is allocated to every citizen in your ward



Have you got enough funds for your Ward, compared to what other Wards have got?

Your WQS is average, your population growth is low and your per capita allocation is low

### How will you:

- Improve your Ward Quality Score
- Deal with your Ward's population growth
- Meet urgent needs of citizens in your Ward





www.ichangemycity.com/budget























Footpaths

Storm Water Drains

Garbage

Public Amenities

Playgrounds, Parks &

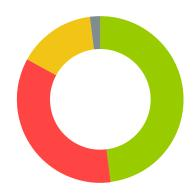
Other Infrastructure & Services

Others

		Drains			Lakes	& Services		
Percentage (%)								
1.4	0.0	0.0	0.0	0.0	0.0	98.6	0.0	100
Budget 2014-15 (i	n Rs. Crore	s)						
0.1	0.0	0.0	0.0	0.0	0.0	6.8	0.0	6.9
Revised estimate	s 2013-14 (i	n Rs. Crores	)					
0.0	0.0	0.0	0.0	0.0	0.0	2.9	0.0	2.9



## What is the status of work in your ward budget 2014-15?



3.3 Cr. (47.8%)

### **Current Works**

What are the new works planned for 14-15?

## 1.0 Cr. (14.5%)

### **Spillover Works**

How many projects from past years remain incomplete?

## 2.4 Cr. (34.8%)

### **Pending Bills**

How much of your budget will go towards paying off bills from last year?

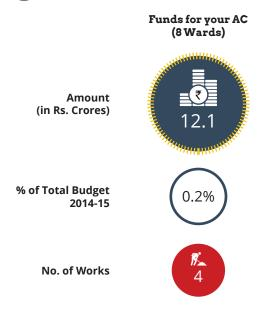
## 0.2 Cr. (2.9%)

### **Unassigned Works**

Where's the status of work for these projects?



## What other funds are there in Budget 2014-15 to develop your Ward?



### Funds for your Zone (48 Wards)













<sup>\*</sup> The funds for your AC are those funds which do not have the ward specified but can be assigned to any or all wards in your AC. The same applies for funds in your zone and the city. Speak to your corporator requesting for allocation from these buckets.



www.ichangemycity.com/budget

Area:

 $2.3_{\mathrm{km}^2}$ 

\*Inner Ward / Outer Ward :

### INNER WARD

\*Inner Wards are mostly BMP Wards.
Outer Wards were newly added to BMP in 2009.

#020 GANGA NAGAR

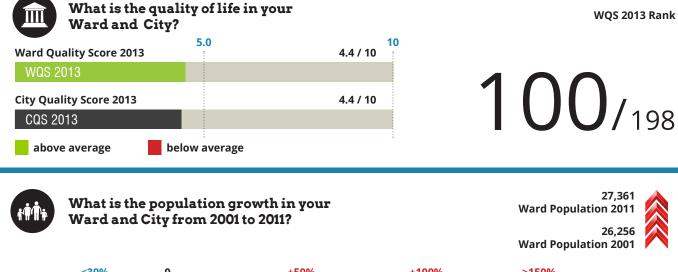
Sri. V Anand

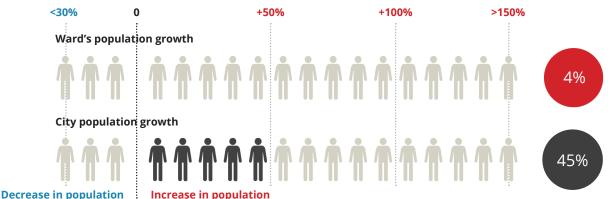
**Assembly Constituency (AC):** 

**HEBBAL** 

Zone:

WEST BANGALORE







What is your Ward's share in Budget 2014-15?



6.9 Cr

is your Ward's share in Budget 2014-15



9 8 Cr

is the average share of a Ward in Budget 2014-15

Rs.2,534 is allocated to every citizen in your ward



Have you got enough funds for your Ward, compared to what other Wards have got?

Your WQS is average, your population growth is low and your per capita allocation is high

### How will you:

- Improve your Ward Quality Score
- Deal with your Ward's population growth
- Meet urgent needs of citizens in your Ward





www.ichangemycity.com/budget













Public

Amenities









= Total

Roads

Percentage (%)

Footpaths

Storm Water Drains Garbage

Ш.

Playgrounds, Parks &

Lakes

Other Infrastructure & Services

Others

Percen	itage (%)								
	1.4	0.0	0.0	0.0	0.0	0.0	98.6	0.0	100
Budge	t 2014-15 (in	Rs. Crores)							
	0.1	0.0	0.0	0.0	0.0	0.0	6.8	0.0	6.9
Revise	d estimates	2013-14 (in I	Rs. Crores)						
	0.0	0.0	0.0	0.0	0.0	0.0	2.9	0.0	2.9



## What is the status of work in your ward budget 2014-15?



3.3 Cr. (47.8%)

### **Current Works**

What are the new works planned for 14-15?

1.0 Cr. (14.5%)

### **Spillover Works**

How many projects from past years remain incomplete?

2.5 Cr. (36.2%)

#### Pending Bills

How much of your budget will go towards paying off bills from last year?


0.1 Cr.<sub>(1.5%)</sub>

### **Unassigned Works**

Where's the status of work for these projects?



## What other funds are there in Budget 2014-15 to develop your Ward?



## Funds for your Zone (48 Wards)







## Funds not assigned to any Ward/AC/Zone (all 198 Wards)





242

<sup>\*</sup> The funds for your AC are those funds which do not have the ward specified but can be assigned to any or all wards in your AC. The same applies for funds in your zone and the city. Speak to your corporator requesting for allocation from these buckets.



www.ichangemycity.com/budget

Area:

\*Inner Ward / Outer Ward :

### INNER WARD

WQS 2013 Rank

\*Inner Wards are mostly BMP Wards. Outer Wards were newly added to BMP in 2009.

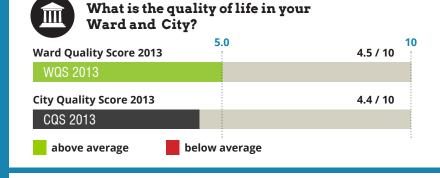
#021 HEBBALA Sri. C R Jayappa Reddy

Assembly Constituency (AC):

HEBBAL

Zone:

WEST BANGALORE



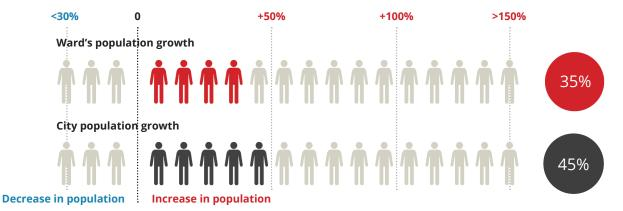


What is the population growth in your Ward and City from 2001 to 2011?

32 516 **Ward Population 2011** 

24,161

Ward Population 2001





What is your Ward's share in Budget 2014-15?



is your Ward's share in **Budget 2014-15** 



is the average share of a Ward in Budget 2014-15

Rs.2,102 is allocated to every citizen in your ward



Have you got enough funds for your Ward, compared to what other Wards have got?

Your WQS is average, your population growth is low and your per capita allocation is low

### How will you:

- Improve your Ward Quality Score
- Deal with your Ward's population growth
- Meet urgent needs of citizens in your Ward





www.ichangemycity.com/budget



















= Total

Roads

Footpaths

Storm
Water
Drains

Garbage

Public

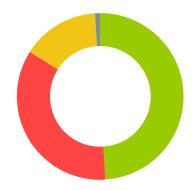
Playgrounds, Parks &

Other Infrastructure & Services Others

		Drains		Amenides	Lakes	& Services		
Percentage (%)								
0.0	0.0	0.0	0.0	0.0	0.0	100.0	0.0	100
Budget 2014-15 (i	n Rs. Crore	s)						
0.0	0.0	0.0	0.0	0.0	0.0	6.8	0.0	6.8
Revised estimate	es 2013-14 (i	n Rs. Crores	)					
0.0	0.0	0.0	0.0	0.0	0.0	2.9	0.0	2.9



## What is the status of work in your ward budget 2014-15?



3.3 Cr. (48.5%)

### **Current Works**

What are the new works planned for 14-15?

1.0 Cr. (14.7%)

### **Spillover Works**

How many projects from past years remain incomplete?

2.4 Cr. (35.3%)

### **Pending Bills**

How much of your budget will go towards paying off bills from last year?


0.1 Cr.<sub>(1.5%)</sub>

### **Unassigned Works**

Where's the status of work for these projects?



### What other funds are there in Budget 2014-15 to develop your Ward?



### Funds for your Zone (48 Wards)







## Funds not assigned to any Ward/AC/Zone (all 198 Wards)





242

<sup>\*</sup> The funds for your AC are those funds which do not have the ward specified but can be assigned to any or all wards in your AC. The same applies for funds in your zone and the city. Speak to your corporator requesting for allocation from these buckets.



www.ichangemycity.com/budget

Area:

 $\int_{\mathbf{km}^2}$ 

\*Inner Ward / Outer Ward :

### **INNER WARD**

WQS 2013 Rank

51,592

\*Inner Wards are mostly BMP Wards. Outer Wards were newly added to BMP in 2009.

### #022 VISHWANATH NAGENAHALLI

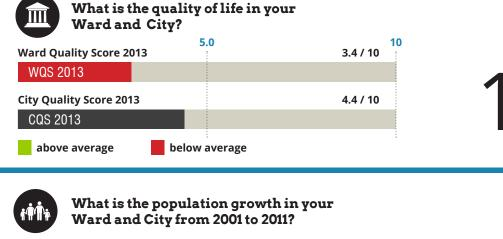
**Smt. Munirathnamma** 

**Assembly Constituency (AC):** 

**HEBBAL** 

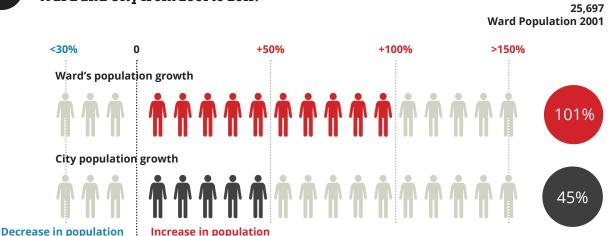
Zone:

**EAST BANGALORE** 



179/198

**Ward Population 2011** 





What is your Ward's share in Budget 2014-15?



7.0 Cr.

is your Ward's share in Budget 2014-15



9.8Cr

is the average share of a Ward in Budget 2014-15

Rs.1,367 is allocated to every citizen in your ward



Have you got enough funds for your Ward, compared to what other Wards have got?

Your WQS is below average, your population growth is high and your per capita allocation is low

### How will you:

- Improve your Ward Quality Score
- Deal with your Ward's population growth
- Meet urgent needs of citizens in your Ward





www.ichangemycity.com/budget





















Total

Roads

Percentage (%)

0.0

Footpaths

0.0

Storm Water Drains

0.0

Garbage

0.0

Public Amenities

Playgrounds, Parks & Lakes

0.0

Other Infrastructure & Services

Others

0.0

Budget 2014-15	(in Rs. Crores)
0.0	0.0

0.0

0.0

0.0

0.0

0.0

7.0

100.0

0.0

7.0

100

Revised estimates 2013-14 (in Rs. Crores)

0.0

0.0

0.0

0.0

0.0

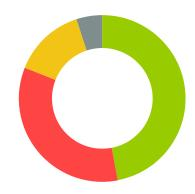
0.0

2.9

0.0



### What is the status of work in your ward budget 2014-15?



3.3 Cr. (47.1%)

What are the new works planned for 14-15?

\_ <mark>「。</mark>(14.3%)

### **Spillover Works**

How many projects from past years remain incomplete?

2.4 Cr. (34.3%)

### **Pending Bills**

How much of your budget will go towards paying off bills from last year?


0.3 Cr. (4.3%)

### **Unassigned Works**

Where's the status of work for these projects?



### What other funds are there in Budget 2014-15 to develop your Ward?



### Funds for your Zone (35 Wards)













<sup>\*</sup> The funds for your AC are those funds which do not have the ward specified but can be assigned to any or all wards in your AC. The same applies for funds in your zone and the city. Speak to your corporator requesting for allocation from these buckets.



www.ichangemycity.com/budget

Area:

 $2.1_{\rm km^2}$ 

\*Inner Ward / Outer Ward:

### INNER WARD

WQS 2013 Rank

\*Inner Wards are mostly BMP Wards. Outer Wards were newly added to BMP in 2009.

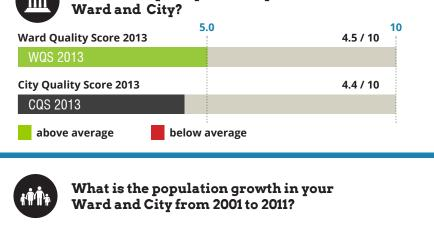
#023 NAGAVARA

**Smt. Irshaad Begum** 

Assembly Constituency (AC): SARVAGNA NAGAR

Zone :

EAST BANGALORE

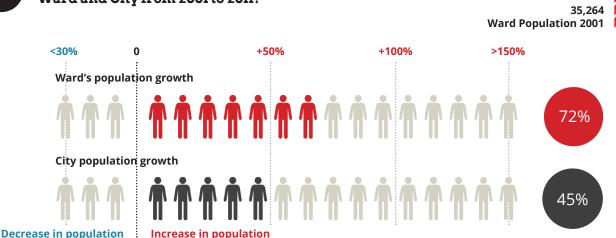


What is the quality of life in your

84/198

**Ward Population 2011** 

60 483





What is your Ward's share in Budget 2014-15?



6.8 Cr.

is your Ward's share in Budget 2014-15



9.8Cr

is the average share of a Ward in Budget 2014-15

Rs.1,130 is allocated to every citizen in your ward



Have you got enough funds for your Ward, compared to what other Wards have got?

Your WQS is above average, your population growth is high and your per capita allocation is low

How will you:

- Improve your Ward Quality Score
- Deal with your Ward's population growth
- Meet urgent needs of citizens in your Ward





www.ichangemycity.com/budget



















= Total

Footpaths

Storm Water Drains

Garbage

Public

Amenities

Playgrounds, Parks &

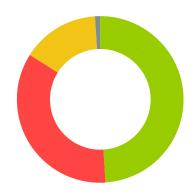
Other Infrastructure

Others

			Drains			Lakes	& Services		
ı	Percentage (%)								
	0.0	0.0	0.0	0.0	0.0	0.0	100.0	0.0	100
	Budget 2014-15	(in Rs. Crore	es)						
	0.0	0.0	0.0	0.0	0.0	0.0	6.8	0.0	6.8
	Revised estima	tes 2013-14 (	(in Rs. Crore	s)					
	0.0	0.0	0.0	0.0	0.0	0.0	2.9	0.0	2.9



## What is the status of work in your ward budget 2014-15?



## 3.3 Cr. (48.5%)

### **Current Works**

What are the new works planned for 14-15?

## 1.0 Cr. (14.7%)

### **Spillover Works**

How many projects from past years remain incomplete?

## 2.4 Cr. (35.3%)

### **Pending Bills**

How much of your budget will go towards paying off bills from last year?


## 0.1 Cr.<sub>(1.5%)</sub>

### **Unassigned Works**

Where's the status of work for these projects?



## What other funds are there in Budget 2014-15 to develop your Ward?



## Funds for your Zone (35 Wards)













<sup>\*</sup> The funds for your AC are those funds which do not have the ward specified but can be assigned to any or all wards in your AC. The same applies for funds in your zone and the city. Speak to your corporator requesting for allocation from these buckets.

What is the quality of life in your



www.ichangemycity.com/budget

Area:

\*Inner Ward / Outer Ward :

### OUTFR WARD

WQS 2013 Rank

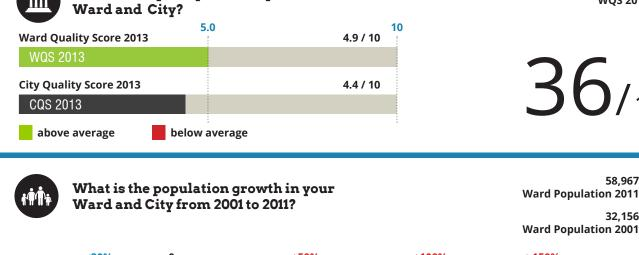
\*Inner Wards are mostly BMP Wards. Outer Wards were newly added to BMP in 2009.

#024 HBR LAYOUT

Sri. B Govindaraju

Assembly Constituency (AC): SARVAGNA NAGAR

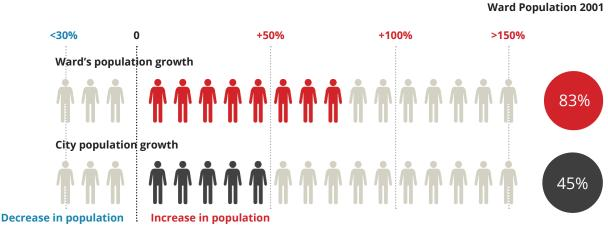
**BYATARAYANAPURA** 



36/198

58 967

32,156





is your Ward's share in **Budget 2014-15** 

is the average share of a Ward in Budget 2014-15

Rs.1,828 is allocated to every citizen in your ward



Have you got enough funds for your Ward, compared to what other Wards have got?

Your WQS is above average, your population growth is high and your per capita allocation is low

### How will you:

- Improve your Ward Quality Score
- Deal with your Ward's population growth
- Meet urgent needs of citizens in your Ward





www.ichangemycity.com/budget



















Total

Roads

Percentage (%)

8.4

Footpaths

0.0

Storm
Water
Drains

0.0

Garbage

Public Amenities

Playgrounds, Parks & Lakes

Other Infrastructure & Services

91.6

Others

0.0

	0.	9	0	0.0	

Budget 2014-15 (in Rs. Crores)

0.0

0.0

0.0

0.0

0.0

0.0

0.0

9.8

0.0

10.7

Revised estimates 2013-14 (in Rs. Crores)

0.0

0.0

0.0

0.0

0.0

0.0

4.4

0.0

100



### What is the status of work in your ward budget 2014-15?



## 4.4 Cr. (41.1%)

### **Current Works**

What are the new works planned for 14-15?

## 1.6 Cr. (15.0%)

### **Spillover Works**

How many projects from past years remain incomplete?

## 4.6 Cr. (43.0%)

How much of your budget will go towards paying off bills from last year?


## 0.1 Cr. (0.9%)

### **Unassigned Works**

Where's the status of work for these projects?



### What other funds are there in Budget 2014-15 to develop your Ward?



### Funds for your Zone (14 Wards)













<sup>\*</sup> The funds for your AC are those funds which do not have the ward specified but can be assigned to any or all wards in your AC. The same applies for funds in your zone and the city. Speak to your corporator requesting for allocation from these buckets.



www.ichangemycity.com/budget

Area:

 $17.3_{\rm km^2}$ 

\*Inner Ward / Outer Ward:

### **OUTER WARD**

\*Inner Wards are mostly BMP Wards.
Outer Wards were newly added to BMP in 2009.

#025 HORAMAVU

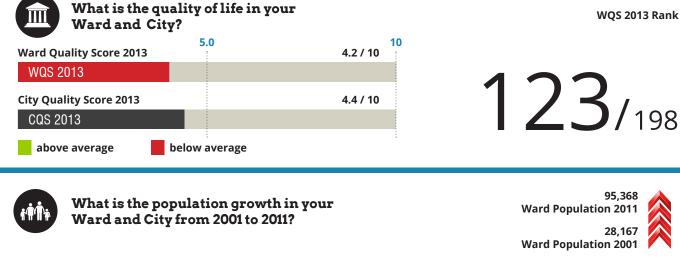
Smt. Tejaswini N Raju

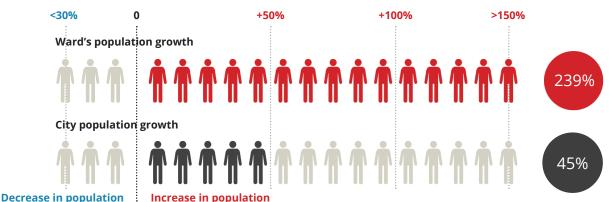
Assembly Constituency (AC):

K R PURAM

Zone:

BYATARAYANAPURA







What is your Ward's share in Budget 2014-15?



11.8 cr.

is your Ward's share in Budget 2014-15



9 8 Cr

is the average share of a Ward in Budget 2014-15

Rs.1,242 is allocated to every citizen in your ward



Have you got enough funds for your Ward, compared to what other Wards have got?

Your WQS is below average, your population growth is high and your per capita allocation is low

### How will you:

- Improve your Ward Quality Score
- Deal with your Ward's population growth
- Meet urgent needs of citizens in your Ward





www.ichangemycity.com/budget



















Total

Roads

Footpaths

Storm Water Drains Garbage

Public

Amenities

Playgrounds,

Parks &

Lakes

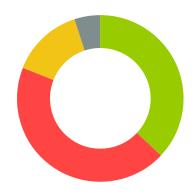
Other Infrastructure & Services

Others

								Percentage (%)	Pe
100	0.0	83.1	4.2	0.0	0.0	0.0	0.0	12.7	
						s)	(in Rs. Crore	Budget 2014-15	В
11.8	0.0	9.8	0.5	0.0	0.0	0.0	0.0	1.5	
					5)	in Rs. Crores	tes 2013-14 (	Revised estima	R
4.9	0.0	4.4	0.3	0.0	0.0	0.0	0.0	0.2	



### What is the status of work in your ward budget 2014-15?



4.4 Cr. (37.3%)

### **Current Works**

What are the new works planned for 14-15?

1.6 Cr. (13.5%)

### **Spillover Works**

How many projects from past years remain incomplete?

5.2 Cr. (44.1%)

How much of your budget will go towards paying off bills from last year?

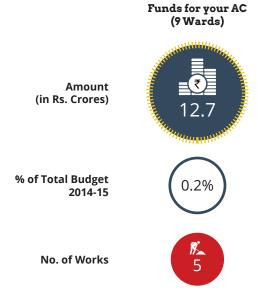
0.6 Cr. (5.1%)

### **Unassigned Works**

Where's the status of work for these projects?



### What other funds are there in Budget 2014-15 to develop your Ward?



### Funds for your Zone (14 Wards)











<sup>\*</sup> The funds for your AC are those funds which do not have the ward specified but can be assigned to any or all wards in your AC. The same applies for funds in your zone and the city. Speak to your corporator requesting for allocation from these buckets.



www.ichangemycity.com/budget

Area:

7.9<sub>km²</sub>

\*Inner Ward / Outer Ward:

### **OUTER WARD**

\*Inner Wards are mostly BMP Wards.
Outer Wards were newly added to BMP in 2009.

#026 RAMAMURTHY NAGAR

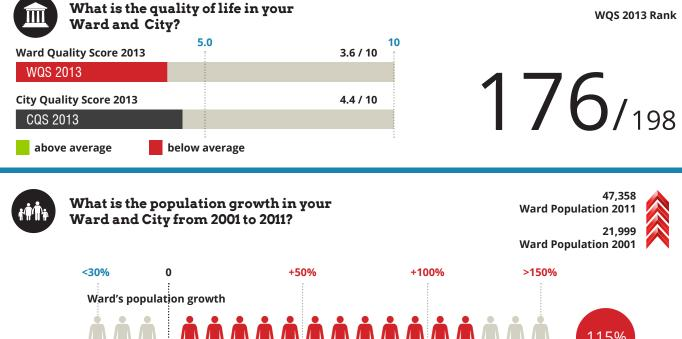
Sri. M Revanna

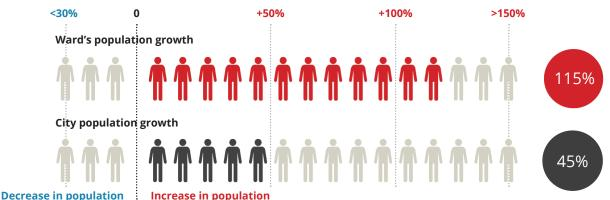
**Assembly Constituency (AC):** 

K R PURAM

Zone:

MAHADEVAPURA







What is your Ward's share in Budget 2014-15?



9.8 Cr.

is your Ward's share in Budget 2014-15



9.8Cr

is the average share of a Ward in Budget 2014-15

Rs.2,086 is allocated to every citizen in your ward



Have you got enough funds for your Ward, compared to what other Wards have got?

Your WQS is below average, your population growth is high and your per capita allocation is low

### How will you:

- Improve your Ward Quality Score
- Deal with your Ward's population growth
- Meet urgent needs of citizens in your Ward





www.ichangemycity.com/budget



















= Total

Roads

Percentage (%)

0.0

0.0

Footpaths

0.0

Storm Water Drains

0.0

Garbage

Public Amenities

Playgrounds, Parks & Lakes

0.0

Other Infrastructure & Services Others

 v.5C	~	-50
	(	0.0

0.0

0.0

0.0

0.0

0.0

0.0

0.0

0.0

9.8

100.0

0.0

0.0

9.8

100

Revised estimates 2013-14 (in Rs. Crores)

0.0

Budget 2014-15 (in Rs. Crores)

0.0

0.0

0.0

0.0

0.0

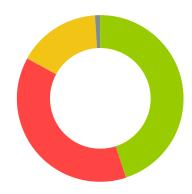
4.4

0.0

4 4



## What is the status of work in your ward budget 2014-15?



4.4 Cr. (44.9%)

### **Current Works**

What are the new works planned for 14-15?

1.6 Cr. (16.3%)

### Spillover Works

How many projects from past years remain incomplete?

3.7 Cr. (37.8%)

### **Pending Bills**

How much of your budget will go towards paying off bills from last year?


0.1 Cr.<sub>(1.0%)</sub>

### **Unassigned Works**

Where's the status of work for these projects?



## What other funds are there in Budget 2014-15 to develop your Ward?



### Funds for your Zone (15 Wards)













<sup>\*</sup> The funds for your AC are those funds which do not have the ward specified but can be assigned to any or all wards in your AC. The same applies for funds in your zone and the city. Speak to your corporator requesting for allocation from these buckets.



www.ichangemycity.com/budget

Area:

3.5  $_{\mathrm{km}^2}$ 

\*Inner Ward / Outer Ward:

### **INNER WARD**

\*Inner Wards are mostly BMP Wards.
Outer Wards were newly added to BMP in 2009.

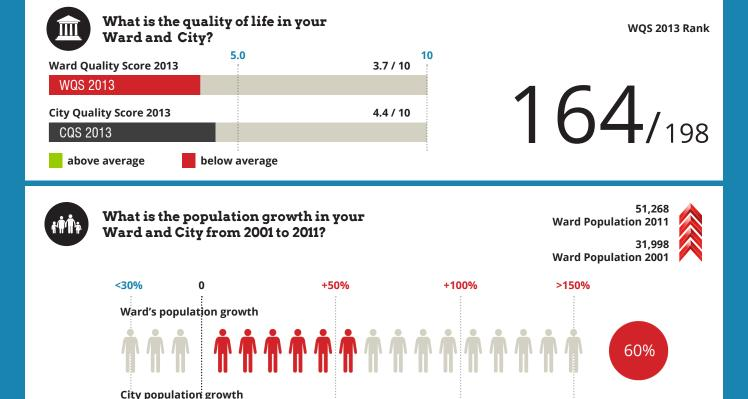
#027 BANASAVADI

Sri. A Kodanda Reddy

Assembly Constituency (AC): SARVAGNA NAGAR

Zone :

EAST BANGALORE





What is your Ward's share in Budget 2014-15?



**Decrease in population** 

9.8 Cr.

is your Ward's share in Budget 2014-15



9.8Cr

is the average share of a Ward in Budget 2014-15

Rs.1,918 is allocated to every citizen in your ward



TTTTTTTTTTTTTT

Have you got enough funds for your Ward, compared to what other Wards have got?

45%

Your WQS is below average, your population growth is high and your per capita allocation is low

### How will you:

- Improve your Ward Quality Score
- Deal with your Ward's population growth
- Meet urgent needs of citizens in your Ward







www.ichangemycity.com/budget





















Total

Road	ł
------	---

Percentage (%)

30.6

Footpaths

0.0

Storm Water Drains

Garbage

Public Amenities

0.0

Playgrounds, Parks & Lakes

Other Infrastructure & Services

69.4

Others

0.0

Budget 2014-15	(in Rs. Crores)
3.0	0.0

0.0

0.0

0.0

100

Revised estimates 2013-14 (in Rs. Crores)





### What is the status of work in your ward budget 2014-15?



## 3.3 Cr. (33.7%)

What are the new works planned for 14-15?

## (10.2<sup>%</sup>)

### **Spillover Works**

How many projects from past years remain incomplete?

## 2.4 Cr. (24.5%)

### **Pending Bills**

How much of your budget will go towards paying off bills from last year?

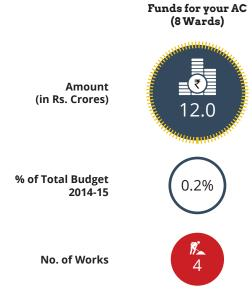
## 3.1 Cr.<sub>(31.6%)</sub>

### **Unassigned Works**

Where's the status of work for these projects?



### What other funds are there in Budget 2014-15 to develop your Ward?



### Funds for your Zone (35 Wards)













<sup>\*</sup> The funds for your AC are those funds which do not have the ward specified but can be assigned to any or all wards in your AC. The same applies for funds in your zone and the city. Speak to your corporator requesting for allocation from these buckets.



www.ichangemycity.com/budget

Area:

\*Inner Ward / Outer Ward :

### INNER WARD

WQS 2013 Rank

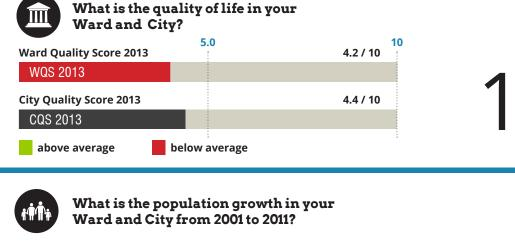
\*Inner Wards are mostly BMP Wards. Outer Wards were newly added to BMP in 2009.

#028 KAMMANAHALLI

Sri. M C Srinivas

Assembly Constituency (AC): SARVAGNA NAGAR

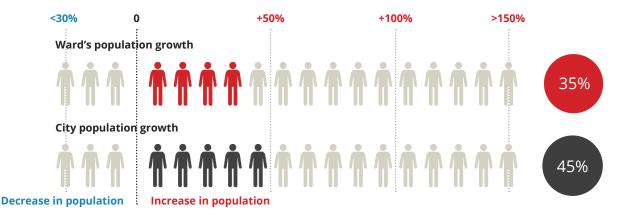
EAST BANGALORE



127/198

47 074 **Ward Population 2011** 

34,819 Ward Population 2001





What is your Ward's share in Budget 2014-15?



is your Ward's share in **Budget 2014-15** 



is the average share of a Ward in Budget 2014-15

Rs.1,813 is allocated to every citizen in your ward



Have you got enough funds for your Ward, compared to what other Wards have got?

Your WQS is below average, your population growth is low and your per capita allocation is low

### How will you:

- Improve your Ward Quality Score
- Deal with your Ward's population growth
- Meet urgent needs of citizens in your Ward





www.ichangemycity.com/budget











Amenities









= Total

Roads

Footpaths

Storm Water Garbage

Public

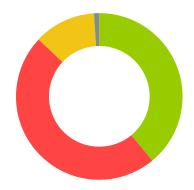
Playgrounds, Parks &

Other Infrastructure & Services Others

			Drains			Lakes	& Services		
ı	Percentage (%)								
	0.0	0.0	0.0	0.0	0.0	0.0	100.0	0.0	100
ı	Budget 2014-15	(in Rs. Crore	es)						
	0.0	0.0	0.0	0.0	0.0	0.0	8.5	0.0	8.5
ı	Revised estima	tes 2013-14 (	(in Rs. Crore	s)					
	0.0	0.0	0.0	0.0	0.0	0.0	3.1	0.0	3.1



## What is the status of work in your ward budget 2014-15?



3.3 Cr. (38.8%)

### **Current Works**

What are the new works planned for 14-15?

1.0 Cr. (11.8%)

### **Spillover Works**

How many projects from past years remain incomplete?

4.1 Cr. (48.2%)

### **Pending Bills**

How much of your budget will go towards paying off bills from last year?

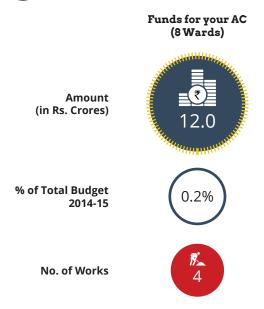
0.1 Cr.<sub>(1.2%)</sub>

### **Unassigned Works**

Where's the status of work for these projects?



## What other funds are there in Budget 2014-15 to develop your Ward?



## Funds for your Zone (35 Wards)













<sup>\*</sup> The funds for your AC are those funds which do not have the ward specified but can be assigned to any or all wards in your AC. The same applies for funds in your zone and the city. Speak to your corporator requesting for allocation from these buckets.



www.ichangemycity.com/budget

Area:

\*Inner Ward / Outer Ward :

### INNER WARD

WQS 2013 Rank

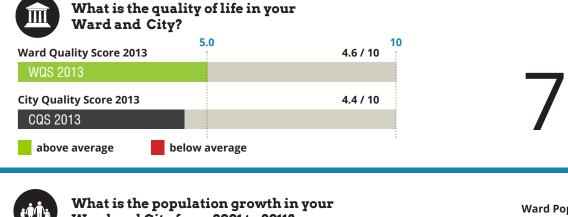
\*Inner Wards are mostly BMP Wards. Outer Wards were newly added to BMP in 2009.

#029 KACHARKANAHALLI

Sri. Padmanabh Reddy

Assembly Constituency (AC): SARVAGNA NAGAR

EAST BANGALORE



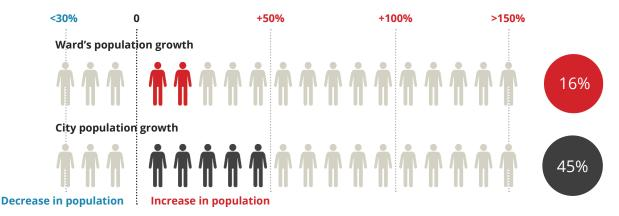


Ward and City from 2001 to 2011?

33 588 **Ward Population 2011** 

29,018 Ward Population 2001







What is your Ward's share in Budget 2014-15?



is your Ward's share in **Budget 2014-15** 



is the average share of a Ward in Budget 2014-15

Rs.2,170 is allocated to every citizen in your ward



Have you got enough funds for your Ward, compared to what other Wards have got?

Your WQS is above average, your population growth is low and your per capita allocation is low

### How will you:

- Improve your Ward Quality Score
- Deal with your Ward's population growth
- Meet urgent needs of citizens in your Ward





www.ichangemycity.com/budget





















Total

Roads

Percentage (%)

2.8

Footpaths

0.0

Storm Water Drains Garbage

Public Amenities

Playgrounds, Parks & Lakes

Other Infrastructure & Services

Others

0.0

Budget 2014-15 (	(in Rs. Crores)
0.2	0.0

0.0

0.0

0.0

0.0

0.0

0.0

0.0

0.0

7.0

97.2

0.0

7.2

100

Revised estimates 2013-14 (in Rs. Crores)

1.3

0.0

0.0

0.0

0.0

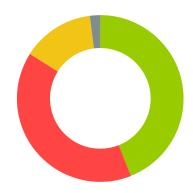
0.0

3.4

0.0



### What is the status of work in your ward budget 2014-15?



3.2 Cr. (44.4%)

What are the new works planned for 14-15?

\_ <mark>「。</mark>(13.9%)

### **Spillover Works**

How many projects from past years remain incomplete?

2.9 Cr. (40.3%)

How much of your budget will go towards paying off bills from last year?


0.1 Cr.<sub>(1.4%)</sub>

### **Unassigned Works**

Where's the status of work for these projects?



### What other funds are there in Budget 2014-15 to develop your Ward?



### Funds for your Zone (35 Wards)













<sup>\*</sup> The funds for your AC are those funds which do not have the ward specified but can be assigned to any or all wards in your AC. The same applies for funds in your zone and the city. Speak to your corporator requesting for allocation from these buckets.



www.ichangemycity.com/budget

Area:

\*Inner Ward / Outer Ward :

45 748

34,842

### INNFR WARD

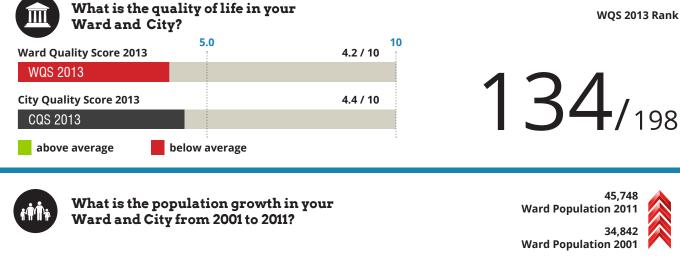
\*Inner Wards are mostly BMP Wards. Outer Wards were newly added to BMP in 2009.

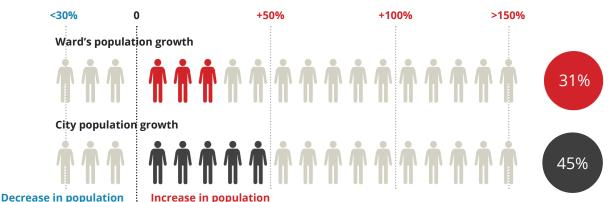
#030 KADUGONDANAHALLI

**Smt. Shaheen Taj** 

Assembly Constituency (AC): SARVAGNA NAGAR

EAST BANGALORE







What is your Ward's share in Budget 2014-15?



is your Ward's share in **Budget 2014-15** 



is the average share of a Ward in Budget 2014-15

Rs.1,494 is allocated to every citizen in your ward



Have you got enough funds for your Ward, compared to what other Wards have got?

Your WQS is below average, your population growth is low and your per capita allocation is low

### How will you:

- Improve your Ward Quality Score
- Deal with your Ward's population growth
- Meet urgent needs of citizens in your Ward





www.ichangemycity.com/budget



















= Total

Footpaths

Storm Water Drains

Garbage

Public

Amenities

Playgrounds, Parks &


Other Infrastructure

Others

			Drains			Lakes	& Services		
ı	Percentage (%)								
	0.0	0.0	0.0	0.0	0.0	0.0	100.0	0.0	100
	Budget 2014-15	(in Rs. Crore	es)						
	0.0	0.0	0.0	0.0	0.0	0.0	6.8	0.0	6.8
	Revised estima	tes 2013-14 (	(in Rs. Crore	s)					
	0.0	0.0	0.0	0.0	0.0	0.0	2.9	0.0	2.9



## What is the status of work in your ward budget 2014-15?



## 3.3 Cr. (48.5%)

### **Current Works**

What are the new works planned for 14-15?

## 1.0 Cr. (14.7%)

### **Spillover Works**

How many projects from past years remain incomplete?

## 2.4 Cr. (35.3%)

### **Pending Bills**

How much of your budget will go towards paying off bills from last year?


## 0.1 Cr.<sub>(1.5%)</sub>

### **Unassigned Works**

Where's the status of work for these projects?



## What other funds are there in Budget 2014-15 to develop your Ward?



## Funds for your Zone (35 Wards)













<sup>\*</sup> The funds for your AC are those funds which do not have the ward specified but can be assigned to any or all wards in your AC. The same applies for funds in your zone and the city. Speak to your corporator requesting for allocation from these buckets.



www.ichangemycity.com/budget

Area:

 $0.7_{\mathrm{km}^2}$ 

\*Inner Ward / Outer Ward :

### **INNER WARD**

\*Inner Wards are mostly BMP Wards.
Outer Wards were newly added to BMP in 2009.

#031 KUSHAL NAGAR

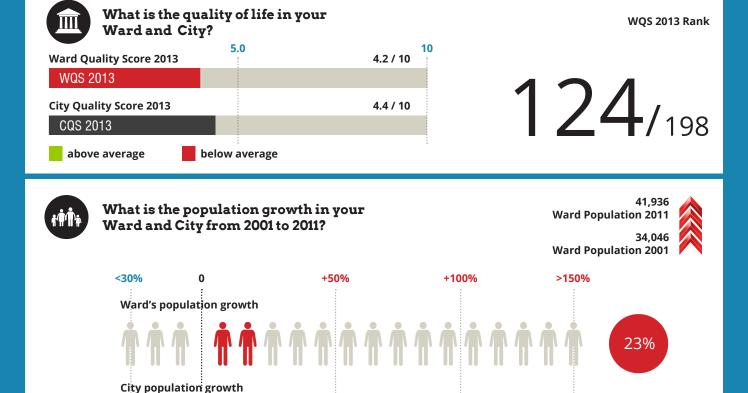
**Smt. Noor Jahaan** 

Assembly Constituency (AC):

**PULAKESHINAGAR** 

Zone:

EAST BANGALORE





What is your Ward's share in Budget 2014-15?



**Decrease in population** 

6.9 Cr.

is your Ward's share in Budget 2014-15



9.8Cr

is the average share of a Ward in Budget 2014-15

Rs.1,653 is allocated to every citizen in your ward



Have you got enough funds for your Ward, compared to what other Wards have got?

45%

Your WQS is below average, your population growth is low and your per capita allocation is low

### How will you:

- Improve your Ward Quality Score
- Deal with your Ward's population growth
- Meet urgent needs of citizens in your Ward





www.ichangemycity.com/budget





















Total

Roads

Percentage (%)

1.4

0.1

Footpaths

Storm Water Drains

0.0

Garbage

Public Amenities

0.0

Playgrounds, Parks & Lakes

0.0

Other Infrastructure & Services

98.6

Others

0.0

Revised	estimates	2013-

Budget 2014-15 (in Rs. Crores)

0.0

0.0

0.0

0.0

0.0

0.0

0.0

6.8

0.0

6.9

100

14 (in Rs. Crores)

0.0

0.0

0.0

0.0

0.0

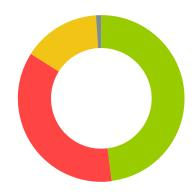
0.0

2.9

0.0



### What is the status of work in your ward budget 2014-15?



3.3 Cr. (47.8%)

What are the new works planned for 14-15?

(14.5<sup>%</sup>)

### **Spillover Works**

How many projects from past years remain incomplete?

2.5 Cr. (36.2%)

How much of your budget will go towards paying off bills from last year?


0.1 Cr.<sub>(1.5%)</sub>

### **Unassigned Works**

Where's the status of work for these projects?



### What other funds are there in Budget 2014-15 to develop your Ward?



### Funds for your Zone (35 Wards)













<sup>\*</sup> The funds for your AC are those funds which do not have the ward specified but can be assigned to any or all wards in your AC. The same applies for funds in your zone and the city. Speak to your corporator requesting for allocation from these buckets.



www.ichangemycity.com/budget

Area:

.6 km²

\*Inner Ward / Outer Ward :

### INNER WARD

WQS 2013 Rank

\*Inner Wards are mostly BMP Wards. Outer Wards were newly added to BMP in 2009.

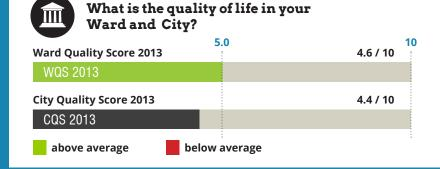
#032 KAVAL BAIRASANDRA

Smt. Y R Gowramma

Assembly Constituency (AC): PULAKESHINAGAR

Zone:

EAST BANGALORE



73/198



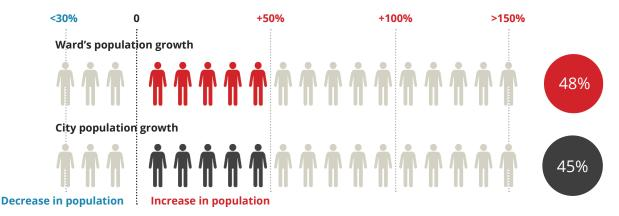
What is the population growth in your Ward and City from 2001 to 2011?

39,334 Ward Population 2011

26,550

20,550 Ward Population 2001







What is your Ward's share in Budget 2014-15?



9.8 Cr.

is your Ward's share in Budget 2014-15



9 8 Cr

is the average share of a Ward in Budget 2014-15

Rs.2,500 is allocated to every citizen in your ward



Have you got enough funds for your Ward, compared to what other Wards have got?

Your WQS is above average, your population growth is high and your per capita allocation is high

### How will you:

- Improve your Ward Quality Score
- Deal with your Ward's population growth
- Meet urgent needs of citizens in your Ward





www.ichangemycity.com/budget









0.0

0.0

0.0



Public

Amenities

0.0

0.0

0.0









= Total

100

9.8

Roads

Percentage (%)

30.6

3.0

0.0

Budget 2014-15 (in Rs. Crores)

Footpaths

0.0

0.0

Revised estimates 2013-14 (in Rs. Crores)

0.0

Storm Water Drains

0.0

0.0

0.0

Garbage

\_\_\_\_

Playgrounds,

Parks &

Lakes

0.0

0.0

0.0

Other Infrastructure & Services

69.4

6.8

2.9

Others

0.0

0.0

0.0

## What is the status of work in your ward budget 2014-15?



3.3 Cr. (33.7%)

#### Current Works

What are the new works planned for 14-15?

1.0 Cr. (10.2%)

### **Spillover Works**

How many projects from past years remain incomplete?

2.4 Cr. (24.5%)

### **Pending Bills**

How much of your budget will go towards paying off bills from last year?


3.1 Cr.<sub>(31.6%)</sub>

### **Unassigned Works**

Where's the status of work for these projects?



## What other funds are there in Budget 2014-15 to develop your Ward?



### Funds for your Zone (35 Wards)







## Funds not assigned to any Ward/AC/Zone (all 198 Wards)





242

<sup>\*</sup> The funds for your AC are those funds which do not have the ward specified but can be assigned to any or all wards in your AC. The same applies for funds in your zone and the city. Speak to your corporator requesting for allocation from these buckets.



www.ichangemycity.com/budget

Area:

0.8 km $^2$ 

\*Inner Ward / Outer Ward :

### INNER WARD

WQS 2013 Rank

\*Inner Wards are mostly BMP Wards.
Outer Wards were newly added to BMP in 2009.

**#033 MANORAYANAPALYA** 

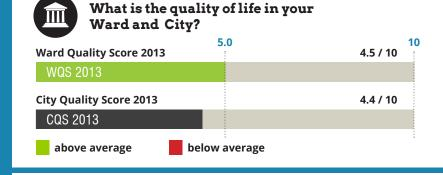
Smt. Foujiya Begum

**Assembly Constituency (AC):** 

**HEBBAL** 

Zone:

**WEST BANGALORE** 



94/198

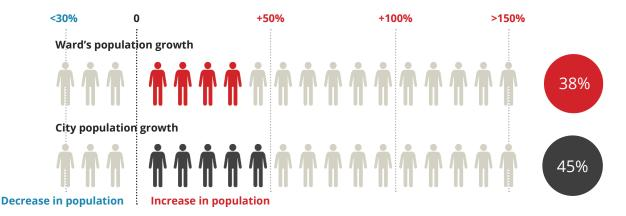


What is the population growth in your Ward and City from 2001 to 2011?

47,926 Ward Population 2011

34,777 Ward Population 2001

77





What is your Ward's share in Budget 2014-15?



6.8Cr

is your Ward's share in Budget 2014-15



9.8Cr

is the average share of a Ward in Budget 2014-15

Rs.1,426 is allocated to every citizen in your ward



Have you got enough funds for your Ward, compared to what other Wards have got?

Your WQS is average, your population growth is low and your per capita allocation is low

### How will you:

- Improve your Ward Quality Score
- Deal with your Ward's population growth
- Meet urgent needs of citizens in your Ward





www.ichangemycity.com/budget





















= Total

Percentage (%)

0.0

Footpaths

0.0

Storm Water Drains

0.0

Garbage

0.0

Public Amenities

Playgrounds, Parks & Lakes

0.0

Other Infrastructure & Services

100.0

Others

0.0

0.0

0.0	0.0

Budget 2014-15 (in Rs. Crores)

0.0

100

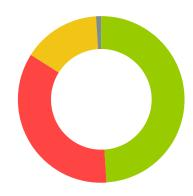
### Revised estimates 2013-14 (in Rs. Crores)

0.0

### 2



## What is the status of work in your ward budget 2014-15?



## 3.3 Cr. (48.5%)

#### Current Works

What are the new works planned for 14-15?

## 1.0 Cr. (14.7%)

### **Spillover Works**

How many projects from past years remain incomplete?

## 2.4 Cr. (35.3%)

### **Pending Bills**

How much of your budget will go towards paying off bills from last year?


### 0.1 Cr.<sub>(1.5%)</sub>

### **Unassigned Works**

Where's the status of work for these projects?



## What other funds are there in Budget 2014-15 to develop your Ward?



### Funds for your Zone (48 Wards)













<sup>\*</sup> The funds for your AC are those funds which do not have the ward specified but can be assigned to any or all wards in your AC. The same applies for funds in your zone and the city. Speak to your corporator requesting for allocation from these buckets.



www.ichangemycity.com/budget

Area:

1 1 1 1 1 1

\*Inner Ward / Outer Ward :

### INNER WARD

\*Inner Wards are mostly BMP Wards.
Outer Wards were newly added to BMP in 2009.

#034 GANGENAHALLI

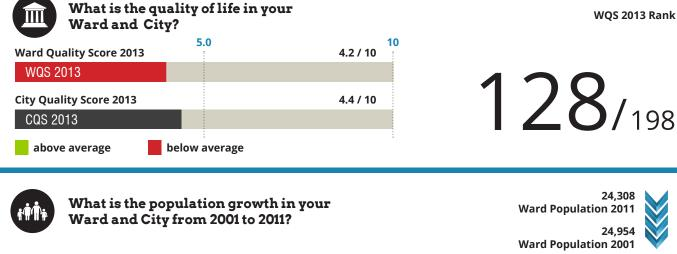
Sri. M Nagaraja

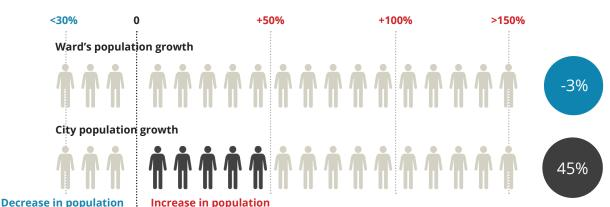
**Assembly Constituency (AC):** 

**HEBBAL** 

Zone:

WEST BANGALORE







What is your Ward's share in Budget 2014-15?



6.8Cr

is your Ward's share in Budget 2014-15



9 8 Cr

is the average share of a Ward in Budget 2014-15

Rs.2,812 is allocated to every citizen in your ward



Have you got enough funds for your Ward, compared to what other Wards have got?

Your WQS is below average, your population growth is low and your per capita allocation is high

### How will you:

- Improve your Ward Quality Score
- Deal with your Ward's population growth
- Meet urgent needs of citizens in your Ward





www.ichangemycity.com/budget





















= Total

Percentage (%)

0.0

Footpaths

0.0

Storm Water Drains

0.0

Garbage

0.0

Public Amenities

Playgrounds, Parks & Lakes

0.0

Other Infrastructure & Services

100.0

Others

0.0

0.0

0.0	0.0

Budget 2014-15 (in Rs. Crores)

0.0

100


### Revised estimates 2013-14 (in Rs. Crores)

0.0

### 2



## What is the status of work in your ward budget 2014-15?



## 3.3 Cr. (48.5%)

#### Current Works

What are the new works planned for 14-15?

## 1.0 Cr. (14.7%)

### **Spillover Works**

How many projects from past years remain incomplete?

## 2.4 Cr. (35.3%)

### **Pending Bills**

How much of your budget will go towards paying off bills from last year?


### 0.1 Cr.<sub>(1.5%)</sub>

### **Unassigned Works**

Where's the status of work for these projects?



## What other funds are there in Budget 2014-15 to develop your Ward?



### Funds for your Zone (48 Wards)













<sup>\*</sup> The funds for your AC are those funds which do not have the ward specified but can be assigned to any or all wards in your AC. The same applies for funds in your zone and the city. Speak to your corporator requesting for allocation from these buckets.



www.ichangemycity.com/budget

Area:

\*Inner Ward / Outer Ward :

### INNER WARD

WQS 2013 Rank

\*Inner Wards are mostly BMP Wards. Outer Wards were newly added to BMP in 2009.

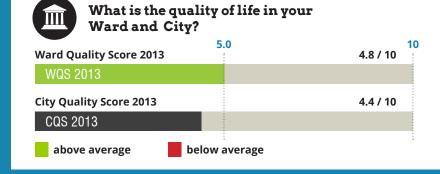
**#035 ARAMANE NAGARA** 

Dr. M S Shivaprasad

Assembly Constituency (AC):

**MALLESHWARAM** 

**WEST BANGALORE** 



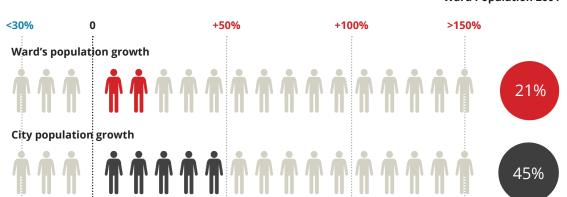


What is the population growth in your Ward and City from 2001 to 2011?

36,738 **Ward Population 2011** 

30,397

**Ward Population 2001** 



**Decrease in population** 



What is your Ward's share in Budget 2014-15?



is your Ward's share in **Budget 2014-15** 



is the average share of a Ward in Budget 2014-15

Rs.7,850 is allocated to every citizen in your ward



Have you got enough funds for your Ward, compared to what other Wards have got?

Your WQS is above average, your population growth is low and your per capita allocation is high

### How will you:

- Improve your Ward Quality Score
- Deal with your Ward's population growth
- Meet urgent needs of citizens in your Ward





www.ichangemycity.com/budget



















Total

Roads

Percentage (%)

30.2

Footpaths

Storm Water Drains

0.0

0.0

Garbage

0.0

Public

Amenities

0.0

Playgrounds, Parks &

Lakes

46.2

Other Infrastructure & Services

Others

0.0

Budget 2014-15 (in Rs. Crores)								
8.7	0.0	0.0	0.					

0.0

2.7 0.0

.0

0.0

13.3

6.8

23.6

0.0

28.8

100

Revised estimates 2013-14 (in Rs. Crores)

0.0

0.0

0.6

2.9

0.0

6.2



### What is the status of work in your ward budget 2014-15?



8.2 Cr. (28.5%)

### **Current Works**

What are the new works planned for 14-15?

2.8 Cr. (9.7%)

### **Spillover Works**

How many projects from past years remain incomplete?

7.1 Cr. (24.6%)

### **Pending Bills**

How much of your budget will go towards paying off bills from last year?

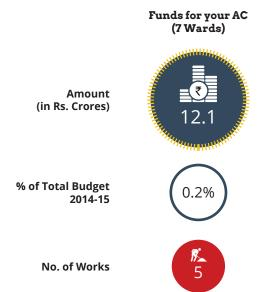
0.7 Cr. (37.2%)

### **Unassigned Works**

Where's the status of work for these projects?



### What other funds are there in Budget 2014-15 to develop your Ward?



### Funds for your Zone (48 Wards)













<sup>\*</sup> The funds for your AC are those funds which do not have the ward specified but can be assigned to any or all wards in your AC. The same applies for funds in your zone and the city. Speak to your corporator requesting for allocation from these buckets.



www.ichangemycity.com/budget

Area:

 $0.9_{\rm km^2}$ 

\*Inner Ward / Outer Ward:

### INNER WARD

WQS 2013 Rank

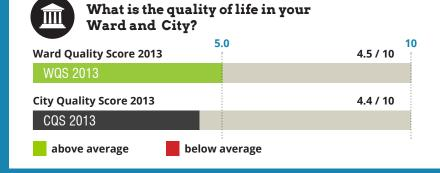
\*Inner Wards are mostly BMP Wards. Outer Wards were newly added to BMP in 2009.

#036 MATTIKERE

Sri. Muniswamy Gowda

Assembly Constituency (AC): MALLESHWARAM

**WEST BANGALORE** 



86/198



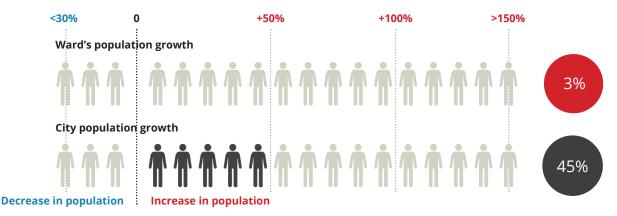
What is the population growth in your Ward and City from 2001 to 2011?

37,036 Ward Population 2011

35,882

35,882 Ward Population 2001







What is your Ward's share in Budget 2014-15?



6.9 Cr.

is your Ward's share in Budget 2014-15



9.8Cr

is the average share of a Ward in Budget 2014-15

Rs.1,872 is allocated to every citizen in your ward



Have you got enough funds for your Ward, compared to what other Wards have got?

Your WQS is above average, your population growth is low and your per capita allocation is low

### How will you:

- Improve your Ward Quality Score
- Deal with your Ward's population growth
- Meet urgent needs of citizens in your Ward





www.ichangemycity.com/budget



















Total

Roads

Footpaths

Storm

Garbage

Public

Playgrounds,

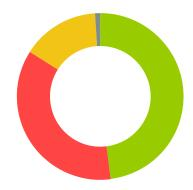
Other

Others

		_	Water Drains		Amenities	Parks & Lakes	Infrastructure & Services			
	Percentage (%)									
	1.4	0.0	0.0	0.0	0.0	0.0	98.6	0.0	100	
Budget 2014-15 (in Rs. Crores)										
	0.1	0.0	0.0	0.0	0.0	0.0	6.8	0.0	6.9	
Revised estimates 2013-14 (in Rs. Crores)										
	0.0	0.0	0.0	0.0	0.0	0.0	2.9	0.0	2.9	



### What is the status of work in your ward budget 2014-15?



3.3 Cr. (47.8%)

### **Current Works**

What are the new works planned for 14-15?

Cr. (14.5%)

### **Spillover Works**

How many projects from past years remain incomplete?

2.5 Cr. (36.2%)

How much of your budget will go towards paying off bills from last year?

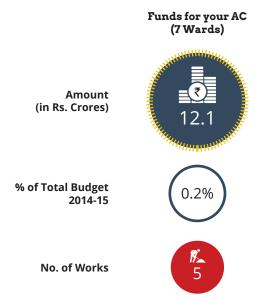
0.1 Cr.<sub>(1.5%)</sub>

### **Unassigned Works**

Where's the status of work for these projects?



### What other funds are there in Budget 2014-15 to develop your Ward?



### Funds for your Zone (48 Wards)











<sup>\*</sup> The funds for your AC are those funds which do not have the ward specified but can be assigned to any or all wards in your AC. The same applies for funds in your zone and the city. Speak to your corporator requesting for allocation from these buckets.



www.ichangemycity.com/budget

Area:

\*Inner Ward / Outer Ward :

### INNER WARD

WQS 2013 Rank

\*Inner Wards are mostly BMP Wards. Outer Wards were newly added to BMP in 2009.

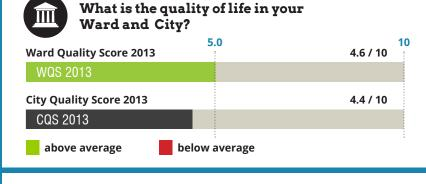
#037 YESHWANTHPURA

Sri. Munirathna

Assembly Constituency (AC):

RAJARAJESHWARI NAGAR

**WEST BANGALORE** 



 $72/_{198}$ 



<30%

**Decrease in population** 

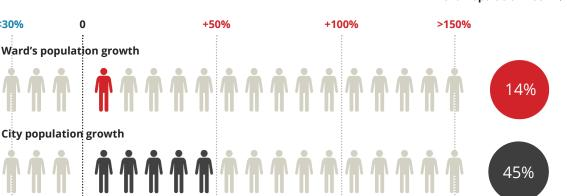
What is the population growth in your Ward and City from 2001 to 2011?

0

41,107 **Ward Population 2011** 

35,972

**Ward Population 2001** 



What is your Ward's share in Budget 2014-15?



is your Ward's share in **Budget 2014-15** 



is the average share of a Ward in Budget 2014-15

Rs.1,669 is allocated to every citizen in your ward



Have you got enough funds for your Ward, compared to what other Wards have got?

Your WQS is above average, your population growth is low and your per capita allocation is low

#### How will you:

- Improve your Ward Quality Score
- Deal with your Ward's population growth
- Meet urgent needs of citizens in your Ward





www.ichangemycity.com/budget



















Total

Roads

Footpaths

Storm Water Drains Garbage

Public

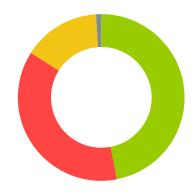
Playgrounds, Parks &

Other Infrastructure & Services Others

		Drains		Amemues	Lakes	& Services		
Percentage (%)								
0.0	0.0	0.0	0.0	0.0	0.0	100.0	0.0	100
Budget 2014-15 (i	n Rs. Crores	)						
0.0	0.0	0.0	0.0	0.0	0.0	6.8	0.0	6.8
Revised estimate	s 2013-14 (ir	Rs. Crores)						
0.0	0.0	0.0	0.0	0.0	0.0	2.9	0.0	2.9



### What is the status of work in your ward budget 2014-15?



3.2 Cr. (47.0%)

#### **Current Works**

What are the new works planned for 14-15?

### 1.0 Cr. (14.7%)

### **Spillover Works**

How many projects from past years remain incomplete?

2.5 Cr. (36.8%)

#### Pending Bills

How much of your budget will go towards paying off bills from last year?


0.1 Cr.<sub>(1.5%)</sub>

### **Unassigned Works**

Where's the status of work for these projects?



### What other funds are there in Budget 2014-15 to develop your Ward?



### Funds for your Zone (48 Wards)







### Funds not assigned to any Ward/AC/Zone (all 198 Wards)





242

<sup>\*</sup> The funds for your AC are those funds which do not have the ward specified but can be assigned to any or all wards in your AC. The same applies for funds in your zone and the city. Speak to your corporator requesting for allocation from these buckets.



www.ichangemycity.com/budget

Area:

5.2 km<sup>2</sup>

\*Inner Ward / Outer Ward :

### **INNER WARD**

\*Inner Wards are mostly BMP Wards.
Outer Wards were newly added to BMP in 2009.

#038 HMT WARD

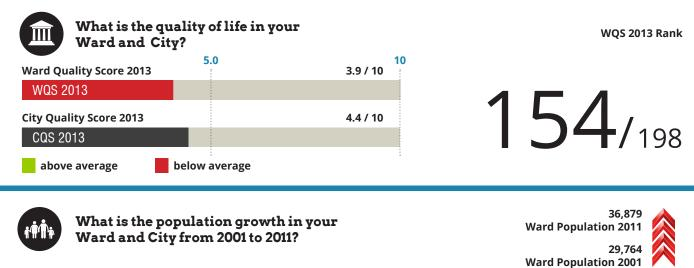
**Smt. Asha Suresh** 

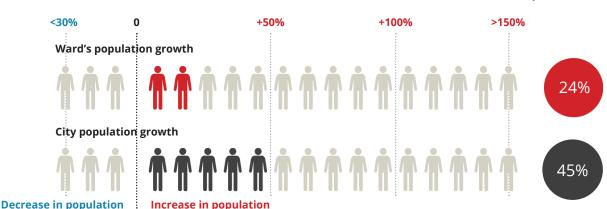
Assembly Constituency (AC):

RAJARAJESHWARI NAGAR

Zone:

**WEST BANGALORE** 







What is your Ward's share in Budget 2014-15?



8.5 Cr.

is your Ward's share in Budget 2014-15



9.8Cr

is the average share of a Ward in Budget 2014-15

Rs.2,314 is allocated to every citizen in your ward



Have you got enough funds for your Ward, compared to what other Wards have got?

Your WQS is below average, your population growth is low and your per capita allocation is high

#### How will you:

- Improve your Ward Quality Score
- Deal with your Ward's population growth
- Meet urgent needs of citizens in your Ward





www.ichangemycity.com/budget



















Total

Roads

Footpaths

Storm

Garbage

Public

Playgrounds,

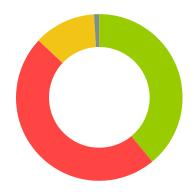
Other

Others

	-	Water Drains		Amenities	Parks & Lakes	Infrastructure & Services		
Percentage (%)								
0.0	0.0	0.0	0.0	0.0	0.0	100.0	0.0	100
Budget 2014-15 (	in Rs. Crore	es)						
0.0	0.0	0.0	0.0	0.0	0.0	8.5	0.0	8.5
Revised estimates 2013-14 (in Rs. Crores)								
0.1	0.0	0.0	0.0	0.0	0.0	3.1	0.0	3.2



### What is the status of work in your ward budget 2014-15?



3.3 Cr. (38.8%)

#### **Current Works**

What are the new works planned for 14-15?

Cr. (11.8%)

### **Spillover Works**

How many projects from past years remain incomplete?

4.1 Cr. (48.2%)

### **Pending Bills**

How much of your budget will go towards paying off bills from last year?


0.1 Cr.<sub>(1.2%)</sub>

### **Unassigned Works**

Where's the status of work for these projects?



### What other funds are there in Budget 2014-15 to develop your Ward?



### Funds for your Zone (48 Wards)







### Funds not assigned to any Ward/AC/Zone (all 198 Wards)





<sup>\*</sup> The funds for your AC are those funds which do not have the ward specified but can be assigned to any or all wards in your AC. The same applies for funds in your zone and the city. Speak to your corporator requesting for allocation from these buckets.



www.ichangemycity.com/budget

Area:

4.0<sub>km<sup>2</sup></sub>

\*Inner Ward / Outer Ward:

### **OUTER WARD**

WQS 2013 Rank

\*Inner Wards are mostly BMP Wards.
Outer Wards were newly added to BMP in 2009.

#039 CHOKKASANDRA

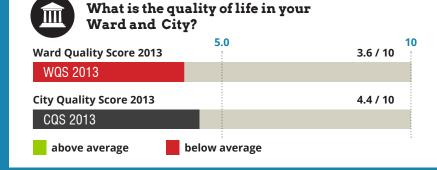
**Sri. M Muniswamy** 

Assembly Constituency (AC):

DASARAHALLI

Zone:

**DASARAHALLI** 



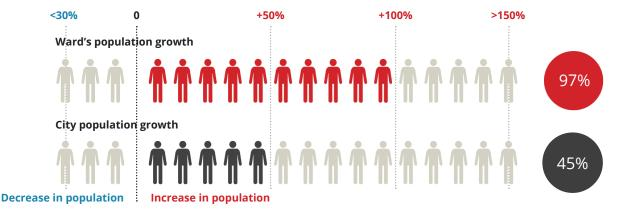
175/198



What is the population growth in your Ward and City from 2001 to 2011?

59,289 Ward Population 2011

30,117 Ward Population 2001





What is your Ward's share in Budget 2014-15?



10.8 Cr.

is your Ward's share in Budget 2014-15



9 8 Cr

is the average share of a Ward in Budget 2014-15

Rs.1,831 is allocated to every citizen in your ward



Have you got enough funds for your Ward, compared to what other Wards have got?

Your WQS is below average, your population growth is high and your per capita allocation is low

How will you:

- Improve your Ward Quality Score
- Deal with your Ward's population growth
- Meet urgent needs of citizens in your Ward





www.ichangemycity.com/budget



















= Total

Roads

Footpaths

Storm
Water
Draine

Garbage

Public

Playgrounds,

Other Infrastructure & Services Others

			Water Drains		Amenities	Parks & Lakes	Infrastructure & Services		
	Percentage (%)								
	0.0	0.0	0.0	0.0	0.0	9.3	90.7	0.0	100
	Budget 2014-15 (	in Rs. Crore	es)						
	0.0	0.0	0.0	0.0	0.0	1.0	9.8	0.0	10.8
Revised estimates 2013-14 (in Rs. Crores)									
	0.0	0.0	0.0	0.0	0.0	0.9	4.4	0.0	5.3



### What is the status of work in your ward budget 2014-15?



4.4 Cr. (40.7%)

### **Current Works**

What are the new works planned for 14-15?

1.6 Cr. (14.8%)

### **Spillover Works**

How many projects from past years remain incomplete?

3.7 Cr. (34.3%)

### **Pending Bills**

How much of your budget will go towards paying off bills from last year?


1.1 Cr. (10.2%)

### **Unassigned Works**

Where's the status of work for these projects?



## What other funds are there in Budget 2014-15 to develop your Ward?



### Funds for your Zone (10 Wards)







### Funds not assigned to any Ward/AC/Zone (all 198 Wards)





242

<sup>\*</sup> The funds for your AC are those funds which do not have the ward specified but can be assigned to any or all wards in your AC. The same applies for funds in your zone and the city. Speak to your corporator requesting for allocation from these buckets.



www.ichangemycity.com/budget

Area:

\*Inner Ward / Outer Ward :

### OUTFR WARD

WQS 2013 Rank

\*Inner Wards are mostly BMP Wards. Outer Wards were newly added to BMP in 2009.

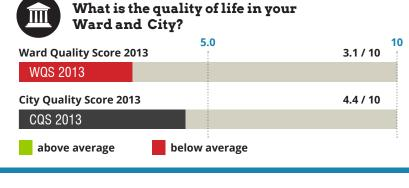
#040 DODDA BIDARAKALLU

**Smt. T A Gayithree** 

Assembly Constituency (AC): YESHWANTHPUR

Zone:

**DASARAHALLI** 

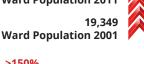


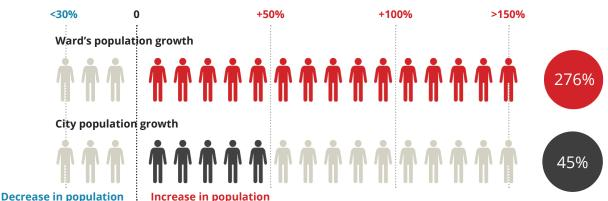
188/198



What is the population growth in your Ward and City from 2001 to 2011?

72 794 **Ward Population 2011** 







What is your Ward's share in Budget 2014-15?



is your Ward's share in **Budget 2014-15** 



is the average share of a Ward in Budget 2014-15

Rs.1,485 is allocated to every citizen in your ward



Have you got enough funds for your Ward, compared to what other Wards have got?

Your WQS is below average, your population growth is high and your per capita allocation is low

#### How will you:

- Improve your Ward Quality Score
- Deal with your Ward's population growth
- Meet urgent needs of citizens in your Ward





www.ichangemycity.com/budget



















= Total

Roads

Footpaths

Storm
Water
Drains

Garbage

Public Amenities

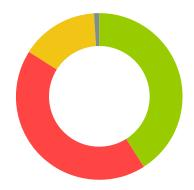
Playgrounds, Parks & Lakes

Other Infrastructure & Services Others

								Percentage (%)
100	0.0	92.6	0.0	0.0	0.0	0.0	0.0	7.4
	Budget 2014-15 (in Rs. Crores)							
10.8	0.0	10.0	0.0	0.0	0.0	0.0	0.0	0.8
Revised estimates 2013-14 (in Rs. Crores)								
7.0	0.0	4.7	0.0	0.0	0.0	0.0	0.0	2.3



### What is the status of work in your ward budget 2014-15?



4.4 Cr. (40.8%)

### **Current Works**

What are the new works planned for 14-15?

1.6 Cr. (14.8%)

### **Spillover Works**

How many projects from past years remain incomplete?

4.7 Cr. (43.5%)

### **Pending Bills**

How much of your budget will go towards paying off bills from last year?

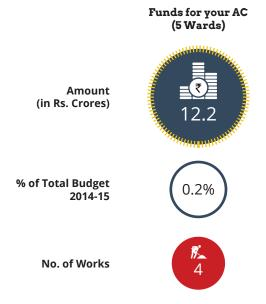
0.1 Cr. (0.9%)

### **Unassigned Works**

Where's the status of work for these projects?



### What other funds are there in Budget 2014-15 to develop your Ward?



### Funds for your Zone (10 Wards)







### Funds not assigned to any Ward/AC/Zone (all 198 Wards)





242

<sup>\*</sup> The funds for your AC are those funds which do not have the ward specified but can be assigned to any or all wards in your AC. The same applies for funds in your zone and the city. Speak to your corporator requesting for allocation from these buckets.



www.ichangemycity.com/budget

Area:

5.6 km²

\*Inner Ward / Outer Ward :

### **OUTER WARD**

WQS 2013 Rank

\*Inner Wards are mostly BMP Wards.
Outer Wards were newly added to BMP in 2009.

#041 PEENYA INDUSTRIAL AREA

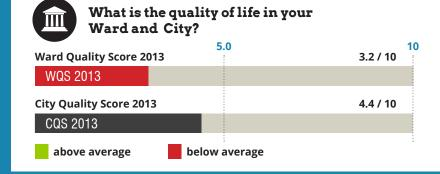
Sri. K L Thimmananjayya

Assembly Constituency (AC):

DASARAHALLI

Zone:

**DASARAHALLI** 



185/198

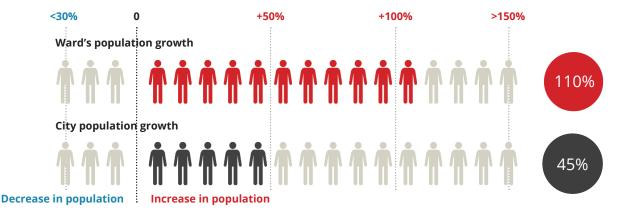


What is the population growth in your Ward and City from 2001 to 2011?

57,814 Ward Population 2011

27,467 Ward Population 2001







What is your Ward's share in Budget 2014-15?



9.8 Cr.

is your Ward's share in Budget 2014-15



9.8Cr

is the average share of a Ward in Budget 2014-15

Rs.1,709 is allocated to every citizen in your ward



Have you got enough funds for your Ward, compared to what other Wards have got?

Your WQS is below average, your population growth is high and your per capita allocation is low

#### How will you:

- Improve your Ward Quality Score
- Deal with your Ward's population growth
- Meet urgent needs of citizens in your Ward





www.ichangemycity.com/budget



















Total

Roads

Footpaths

Storm
Water
Danina

Garbage



Public

Playgrounds, Parks &

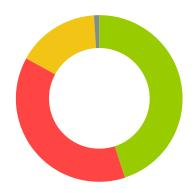
Other

Others

	noud	Tootpatiio	Water Drains	Garbage	Amenities	Parks & Lakes	Infrastructure & Services	Others	
	Percentage (%)								
	0.0	0.0	0.0	0.0	0.0	0.0	100.0	0.0	100
Budget 2014-15 (in Rs. Crores)									
	0.0	0.0	0.0	0.0	0.0	0.0	9.8	0.0	9.8
Revised estimates 2013-14 (in Rs. Crores)									
	0.0	0.0	0.0	0.0	0.0	0.0	4.4	0.0	4.4



### What is the status of work in your ward budget 2014-15?



4.4 Cr. (44.9%)

### **Current Works**

What are the new works planned for 14-15?

1.6 Cr. (16.3%)

### **Spillover Works**

How many projects from past years remain incomplete?

3.7 Cr. (37.8%)

### **Pending Bills**

How much of your budget will go towards paying off bills from last year?


0.1 Cr.<sub>(1.0%)</sub>

### **Unassigned Works**

Where's the status of work for these projects?



### What other funds are there in Budget 2014-15 to develop your Ward?



### Funds for your Zone (10 Wards)







### Funds not assigned to any Ward/AC/Zone (all 198 Wards)





<sup>\*</sup> The funds for your AC are those funds which do not have the ward specified but can be assigned to any or all wards in your AC. The same applies for funds in your zone and the city. Speak to your corporator requesting for allocation from these buckets.



www.ichangemycity.com/budget

Area:

 $\frac{3}{8}$  km<sup>2</sup>

\*Inner Ward / Outer Ward :

### INNER WARD

\*Inner Wards are mostly BMP Wards.
Outer Wards were newly added to BMP in 2009.

#042 LAKSHMI DEVI NAGAR

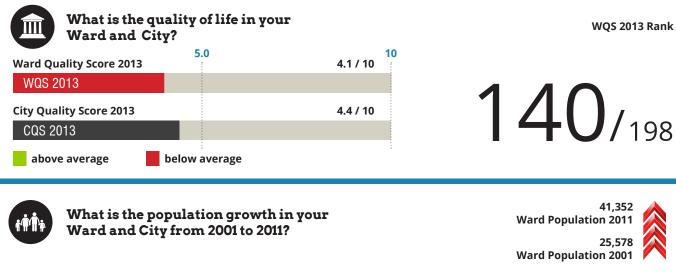
Sri. Thimmaraju

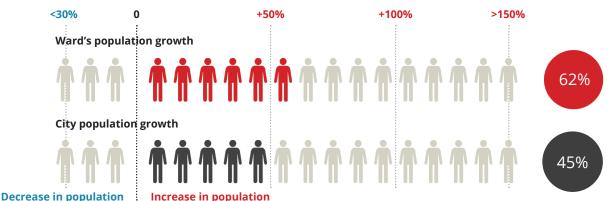
Assembly Constituency (AC):

RAJARAJESHWARI NAGAR

Zone:

**WEST BANGALORE** 







What is your Ward's share in Budget 2014-15?



6.8 Cr

is your Ward's share in Budget 2014-15



9 8 Cr

is the average share of a Ward in Budget 2014-15

Rs.1,653 is allocated to every citizen in your ward



Have you got enough funds for your Ward, compared to what other Wards have got?

Your WQS is below average, your population growth is high and your per capita allocation is low

#### How will you:

- Improve your Ward Quality Score
- Deal with your Ward's population growth
- Meet urgent needs of citizens in your Ward





www.ichangemycity.com/budget



















Total

Roads

Footpaths

Storm Water Drains Garbage

Public Amenities Playgrounds, Parks &

Other Infrastructure & Services Others

		Drains		Amenities	Lakes	& Services		
Percentage (%)								
0.0	0.0	0.0	0.0	0.0	0.0	100.0	0.0	100
Budget 2014-15 (i	n Rs. Crore	s)						
0.0	0.0	0.0	0.0	0.0	0.0	6.8	0.0	6.8
Revised estimate	es 2013-14 (i	in Rs. Crores	<b>;</b> )					
0.0	0.0	0.0	0.0	0.0	0.0	2.9	0.0	2.9



### What is the status of work in your ward budget 2014-15?



3.3 Cr. (48.5%)

### **Current Works**

What are the new works planned for 14-15?

1.0 Cr. (14.7%)

### **Spillover Works**

How many projects from past years remain incomplete?

2.4 Cr. (35.3%)

### **Pending Bills**

How much of your budget will go towards paying off bills from last year?


0.1 Cr.<sub>(1.5%)</sub>

### **Unassigned Works**

Where's the status of work for these projects?



## What other funds are there in Budget 2014-15 to develop your Ward?



### Funds for your Zone (48 Wards)







### Funds not assigned to any Ward/AC/Zone (all 198 Wards)





242

<sup>\*</sup> The funds for your AC are those funds which do not have the ward specified but can be assigned to any or all wards in your AC. The same applies for funds in your zone and the city. Speak to your corporator requesting for allocation from these buckets.



www.ichangemycity.com/budget

Area:

\*Inner Ward / Outer Ward :

### INNER WARD

WQS 2013 Rank

51,200

\*Inner Wards are mostly BMP Wards. Outer Wards were newly added to BMP in 2009.

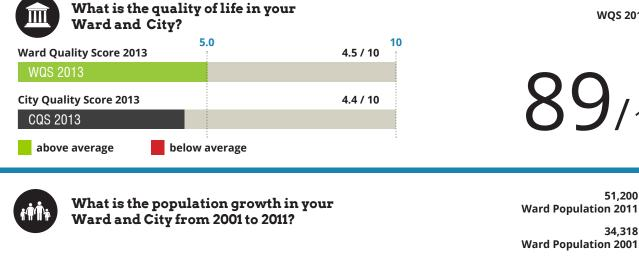
#043 NANDINI LAYOUT

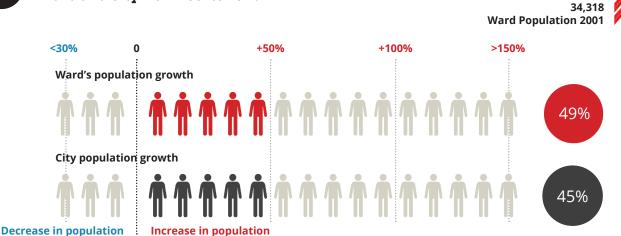
Sri. M Nagaraj

**Assembly Constituency (AC):** 

MAHALAKSHMI LAYOUT

**WEST BANGALORE** 







What is your Ward's share in Budget 2014-15?



is your Ward's share in **Budget 2014-15** 



is the average share of a Ward in Budget 2014-15

Rs.1,387 is allocated to every citizen in your ward



Have you got enough funds for your Ward, compared to what other Wards have got?

Your WQS is above average, your population growth is high and your per capita allocation is low

#### How will you:

- Improve your Ward Quality Score
- Deal with your Ward's population growth
- Meet urgent needs of citizens in your Ward





www.ichangemycity.com/budget



















= Total

100

7.0

Roads

Percentage (%)

0.0

0.0

Budget 2014-15 (in Rs. Crores)

Footpaths

0.0

0.0

Revised estimates 2013-14 (in Rs. Crores)

0.0

Storm
Water
Drains

0.0

0.0

0.0

Garbage

0.0

0.0

0.0

Public Amenities

0.0

0.0

0.0

Playgrounds, Parks & Lakes

0.0

0.0

0.0

Other Infrastructure & Services

100.0

7.0

3.4

Others

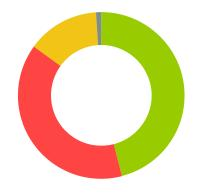
0.0

0.0

0.0

0.0

What is the status of work in your ward budget 2014-15?



3.2 Cr. (45.7%)

#### **Current Works**

What are the new works planned for 14-15?

### 1.0 Cr. (14.3%)

### **Spillover Works**

How many projects from past years remain incomplete?

### 2.7 Cr. (38.6%)

### **Pending Bills**

How much of your budget will go towards paying off bills from last year?


### 0.1 Cr.<sub>(1.4%)</sub>

### **Unassigned Works**

Where's the status of work for these projects?



What other funds are there in Budget 2014-15 to develop your Ward?



### Funds for your Zone (48 Wards)







### Funds not assigned to any Ward/AC/Zone (all 198 Wards)





242

<sup>\*</sup> The funds for your AC are those funds which do not have the ward specified but can be assigned to any or all wards in your AC. The same applies for funds in your zone and the city. Speak to your corporator requesting for allocation from these buckets.



www.ichangemycity.com/budget

Area:

\*Inner Ward / Outer Ward :

### INNER WARD

WQS 2013 Rank

\*Inner Wards are mostly BMP Wards. Outer Wards were newly added to BMP in 2009.

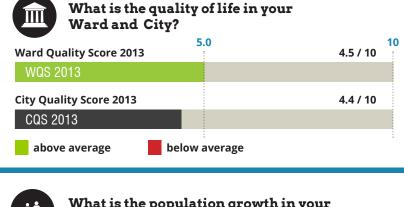
#044 MARAPPANA PALYA

**Smt. Lakshmi** 

Assembly Constituency (AC):

MAHALAKSHMI LAYOUT

**WEST BANGALORE** 



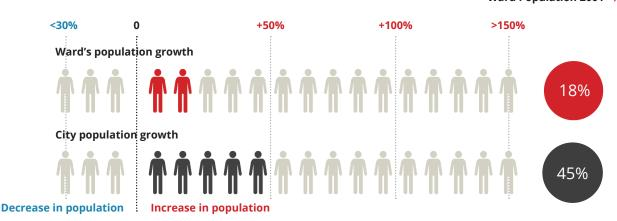


What is the population growth in your Ward and City from 2001 to 2011?

40 212 **Ward Population 2011** 

34,002

Ward Population 2001





What is your Ward's share in Budget 2014-15?



is your Ward's share in **Budget 2014-15** 



is the average share of a Ward in Budget 2014-15

Rs.1,700 is allocated to every citizen in your ward



Have you got enough funds for your Ward, compared to what other Wards have got?

Your WQS is average, your population growth is low and your per capita allocation is low

#### How will you:

- Improve your Ward Quality Score
- Deal with your Ward's population growth
- Meet urgent needs of citizens in your Ward





www.ichangemycity.com/budget



















Total

Footpaths

Storm Water Drains

Garbage

Public Amenities

Playgrounds, Parks & Lakes

Other Infrastructure & Services

Others

			Diams			Lakes	a der vices					
F	Percentage (%)											
	0.0	0.0	0.0	0.0	0.0	0.0	100.0	0.0	100			
Budget 2014-15 (in Rs. Crores)												
	0.0	0.0	0.0	0.0	0.0	0.0	6.8	0.0	6.8			
Revised estimates 2013-14 (in Rs. Crores)												
	0.0	0.0	0.0	0.0	0.0	0.0	2.9	0.0	2.9			



### What is the status of work in your ward budget 2014-15?



## 3.3 Cr. (48.5%)

#### **Current Works**

What are the new works planned for 14-15?

### 1.0 Cr. (14.7%)

### **Spillover Works**

How many projects from past years remain incomplete?

### 2.4 Cr. (35.3%)

### **Pending Bills**

How much of your budget will go towards paying off bills from last year?


### 0.1 Cr.<sub>(1.5%)</sub>

### **Unassigned Works**

Where's the status of work for these projects?



### What other funds are there in Budget 2014-15 to develop your Ward?



### Funds for your Zone (48 Wards)







### Funds not assigned to any Ward/AC/Zone (all 198 Wards)







<sup>\*</sup> The funds for your AC are those funds which do not have the ward specified but can be assigned to any or all wards in your AC. The same applies for funds in your zone and the city. Speak to your corporator requesting for allocation from these buckets.



www.ichangemycity.com/budget

Area:

\*Inner Ward / Outer Ward :

### INNER WARD

WQS 2013 Rank

\*Inner Wards are mostly BMP Wards. Outer Wards were newly added to BMP in 2009.

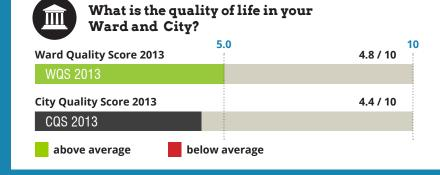
#045 MALLESWARAM

Sri. N Jayapala

**Assembly Constituency (AC):** 

**MALLESHWARAM** 

**WEST BANGALORE** 



56/198

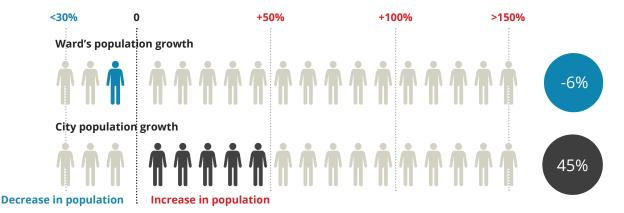


What is the population growth in your Ward and City from 2001 to 2011?

34,196 **Ward Population 2011** 

36,321

Ward Population 2001





What is your Ward's share in Budget 2014-15?



is your Ward's share in **Budget 2014-15** 



is the average share of a Ward in Budget 2014-15

Rs.3,658 is allocated to every citizen in your ward



Have you got enough funds for your Ward, compared to what other Wards have got?

Your WQS is above average, your population growth is low and your per capita allocation is high

#### How will you:

- Improve your Ward Quality Score
- Deal with your Ward's population growth
- Meet urgent needs of citizens in your Ward





www.ichangemycity.com/budget



















Total

Footpaths

Storm

Garbage

Public

Playgrounds,

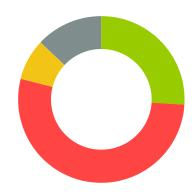
Other

Others

	Nodus	Tootpatilo	Water Drains	Garbage	Amenities	Parks & Lakes	Infrastructure & Services	Cinero			
	Percentage (%)										
	20.8	0.0	0.0	0.0	0.0	11.2	68.0	0.0	100		
Budget 2014-15 (in Rs. Crores)											
	2.6	0.0	0.0	0.0	0.0	1.4	8.5	0.0	12.5		
Revised estimates 2013-14 (in Rs. Crores)											
	2.7	0.0	0.0	0.0	0.0	3.7	3.1	0.0	9.5		



### What is the status of work in your ward budget 2014-15?



3.2 Cr. (25.6%)

#### **Current Works**

What are the new works planned for 14-15?

### Cr. (8.0%)

### **Spillover Works**

How many projects from past years remain incomplete?

## 6.6 Cr. (52.8%)

### **Pending Bills**

How much of your budget will go towards paying off bills from last year?

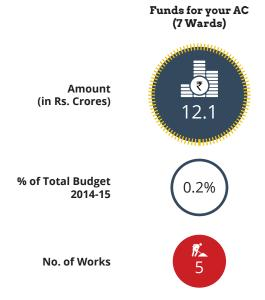
### 1.7 Cr. (13.6%)

### **Unassigned Works**

Where's the status of work for these projects?



### What other funds are there in Budget 2014-15 to develop your Ward?



### Funds for your Zone (48 Wards)







### Funds not assigned to any Ward/AC/Zone (all 198 Wards)





<sup>\*</sup> The funds for your AC are those funds which do not have the ward specified but can be assigned to any or all wards in your AC. The same applies for funds in your zone and the city. Speak to your corporator requesting for allocation from these buckets.



www.ichangemycity.com/budget

Area:

 $0.9_{\rm km^2}$ 

\*Inner Ward / Outer Ward :

### **INNER WARD**

WQS 2013 Rank

\*Inner Wards are mostly BMP Wards. Outer Wards were newly added to BMP in 2009.



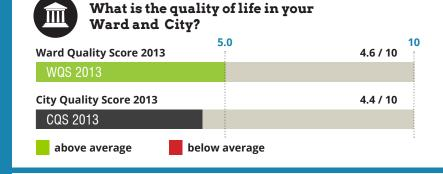
Sri. N Govindraju

**Assembly Constituency (AC):** 

HEBBAL

Zone:

**WEST BANGALORE** 



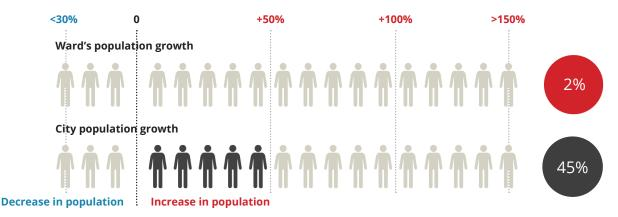
68/198



What is the population growth in your Ward and City from 2001 to 2011?

31,449 Ward Population 2011

30,743 Ward Population 2001





What is your Ward's share in Budget 2014-15?



13.0 cr.

is your Ward's share in Budget 2014-15



9.8Cr

is the average share of a Ward in Budget 2014-15

Rs.4,150 is allocated to every citizen in your ward



Have you got enough funds for your Ward, compared to what other Wards have got?

Your WQS is above average, your population growth is low and your per capita allocation is high

#### How will you:

- Improve your Ward Quality Score
- Deal with your Ward's population growth
- Meet urgent needs of citizens in your Ward







www.ichangemycity.com/budget



















= Total

Roads

Footpaths

Storm Water Drains Garbage

Public Amenities Playgrounds, Parks & Lakes

Other Infrastructure & Services Others

								Percentage (%)				
100	0.0	57.7	11.5	0.0	0.0	0.0	0.0	30.8				
	Budget 2014-15 (in Rs. Crores)											
13.0	0.0	7.5	1.5	0.0	0.0	0.0	0.0	4.0				
					)	in Rs. Crores	tes 2013-14 (	Revised estima				
2.9	0.0	2.9	0.0	0.0	0.0	0.0	0.0	0.0				



### What is the status of work in your ward budget 2014-15?



3.3 Cr. (25.4%)

#### **Current Works**

What are the new works planned for 14-15?

1.0 Cr. (7.7%)

### **Spillover Works**

How many projects from past years remain incomplete?

2.4 Cr. (18.4%)

### **Pending Bills**

How much of your budget will go towards paying off bills from last year?


6.3 Cr. (48.5%)

### **Unassigned Works**

Where's the status of work for these projects?



## What other funds are there in Budget 2014-15 to develop your Ward?



### Funds for your Zone (48 Wards)







### Funds not assigned to any Ward/AC/Zone (all 198 Wards)





242

<sup>\*</sup> The funds for your AC are those funds which do not have the ward specified but can be assigned to any or all wards in your AC. The same applies for funds in your zone and the city. Speak to your corporator requesting for allocation from these buckets.



www.ichangemycity.com/budget

Area:

1 4 km²

\*Inner Ward / Outer Ward :

### INNER WARD

WQS 2013 Rank

\*Inner Wards are mostly BMP Wards.
Outer Wards were newly added to BMP in 2009.

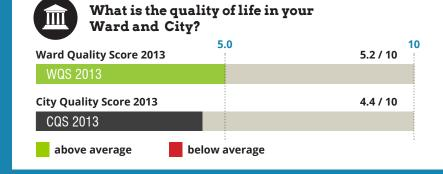
#047 DEVARA JEEVANAHALLI

Sri. R Sampath Raj

Assembly Constituency (AC): PULAKESHINAGAR

Zone:

**EAST BANGALORE** 



18/198



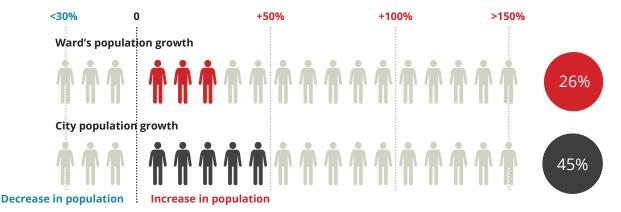
What is the population growth in your Ward and City from 2001 to 2011?

42,135 Ward Population 2011

33,483

Ward Population 2001







What is your Ward's share in Budget 2014-15?



15.8 Cr.

is your Ward's share in Budget 2014-15



9.8Cr

is the average share of a Ward in Budget 2014-15

Rs.3,758 is allocated to every citizen in your ward



Have you got enough funds for your Ward, compared to what other Wards have got?

Your WQS is above average, your population growth is low and your per capita allocation is high

#### How will you:

- Improve your Ward Quality Score
- Deal with your Ward's population growth
- Meet urgent needs of citizens in your Ward







www.ichangemycity.com/budget



















= Total

Roads

Footpaths

Storm
Water
Drains

Garbage

Public Amenities Playgrounds, Parks &

Other Infrastructure & Services Others

			Drains			Lakes	& Services						
P	ercentage (%)												
	25.3	0.0	0.0	0.0	0.0	0.0	74.7	0.0	100				
В	Budget 2014-15 (in Rs. Crores)												
	4.0	0.0	0.0	0.0	0.0	0.0	11.8	0.0	15.8				
R	Revised estimates 2013-14 (in Rs. Crores)												
	0.0	0.0	0.0	0.0	0.0	0.0	3.0	0.0	3.0				



### What is the status of work in your ward budget 2014-15?



4.8 Cr. (30.4%)

### **Current Works**

What are the new works planned for 14-15?

4.5 Cr. (28.5%)

### **Spillover Works**

How many projects from past years remain incomplete?

2.4 Cr. (15.2%)

### **Pending Bills**

How much of your budget will go towards paying off bills from last year?


4.1 Cr. (25.9%)

### **Unassigned Works**

Where's the status of work for these projects?



## What other funds are there in Budget 2014-15 to develop your Ward?



### Funds for your Zone (35 Wards)







### Funds not assigned to any Ward/AC/Zone (all 198 Wards)







<sup>\*</sup> The funds for your AC are those funds which do not have the ward specified but can be assigned to any or all wards in your AC. The same applies for funds in your zone and the city. Speak to your corporator requesting for allocation from these buckets.



www.ichangemycity.com/budget

Area:

\*Inner Ward / Outer Ward :

### INNER WARD

WQS 2013 Rank

\*Inner Wards are mostly BMP Wards. Outer Wards were newly added to BMP in 2009.

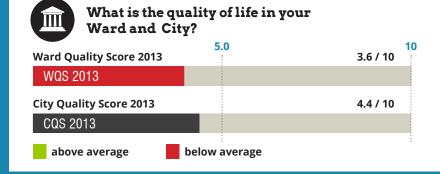
#048 MUNESHWARA NAGAR

Smt. S Kriyaa Shylaja

Assembly Constituency (AC): PULAKESHINAGAR

Zone:

EAST BANGALORE



**174**/<sub>198</sub>



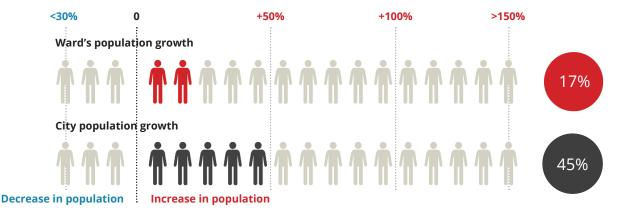
What is the population growth in your Ward and City from 2001 to 2011?

35 814 **Ward Population 2011** 

30,508

Ward Population 2001







What is your Ward's share in Budget 2014-15?



is your Ward's share in **Budget 2014-15** 



is the average share of a Ward in Budget 2014-15

Rs.1,908 is allocated to every citizen in your ward



Have you got enough funds for your Ward, compared to what other Wards have got?

Your WQS is below average, your population growth is low and your per capita allocation is low

#### How will you:

- Improve your Ward Quality Score
- Deal with your Ward's population growth
- Meet urgent needs of citizens in your Ward





www.ichangemycity.com/budget



















= Total

Roads

Footpaths

Storm
Water
Draine

Garbage

Public Amenities

Playgrounds, Parks &

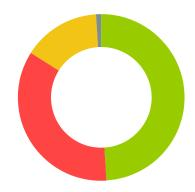
Other Infrastructure & Services

Others

			Drains			Lakes	& Services				
	Percentage (%)										
	0.0	0.0	0.0	0.0	0.0	0.0	100.0	0.0	100		
Budget 2014-15 (in Rs. Crores)											
	0.0	0.0	0.0	0.0	0.0	0.0	6.8	0.0	6.8		
Revised estimates 2013-14 (in Rs. Crores)											
	0.0	0.0	0.0	0.0	0.0	0.0	2.9	0.0	2.9		



### What is the status of work in your ward budget 2014-15?



3.3 Cr. (48.5%)

### **Current Works**

What are the new works planned for 14-15?

1.0 Cr. (14.7%)

### **Spillover Works**

How many projects from past years remain incomplete?

2.4 Cr. (35.3%)

### **Pending Bills**

How much of your budget will go towards paying off bills from last year?


0.1 Cr.<sub>(1.5%)</sub>

### **Unassigned Works**

Where's the status of work for these projects?



### What other funds are there in Budget 2014-15 to develop your Ward?



### Funds for your Zone (35 Wards)







### Funds not assigned to any Ward/AC/Zone (all 198 Wards)





242

<sup>\*</sup> The funds for your AC are those funds which do not have the ward specified but can be assigned to any or all wards in your AC. The same applies for funds in your zone and the city. Speak to your corporator requesting for allocation from these buckets.



www.ichangemycity.com/budget

Area:

 $0.9_{\rm km^2}$ 

\*Inner Ward / Outer Ward:

### **OUTER WARD**

\*Inner Wards are mostly BMP Wards.
Outer Wards were newly added to BMP in 2009.

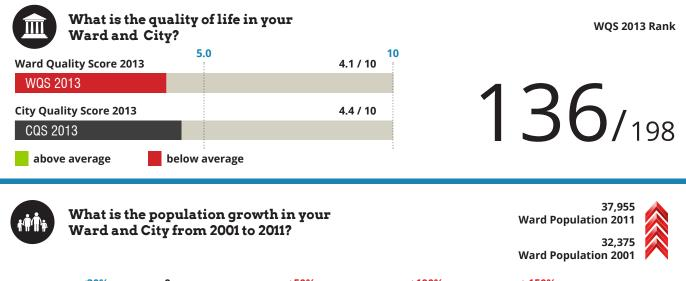
#049 LINGARAJAPURA

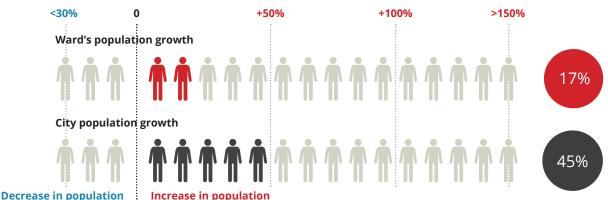
Smt. Lavanya Ganesh Reddy

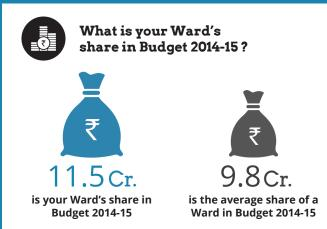
Assembly Constituency (AC): SARVAGNA NAGAR

Zone:

**BYATARAYANAPURA** 







Rs.3,050 is allocated to every citizen in your ward



## Have you got enough funds for your Ward, compared to what other Wards have got?

Your WQS is below average, your population growth is low and your per capita allocation is high

#### How will you:

- Improve your Ward Quality Score
- Deal with your Ward's population growth
- Meet urgent needs of citizens in your Ward







www.ichangemycity.com/budget



















= Total

Roads

Footpaths

Storm Water Garbage

Public Amenities

Playgrounds, Parks &

Other Infrastructure & Services Others

			Drains			Lakes	& Services					
F	Percentage (%)											
	0.0	0.0	0.0	0.0	0.0	0.0	100.0	0.0	100			
ı	Budget 2014-15 (in Rs. Crores)											
	0.0	0.0	0.0	0.0	0.0	0.0	11.5	0.0	11.5			
Revised estimates 2013-14 (in Rs. Crores)												
	0.0	0.0	0.0	0.0	0.0	0.0	4.7	0.0	4.7			



### What is the status of work in your ward budget 2014-15?



4.4 Cr. (38.3%)

### **Current Works**

What are the new works planned for 14-15?

1.6 Cr. (13.9%)

### **Spillover Works**

How many projects from past years remain incomplete?

5.4 Cr. (46.9%)

#### Pending Bills

How much of your budget will go towards paying off bills from last year?


0.1 Cr. (0.9%)

### **Unassigned Works**

Where's the status of work for these projects?



### What other funds are there in Budget 2014-15 to develop your Ward?



### Funds for your Zone (14 Wards)







### Funds not assigned to any Ward/AC/Zone (all 198 Wards)







<sup>\*</sup> The funds for your AC are those funds which do not have the ward specified but can be assigned to any or all wards in your AC. The same applies for funds in your zone and the city. Speak to your corporator requesting for allocation from these buckets.



www.ichangemycity.com/budget

Area:

\*Inner Ward / Outer Ward :

### INNFR WARD

WQS 2013 Rank

\*Inner Wards are mostly BMP Wards. Outer Wards were newly added to BMP in 2009.

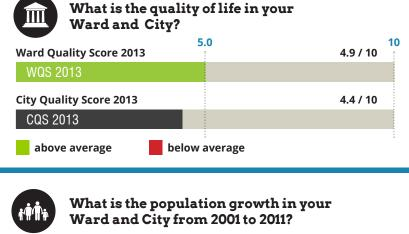
#050 BENNIGANAHALLI

Sri. N Dayanand

Assembly Constituency (AC): C V RAMAN NAGAR

Zone:

EAST BANGALORE

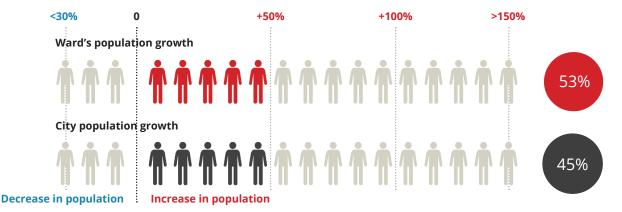




49 094 **Ward Population 2011** 

31,985 **Ward Population 2001** 







What is your Ward's share in Budget 2014-15?



is your Ward's share in **Budget 2014-15** 



is the average share of a Ward in Budget 2014-15

Rs.1,446 is allocated to every citizen in your ward



Have you got enough funds for your Ward, compared to what other Wards have got?

Your WQS is above average, your population growth is high and your per capita allocation is low

#### How will you:

- Improve your Ward Quality Score
- Deal with your Ward's population growth
- Meet urgent needs of citizens in your Ward







www.ichangemycity.com/budget





















= Total

Footpaths

Storm Water Drains

Garbage

Public

Amenities

Playgrounds, Parks & Lakes

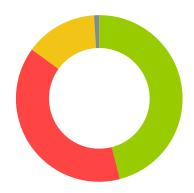
Other Infrastructure & Services

Others

Pe	rcentage (%)										
	0.0	0.0	0.0	0.0	0.0	0.0	100.0	0.0	100		
Budget 2014-15 (in Rs. Crores)											
	0.0	0.0	0.0	0.0	0.0	0.0	7.0	0.0	7.0		
Revised estimates 2013-14 (in Rs. Crores)											
	0.0	0.0	0.0	0.0	0.0	0.0	3.4	0.0	3.4		



### What is the status of work in your ward budget 2014-15?



3.2 Cr. (45.7%)

#### **Current Works**

What are the new works planned for 14-15?

1.0 Cr. (14.3%)

### **Spillover Works**

How many projects from past years remain incomplete?

2.7 Cr. (38.6%)

### **Pending Bills**

How much of your budget will go towards paying off bills from last year?


0.1 Cr.<sub>(1.4%)</sub>

### **Unassigned Works**

Where's the status of work for these projects?



### What other funds are there in Budget 2014-15 to develop your Ward?



### Funds for your Zone (35 Wards)







### Funds not assigned to any Ward/AC/Zone (all 198 Wards)







<sup>\*</sup> The funds for your AC are those funds which do not have the ward specified but can be assigned to any or all wards in your AC. The same applies for funds in your zone and the city. Speak to your corporator requesting for allocation from these buckets.



www.ichangemycity.com/budget

Area:

 $7.1_{\rm km^2}$ 

\*Inner Ward / Outer Ward:

### **OUTER WARD**

WQS 2013 Rank

\*Inner Wards are mostly BMP Wards.
Outer Wards were newly added to BMP in 2009.

### #051 VIJNANAPURA

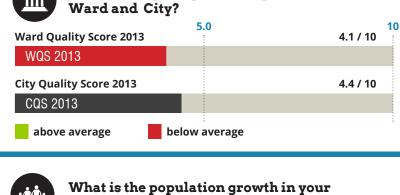
Sri. P. Sugumaran

**Assembly Constituency (AC):** 

K R PURAM

Zone:

MAHADEVAPURA



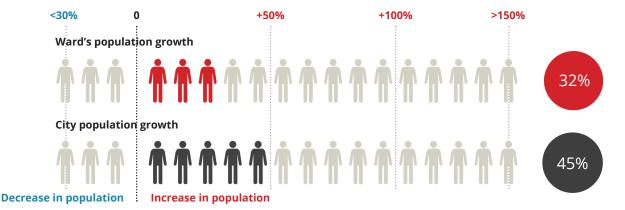
What is the quality of life in your

138/198



What is the population growth in your Ward and City from 2001 to 2011? 46,159 Ward Population 2011

35,087 Ward Population 2001





What is your Ward's share in Budget 2014-15?



9.8 Cr.

is your Ward's share in Budget 2014-15



9 8 Cr

is the average share of a Ward in Budget 2014-15

Rs.2,140 is allocated to every citizen in your ward



Have you got enough funds for your Ward, compared to what other Wards have got?

Your WQS is below average, your population growth is low and your per capita allocation is low

#### How will you:

- Improve your Ward Quality Score
- Deal with your Ward's population growth
- Meet urgent needs of citizens in your Ward





www.ichangemycity.com/budget



















Total

Footpaths

Storm

Garbage

Public

Playgrounds, Parks &

Other

Others

	noud	Tootpatilo	Water Drains	Garbage	Amenities	Parks & Lakes	Infrastructure & Services	Cinero	
	Percentage (%)								
	0.0	0.0	0.0	0.0	0.0	0.0	100.0	0.0	100
Budget 2014-15 (in Rs. Crores)									
	0.0	0.0	0.0	0.0	0.0	0.0	9.8	0.0	9.8
Revised estimates 2013-14 (in Rs. Crores)									
	10.5	0.0	0.0	0.0	0.0	0.0	4.4	0.0	14.9



### What is the status of work in your ward budget 2014-15?



### 4.4 Cr. (44.9%)

### **Current Works**

What are the new works planned for 14-15?

### 1.6 Cr. (16.3%)

### **Spillover Works**

How many projects from past years remain incomplete?

### 3.7 Cr. (37.8%)

### **Pending Bills**

How much of your budget will go towards paying off bills from last year?


### 0.1 Cr.<sub>(1.0%)</sub>

### **Unassigned Works**

Where's the status of work for these projects?



### What other funds are there in Budget 2014-15 to develop your Ward?



### Funds for your Zone (15 Wards)







### Funds not assigned to any Ward/AC/Zone (all 198 Wards)







<sup>\*</sup> The funds for your AC are those funds which do not have the ward specified but can be assigned to any or all wards in your AC. The same applies for funds in your zone and the city. Speak to your corporator requesting for allocation from these buckets.



www.ichangemycity.com/budget

Area:

\*Inner Ward / Outer Ward :

### OUTFR WARD

WQS 2013 Rank

\*Inner Wards are mostly BMP Wards. Outer Wards were newly added to BMP in 2009.

#052 K R PURAM

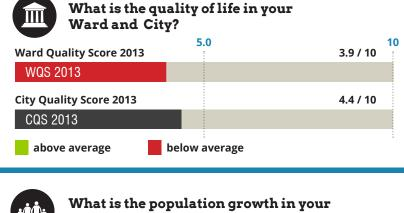
Sri. N Veeranna

Assembly Constituency (AC):

K R PURAM

Zone:

**MAHADEVAPURA** 



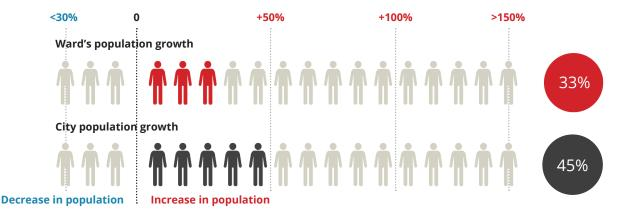
153/198



Ward and City from 2001 to 2011?

35 168 **Ward Population 2011** 

26,485 Ward Population 2001





What is your Ward's share in Budget 2014-15?



is your Ward's share in **Budget 2014-15** 



is the average share of a Ward in Budget 2014-15

Rs.2,955 is allocated to every citizen in your ward



Have you got enough funds for your Ward, compared to what other Wards have got?

Your WQS is below average, your population growth is low and your per capita allocation is high

#### How will you:

- Improve your Ward Quality Score
- Deal with your Ward's population growth
- Meet urgent needs of citizens in your Ward







www.ichangemycity.com/budget























Roads

Percentage (%)

0.0

Footpaths

0.0

Storm Water Drains

0.0

Garbage

Public Amenities

Playgrounds, Parks & Lakes

2.9

Other Infrastructure & Services

97.1

Others

(	J.U	0.0		
Davisasi	:	2042	4 4	

Budget 2014-15 (in Rs. Crores)

0.0

0.0

0.0

0.0

0.0

0.3

10.0

0.0

0.0

0.0

10.3

100

Revised estimates 2013-14 (in Rs. Crores)

0.3

0.0

0.0

0.0

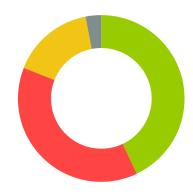
0.0

0.1

5.9



### What is the status of work in your ward budget 2014-15?



4.4 Cr. (42.7%)

### **Current Works**

What are the new works planned for 14-15?

1.6 Cr. (15.5%)

### **Spillover Works**

How many projects from past years remain incomplete?

3.9 Cr. (37.9%)

How much of your budget will go towards paying off bills from last year?

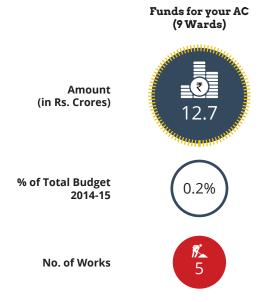
0.4 Cr. (3.9%)

### **Unassigned Works**

Where's the status of work for these projects?



### What other funds are there in Budget 2014-15 to develop your Ward?



### Funds for your Zone (15 Wards)







### Funds not assigned to any Ward/AC/Zone (all 198 Wards)







<sup>\*</sup> The funds for your AC are those funds which do not have the ward specified but can be assigned to any or all wards in your AC. The same applies for funds in your zone and the city. Speak to your corporator requesting for allocation from these buckets.



www.ichangemycity.com/budget

Area:

6.3 km²

\*Inner Ward / Outer Ward :

### **OUTER WARD**

\*Inner Wards are mostly BMP Wards.
Outer Wards were newly added to BMP in 2009.

#053 BASAVANAPURA

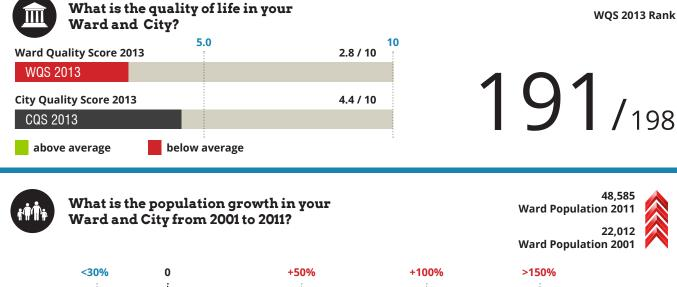
**Smt. K Poornima** 

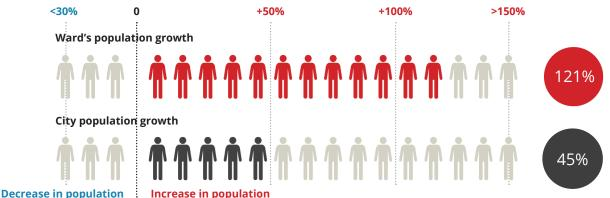
**Assembly Constituency (AC):** 

K R PURAM

Zone:

MAHADEVAPURA







What is your Ward's share in Budget 2014-15?



11.4 Cr.

is your Ward's share in Budget 2014-15



9.8Cr

is the average share of a Ward in Budget 2014-15

Rs.2,362 is allocated to every citizen in your ward



Have you got enough funds for your Ward, compared to what other Wards have got?

Your WQS is below average, your population growth is high and your per capita allocation is high

#### How will you:

- Improve your Ward Quality Score
- Deal with your Ward's population growth
- Meet urgent needs of citizens in your Ward





www.ichangemycity.com/budget



















Total

Roads

Footpaths

Storm

Garbage

Public

Playgrounds,

Other

Others

			Water Drains		Amenities	Parks & Lakes	Infrastructure & Services		
	Percentage (%)								
	0.9	0.0	0.0	0.0	0.0	13.1	86.0	0.0	100
Budget 2014-15 (in Rs. Crores)									
	0.1	0.0	0.0	0.0	0.0	1.5	9.8	0.0	11.4
Revised estimates 2013-14 (in Rs. Crores)									
	0.0	0.0	0.0	0.0	0.1	0.0	4.4	0.0	4.5



### What is the status of work in your ward budget 2014-15?



5.9 Cr. (51.8%)

What are the new works planned for 14-15?

1.6 Cr. (14.0%)

### **Spillover Works**

How many projects from past years remain incomplete?

3.8 Cr. (33.3%)

### **Pending Bills**

How much of your budget will go towards paying off bills from last year?

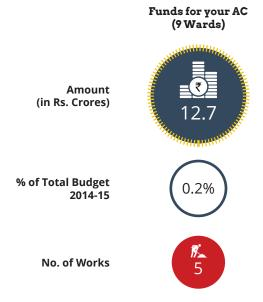
0.1 Cr. (0.9%)

### **Unassigned Works**

Where's the status of work for these projects?



### What other funds are there in Budget 2014-15 to develop your Ward?



### Funds for your Zone (15 Wards)





### Funds not assigned to any Ward/AC/Zone (all 198 Wards)





<sup>\*</sup> The funds for your AC are those funds which do not have the ward specified but can be assigned to any or all wards in your AC. The same applies for funds in your zone and the city. Speak to your corporator requesting for allocation from these buckets.



www.ichangemycity.com/budget

Area:

 $15.3_{\rm km^2}$ 

\*Inner Ward / Outer Ward :

### **OUTER WARD**

WQS 2013 Rank

\*Inner Wards are mostly BMP Wards.
Outer Wards were newly added to BMP in 2009.

#054 HUDI Sri. B A Basavaraju

Assembly Constituency (AC): MAHADEVAPURA
Zone:

**MAHADEVAPURA** 

What is the quality of life in your Ward and City?

5.0

Ward Quality Score 2013

City Quality Score 2013

CQS 2013

above average

below average

172/198

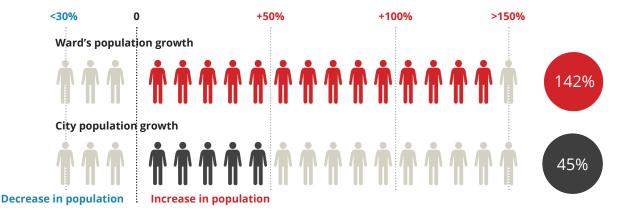


What is the population growth in your Ward and City from 2001 to 2011?

50,191 Ward Population 2011

20,700 Ward Population 2001







What is your Ward's share in Budget 2014-15?



12.1 Cr.

is your Ward's share in Budget 2014-15



9 8 Cr

is the average share of a Ward in Budget 2014-15

Rs.2,424 is allocated to every citizen in your ward



Have you got enough funds for your Ward, compared to what other Wards have got?

Your WQS is below average, your population growth is high and your per capita allocation is high

How will you:

- Improve your Ward Quality Score
- Deal with your Ward's population growth
- Meet urgent needs of citizens in your Ward





www.ichangemycity.com/budget





















Total

Roads

Percentage (%)

11.6

Footpaths

0.0

Storm Water Drains

0.0

Garbage

0.0

Public Amenities Playgrounds, Parks & Lakes

7.4

Other Infrastructure & Services

81.0

Others

0.0

Budget 2014-15	(in Rs. Crores)
1.4	0.0

0.0 0.0

0.0

0.0

0.9

9.8

0.0

0.0

12.1

100

Revised estimates 2013-14 (in Rs. Crores)

0.2 0.0

0.0

0.0

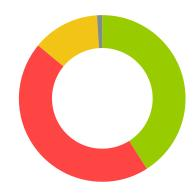
0.0

0.3

4.4



### What is the status of work in your ward budget 2014-15?



4.9 Cr. (40.5%)

What are the new works planned for 14-15?

1.6 Cr. (13.2%)

### **Spillover Works**

How many projects from past years remain incomplete?

5.5 Cr. (45.5%)

How much of your budget will go towards paying off bills from last year?


0.1 Cr. (0.8%)

### **Unassigned Works**

Where's the status of work for these projects?



### What other funds are there in Budget 2014-15 to develop your Ward?



### Funds for your Zone (15 Wards)







### Funds not assigned to any Ward/AC/Zone (all 198 Wards)







<sup>\*</sup> The funds for your AC are those funds which do not have the ward specified but can be assigned to any or all wards in your AC. The same applies for funds in your zone and the city. Speak to your corporator requesting for allocation from these buckets.



www.ichangemycity.com/budget

Area:

\*Inner Ward / Outer Ward :

#### OUTFR WARD

WQS 2013 Rank

33 946

22,057

\*Inner Wards are mostly BMP Wards. Outer Wards were newly added to BMP in 2009.

#055 DEVASANDRA

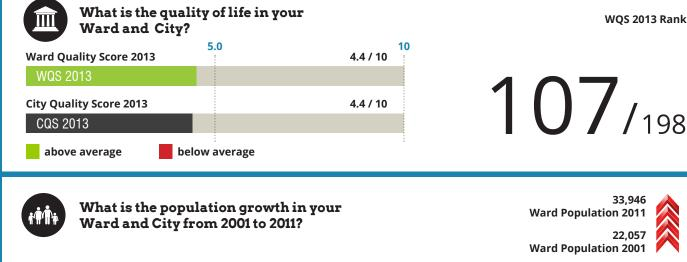
Smt. R Manjula Devi

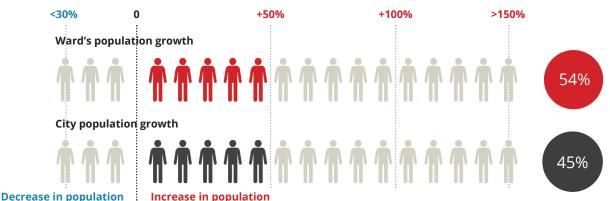
Assembly Constituency (AC):

K R PURAM

Zone:

MAHADEVAPURA







What is your Ward's share in Budget 2014-15?



is your Ward's share in **Budget 2014-15** 



is the average share of a Ward in Budget 2014-15

Rs.2,910 is allocated to every citizen in your ward



Have you got enough funds for your Ward, compared to what other Wards have got?

Your WQS is average, your population growth is high and your per capita allocation is high

#### How will you:

- Improve your Ward Quality Score
- Deal with your Ward's population growth
- Meet urgent needs of citizens in your Ward





www.ichangemycity.com/budget











0.0

0.0

0.0











= Total

100

9.8

Roads

Percentage (%)

0.0

0.0

0.0

Budget 2014-15 (in Rs. Crores)

Footpaths

0.0

0.0

Revised estimates 2013-14 (in Rs. Crores)

0.0

Storm Water Drains

0.0

0.0

0.0

Garbage

Public Amenities

0.0

0.0

0.0

Playgrounds, Parks & Lakes

0.0

0.0

0.0

Other Infrastructure & Services

100.0

9.8

4.4

Others

0.0

0.0

0.0

_	_	_	

## What is the status of work in your ward budget 2014-15?



4.4 Cr. (44.9%)

#### **Current Works**

What are the new works planned for 14-15?

## 1.6 Cr. (16.3%)

#### **Spillover Works**

How many projects from past years remain incomplete?

## 3.7 Cr. (37.8%)

#### **Pending Bills**

How much of your budget will go towards paying off bills from last year?


## 0.1 Cr.<sub>(1.0%)</sub>

#### **Unassigned Works**

Where's the status of work for these projects?



## What other funds are there in Budget 2014-15 to develop your Ward?



## Funds for your Zone (15 Wards)







## Funds not assigned to any Ward/AC/Zone (all 198 Wards)





242

<sup>\*</sup> The funds for your AC are those funds which do not have the ward specified but can be assigned to any or all wards in your AC. The same applies for funds in your zone and the city. Speak to your corporator requesting for allocation from these buckets.



www.ichangemycity.com/budget

Area:

\*Inner Ward / Outer Ward :

#### OUTFR WARD

WQS 2013 Rank

\*Inner Wards are mostly BMP Wards. Outer Wards were newly added to BMP in 2009.

**#056 A NARAYANAPURA** 

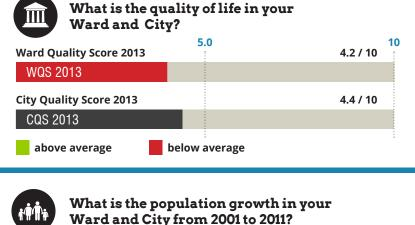
Sri. S S Prasad

Assembly Constituency (AC):

K R PURAM

Zone:

MAHADEVAPURA

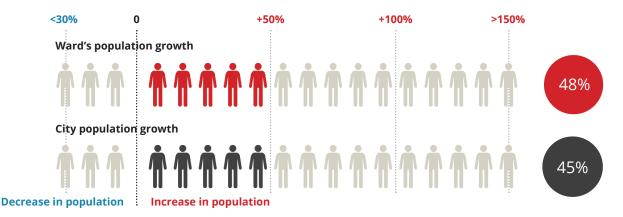


 $130/_{198}$ 



43 443 **Ward Population 2011** 

29,420 Ward Population 2001





What is your Ward's share in Budget 2014-15?



is your Ward's share in **Budget 2014-15** 



is the average share of a Ward in Budget 2014-15

Rs.2,492 is allocated to every citizen in your ward



Have you got enough funds for your Ward, compared to what other Wards have got?

Your WQS is below average, your population growth is high and your per capita allocation is high

How will you:

- Improve your Ward Quality Score
- Deal with your Ward's population growth
- Meet urgent needs of citizens in your Ward







www.ichangemycity.com/budget



















Total

Roads

Percentage (%)

9.3

1.0

Footpaths

Storm Water Drains

0.0

Garbage

Public Amenities

Playgrounds, Parks & Lakes

Other Infrastructure & Services

Others

Revised estimates
0.5

0.0

0.0

0.0

0.0

0.0

0.0

0.0

0.0

0.0

9.8

90.7

0.0

0.0

10.8

100

s 2013-14 (in Rs. Crores)

Budget 2014-15 (in Rs. Crores)

0.0

0.0

0.0

0.0

0.0

4.4

0.0



#### What is the status of work in your ward budget 2014-15?



4.4 Cr. (40.8%)

#### **Current Works**

What are the new works planned for 14-15?

1.6 Cr. (14.8%)

#### **Spillover Works**

How many projects from past years remain incomplete?

4.7 Cr. (43.5%)

#### **Pending Bills**

How much of your budget will go towards paying off bills from last year?


0.1 Cr. (0.9%)

#### **Unassigned Works**

Where's the status of work for these projects?



#### What other funds are there in Budget 2014-15 to develop your Ward?



#### Funds for your Zone (15 Wards)













<sup>\*</sup> The funds for your AC are those funds which do not have the ward specified but can be assigned to any or all wards in your AC. The same applies for funds in your zone and the city. Speak to your corporator requesting for allocation from these buckets.



www.ichangemycity.com/budget

Area:

3.6 km²

\*Inner Ward / Outer Ward :

#### INNER WARD

\*Inner Wards are mostly BMP Wards.
Outer Wards were newly added to BMP in 2009.

#057 C V RAMAN NAGAR

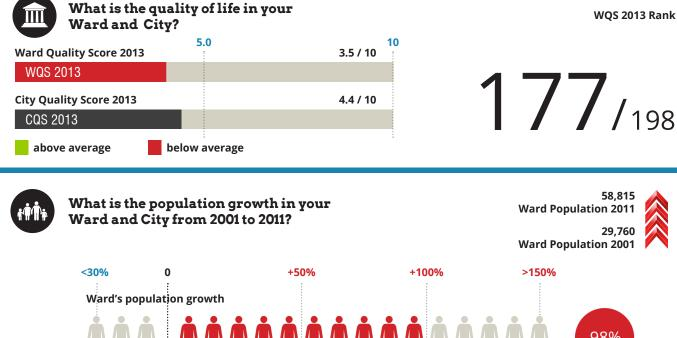
Sri. M Krishnappa

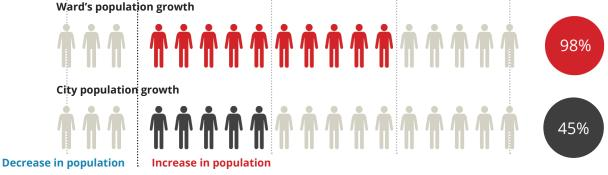
Assembly Constituency (AC):

C V RAMAN NAGAR

Zone:

EAST BANGALORE







What is your Ward's share in Budget 2014-15?



6.8Cr

is your Ward's share in Budget 2014-15



9 8 Cr

is the average share of a Ward in Budget 2014-15

Rs.1,162 is allocated to every citizen in your ward



Have you got enough funds for your Ward, compared to what other Wards have got?

Your WQS is below average, your population growth is high and your per capita allocation is low

#### How will you:

- Improve your Ward Quality Score
- Deal with your Ward's population growth
- Meet urgent needs of citizens in your Ward





www.ichangemycity.com/budget











Public

Amenities

0.0









Total

Roads

Percentage (%)

0.0

0.0

Footpaths

0.0

Storm Water Drains

0.0

Garbage

Playgrounds, Parks & Lakes

Other Infrastructure & Services

Others

Revised estimat	es 201
0.0	Λ

0.0

0.0

0.0

0.0

0.0

0.0

0.0

6.8

100.0

0.0

0.0

6.8

100

13-14 (in Rs. Crores)

Budget 2014-15 (in Rs. Crores)

0.0

0.0

0.0

0.0

0.0

2.9

0.0



#### What is the status of work in your ward budget 2014-15?



3.3 Cr. (48.5%)

What are the new works planned for 14-15?

(14.7%)

#### **Spillover Works**

How many projects from past years remain incomplete?

2.4 Cr. (35.3%)

#### **Pending Bills**

How much of your budget will go towards paying off bills from last year?


0.1 Cr.<sub>(1.5%)</sub>

#### **Unassigned Works**

Where's the status of work for these projects?



#### What other funds are there in Budget 2014-15 to develop your Ward?



#### Funds for your Zone (35 Wards)













<sup>\*</sup> The funds for your AC are those funds which do not have the ward specified but can be assigned to any or all wards in your AC. The same applies for funds in your zone and the city. Speak to your corporator requesting for allocation from these buckets.



www.ichangemycity.com/budget

Area:

\*Inner Ward / Outer Ward :

#### INNER WARD

WQS 2013 Rank

\*Inner Wards are mostly BMP Wards. Outer Wards were newly added to BMP in 2009.

**#058 NEW TIPPASANDARA** 

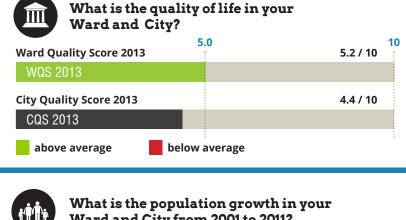
**Smt. Sumithra** 

Assembly Constituency (AC):

C V RAMAN NAGAR

Zone:

EAST BANGALORE



2()/198




Ward and City from 2001 to 2011?

43 983 **Ward Population 2011** 

34,577

**Ward Population 2001** 







What is your Ward's share in Budget 2014-15?



is your Ward's share in **Budget 2014-15** 



is the average share of a Ward in Budget 2014-15

Rs.1,633 is allocated to every citizen in your ward



Have you got enough funds for your Ward, compared to what other Wards have got?

Your WQS is above average, your population growth is low and your per capita allocation is low

#### How will you:

- Improve your Ward Quality Score
- Deal with your Ward's population growth
- Meet urgent needs of citizens in your Ward







www.ichangemycity.com/budget





















Footpaths

Storm Water Drains

Garbage

Public Amenities

Playgrounds, Parks &

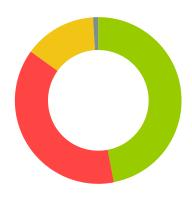
Other Infrastructure & Services

Others

		Drains			Lakes	& Services		
Percentage (%)								
0.0	0.0	0.0	0.0	5.6	0.0	94.4	0.0	100
Budget 2014-15	(in Rs. Crore	es)						
0.0	0.0	0.0	0.0	0.4	0.0	6.8	0.0	7.2
Revised estima	tes 2013-14 (	in Rs. Crore	s)					
0.0	0.0	0.0	0.0	0.0	0.0	2.9	0.0	2.9



## What is the status of work in your ward budget 2014-15?



3.4 Cr. (47.2%)

#### **Current Works**

What are the new works planned for 14-15?

## 1.0 Cr. (13.9%)

#### **Spillover Works**

How many projects from past years remain incomplete?

## 2.7 Cr. (37.5%)

#### **Pending Bills**

How much of your budget will go towards paying off bills from last year?


## 0.1 Cr.<sub>(1.4%)</sub>

#### **Unassigned Works**

Where's the status of work for these projects?



## What other funds are there in Budget 2014-15 to develop your Ward?



## Funds for your Zone (35 Wards)













<sup>\*</sup> The funds for your AC are those funds which do not have the ward specified but can be assigned to any or all wards in your AC. The same applies for funds in your zone and the city. Speak to your corporator requesting for allocation from these buckets.



www.ichangemycity.com/budget

Area:

\*Inner Ward / Outer Ward :

#### INNER WARD

WQS 2013 Rank

\*Inner Wards are mostly BMP Wards. Outer Wards were newly added to BMP in 2009.

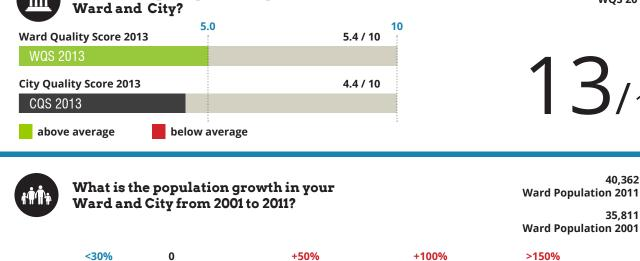
#059 MARUTHI SEVA NAGAR

What is the quality of life in your

Sri. R Rajendran

**Assembly Constituency (AC):** SARVAGNA NAGAR

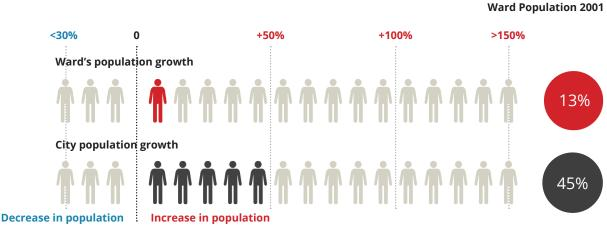
EAST BANGALORE



 $13/_{198}$ 

40 362

35,811





What is your Ward's share in Budget 2014-15?



is your Ward's share in **Budget 2014-15** 



is the average share of a Ward in Budget 2014-15

Rs.1,693 is allocated to every citizen in your ward



Have you got enough funds for your Ward, compared to what other Wards have got?

Your WQS is above average, your population growth is low and your per capita allocation is low

#### How will you:

- Improve your Ward Quality Score
- Deal with your Ward's population growth
- Meet urgent needs of citizens in your Ward





www.ichangemycity.com/budget



















= Total

Footpaths

Storm Water Drains

Garbage

Public

Amenities

Playgrounds, Parks &


Other Infrastructure

Others

			Drains			Lakes	& Services		
ı	Percentage (%)								
	0.0	0.0	0.0	0.0	0.0	0.0	100.0	0.0	100
	Budget 2014-15	(in Rs. Crore	es)						
	0.0	0.0	0.0	0.0	0.0	0.0	6.8	0.0	6.8
	Revised estima	tes 2013-14 (	(in Rs. Crore	s)					
	0.0	0.0	0.0	0.0	0.0	0.0	2.9	0.0	2.9



## What is the status of work in your ward budget 2014-15?



## 3.3 Cr. (48.5%)

#### **Current Works**

What are the new works planned for 14-15?

## 1.0 Cr. (14.7%)

#### **Spillover Works**

How many projects from past years remain incomplete?

## 2.4 Cr. (35.3%)

#### **Pending Bills**

How much of your budget will go towards paying off bills from last year?


## 0.1 Cr.<sub>(1.5%)</sub>

#### **Unassigned Works**

Where's the status of work for these projects?



## What other funds are there in Budget 2014-15 to develop your Ward?



## Funds for your Zone (35 Wards)













<sup>\*</sup> The funds for your AC are those funds which do not have the ward specified but can be assigned to any or all wards in your AC. The same applies for funds in your zone and the city. Speak to your corporator requesting for allocation from these buckets.



www.ichangemycity.com/budget

Area:

0.8 km<sup>2</sup>

\*Inner Ward / Outer Ward:

#### INNER WARD

WQS 2013 Rank

\*Inner Wards are mostly BMP Wards.
Outer Wards were newly added to BMP in 2009.

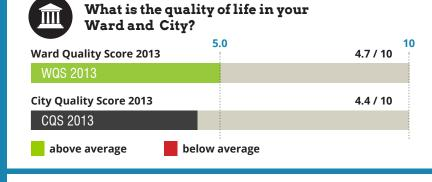
#060 SAGAYARAPURAM

**Smt. V Palaniyammal** 

Assembly Constituency (AC): PULAKESHINAGAR

Zone:

EAST BANGALORE



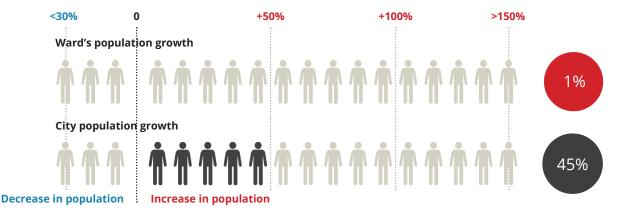
64/198



What is the population growth in your Ward and City from 2001 to 2011?

35,334 Ward Population 2011

34,874 Ward Population 2001





What is your Ward's share in Budget 2014-15?



6.8 Cr.

is your Ward's share in Budget 2014-15



9 8 Cr

is the average share of a Ward in Budget 2014-15

Rs.1,934 is allocated to every citizen in your ward



Have you got enough funds for your Ward, compared to what other Wards have got?

Your WQS is above average, your population growth is low and your per capita allocation is low

#### How will you:

- Improve your Ward Quality Score
- Deal with your Ward's population growth
- Meet urgent needs of citizens in your Ward







www.ichangemycity.com/budget



















Total

Footpaths

Storm

Garbage

Public

Playgrounds, Parks &

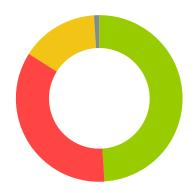
Other

Others

noud	Tootpatiio	Water Drains	Garbage	Amenities	Parks & Lakes	Infrastructure & Services	Others	
Percentage (%)								
0.0	0.0	0.0	0.0	0.0	0.0	100.0	0.0	100
Budget 2014-15	(in Rs. Crore	s)						
0.0	0.0	0.0	0.0	0.0	0.0	6.8	0.0	6.8
Revised estimat	es 2013-14 (i	in Rs. Crores	i)					
0.0	0.0	0.0	0.0	0.0	0.0	2.9	0.0	2.9



#### What is the status of work in your ward budget 2014-15?



3.3 Cr. (48.5%)

#### **Current Works**

What are the new works planned for 14-15?

## Cr. (14.7%)

#### **Spillover Works**

How many projects from past years remain incomplete?

## 2.4 Cr. (35.3%)

#### **Pending Bills**

How much of your budget will go towards paying off bills from last year?


## 0.1 Cr.<sub>(1.5%)</sub>

#### **Unassigned Works**

Where's the status of work for these projects?



#### What other funds are there in Budget 2014-15 to develop your Ward?



#### Funds for your Zone (35 Wards)













<sup>\*</sup> The funds for your AC are those funds which do not have the ward specified but can be assigned to any or all wards in your AC. The same applies for funds in your zone and the city. Speak to your corporator requesting for allocation from these buckets.



www.ichangemycity.com/budget

Area:

\*Inner Ward / Outer Ward :

#### INNER WARD

WQS 2013 Rank

\*Inner Wards are mostly BMP Wards. Outer Wards were newly added to BMP in 2009.

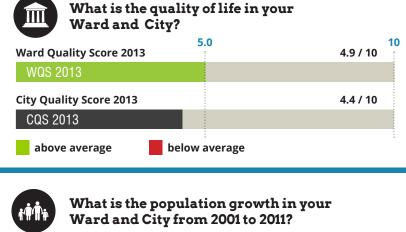
#061 S K GARDEN

Smt. Devikarani Sridhar

Assembly Constituency (AC): PULAKESHINAGAR

Zone:

EAST BANGALORE



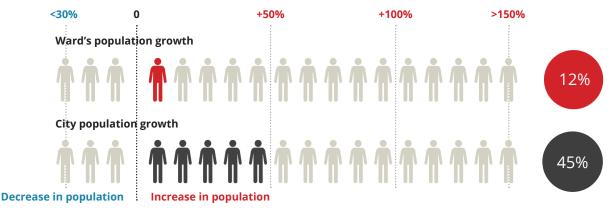


38 050 **Ward Population 2011** 

33,939

Ward Population 2001







What is your Ward's share in Budget 2014-15?



is your Ward's share in **Budget 2014-15** 



is the average share of a Ward in Budget 2014-15

Rs.1,796 is allocated to every citizen in your ward



Have you got enough funds for your Ward, compared to what other Wards have got?

Your WQS is above average, your population growth is low and your per capita allocation is low

#### How will you:

- Improve your Ward Quality Score
- Deal with your Ward's population growth
- Meet urgent needs of citizens in your Ward





www.ichangemycity.com/budget



















= Total

Roads

Footpaths

Storm
Water
Draine

Garbage

Public Amenities

Playgrounds, Parks &


Other Infrastructure & Services

Others

		Drains			Lakes	& Services		
Percentage (%)								
0.0	0.0	0.0	0.0	0.0	0.0	100.0	0.0	100
Budget 2014-15	(in Rs. Crore	es)						
0.0	0.0	0.0	0.0	0.0	0.0	6.8	0.0	6.8
Revised estimat	es 2013-14 (	in Rs. Crore	5)					
0.0	0.0	0.0	0.0	0.0	0.0	2.9	0.0	2.9



## What is the status of work in your ward budget 2014-15?



3.3 Cr. (48.5%)

#### **Current Works**

What are the new works planned for 14-15?

1.0 Cr. (14.7%)

#### **Spillover Works**

How many projects from past years remain incomplete?

2.4 Cr. (35.3%)

#### **Pending Bills**

How much of your budget will go towards paying off bills from last year?


0.1 Cr.<sub>(1.5%)</sub>

#### **Unassigned Works**

Where's the status of work for these projects?



## What other funds are there in Budget 2014-15 to develop your Ward?



## Funds for your Zone (35 Wards)







## Funds not assigned to any Ward/AC/Zone (all 198 Wards)





242

<sup>\*</sup> The funds for your AC are those funds which do not have the ward specified but can be assigned to any or all wards in your AC. The same applies for funds in your zone and the city. Speak to your corporator requesting for allocation from these buckets.



www.ichangemycity.com/budget

Area:

0.8 km<sup>2</sup>

\*Inner Ward / Outer Ward:

#### INNER WARD

\*Inner Wards are mostly BMP Wards.
Outer Wards were newly added to BMP in 2009.

**#062 RAMASWAMY PALYA** 

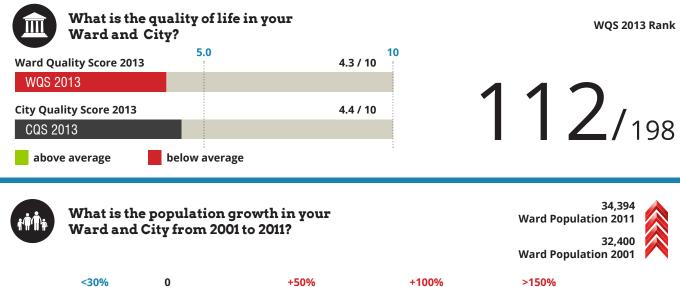
Sri. N Chandra

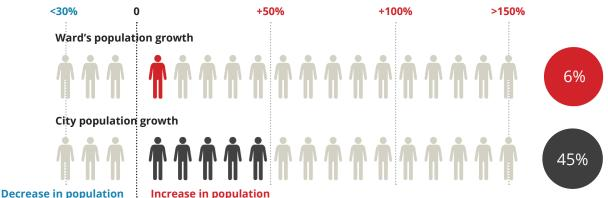
Assembly Constituency (AC):

SHIVAJINAGAR

Zone:

EAST BANGALORE







What is your Ward's share in Budget 2014-15?



6.8Cr

is your Ward's share in Budget 2014-15



9.8Cr

is the average share of a Ward in Budget 2014-15

Rs.1,987 is allocated to every citizen in your ward



Have you got enough funds for your Ward, compared to what other Wards have got?

Your WQS is average, your population growth is low and your per capita allocation is low

#### How will you:

- Improve your Ward Quality Score
- Deal with your Ward's population growth
- Meet urgent needs of citizens in your Ward





www.ichangemycity.com/budget



















= Total

Roads

Footpaths

Storm
Water
Draine

Garbage

Public Amenities

Playgrounds, Parks &

Other Infrastructure & Services

Others

			Drains		Amemues	Lakes	& Services				
	Percentage (%)										
	0.0	0.0	0.0	0.0	0.0	0.0	100.0	0.0	100		
Budget 2014-15 (in Rs. Crores)											
	0.0	0.0	0.0	0.0	0.0	0.0	6.8	0.0	6.8		
Revised estimates 2013-14 (in Rs. Crores)											
	0.0	0.0	0.0	0.0	0.0	0.0	2.9	0.0	2.9		



## What is the status of work in your ward budget 2014-15?



3.3 Cr. (48.5%)

#### **Current Works**

What are the new works planned for 14-15?

### 1.0 Cr. (14.7%)

#### **Spillover Works**

How many projects from past years remain incomplete?

## 2.4 Cr. (35.3%)

#### **Pending Bills**

How much of your budget will go towards paying off bills from last year?


## 0.1 Cr.<sub>(1.5%)</sub>

#### **Unassigned Works**

Where's the status of work for these projects?



#### What other funds are there in Budget 2014-15 to develop your Ward?



## Funds for your Zone (35 Wards)







## Funds not assigned to any Ward/AC/Zone (all 198 Wards)





242

<sup>\*</sup> The funds for your AC are those funds which do not have the ward specified but can be assigned to any or all wards in your AC. The same applies for funds in your zone and the city. Speak to your corporator requesting for allocation from these buckets.



www.ichangemycity.com/budget

Area:

 $1.4_{\rm km^2}$ 

\*Inner Ward / Outer Ward :

#### **INNER WARD**

WQS 2013 Rank

\*Inner Wards are mostly BMP Wards.
Outer Wards were newly added to BMP in 2009.

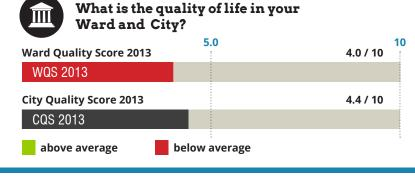
#063 JAYAMAHAL

Sri. M K Gunashekar

Assembly Constituency (AC): SHIVAJINAGAR

Zone :

**EAST BANGALORE** 



146/198

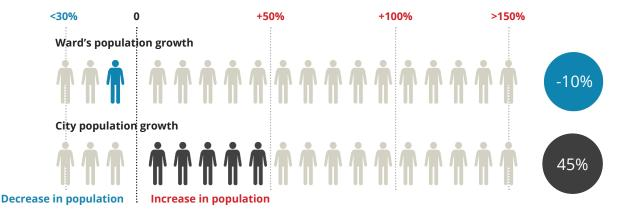


What is the population growth in your Ward and City from 2001 to 2011?

21,728 Ward Population 2011

24,065 Ward Population 2001







What is your Ward's share in Budget 2014-15?



9.9 Cr.

is your Ward's share in Budget 2014-15



9 8 Cr

is the average share of a Ward in Budget 2014-15

Rs.4,572 is allocated to every citizen in your ward



Have you got enough funds for your Ward, compared to what other Wards have got?

Your WQS is below average, your population growth is low and your per capita allocation is high

#### How will you:

- Improve your Ward Quality Score
- Deal with your Ward's population growth
- Meet urgent needs of citizens in your Ward





www.ichangemycity.com/budget





















Total

Road

Footpaths

Storm

Garbage

Public

Playgrounds,

Others

			Water Drains		Amenities	Parks & Lakes	Infrastructure & Services					
P	ercentage (%)											
	5.1	0.0	0.0	0.0	0.0	20.2	74.7	0.0	100			
Budget 2014-15 (in Rs. Crores)												
	0.5	0.0	0.0	0.0	0.0	2.0	7.4	0.0	9.9			
Revised estimates 2013-14 (in Rs. Crores)												
	0.4	0.0	0.0	0.0	0.0	0.0	2.9	0.0	3.3			



#### What is the status of work in your ward budget 2014-15?



## 5.3 Cr. (53.5%)

#### **Current Works**

What are the new works planned for 14-15?

### (10.1%)

#### **Spillover Works**

How many projects from past years remain incomplete?

## 2.4 Cr. (24.3%)

#### **Pending Bills**

How much of your budget will go towards paying off bills from last year?


## 1.2 Cr. (12.1%)

#### **Unassigned Works**

Where's the status of work for these projects?



#### What other funds are there in Budget 2014-15 to develop your Ward?



#### Funds for your Zone (35 Wards)













<sup>\*</sup> The funds for your AC are those funds which do not have the ward specified but can be assigned to any or all wards in your AC. The same applies for funds in your zone and the city. Speak to your corporator requesting for allocation from these buckets.



www.ichangemycity.com/budget

Area:

 $\int_{\rm km^2}$ 

\*Inner Ward / Outer Ward :

#### INNER WARD

WQS 2013 Rank

\*Inner Wards are mostly BMP Wards.
Outer Wards were newly added to BMP in 2009.

#064 RAJAMAHAL GUTTAHALLI

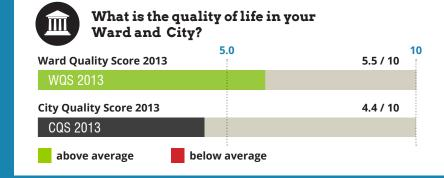
Smt. M Vijaya Kumari

Assembly Constituency (AC):

**MALLESHWARAM** 

Zone :

**WEST BANGALORE** 



10/198

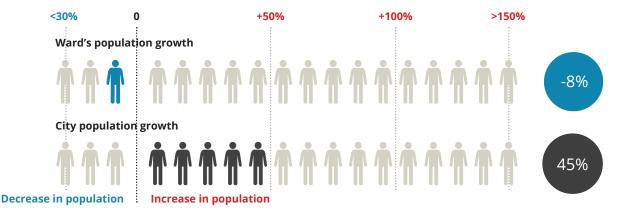


What is the population growth in your Ward and City from 2001 to 2011?

31,118 Ward Population 2011

33,964 Ward Population 2001







What is your Ward's share in Budget 2014-15?



12.6 cr.

is your Ward's share in Budget 2014-15



9.8C1

is the average share of a Ward in Budget 2014-15

Rs.4,066 is allocated to every citizen in your ward



Have you got enough funds for your Ward, compared to what other Wards have got?

Your WQS is above average, your population growth is low and your per capita allocation is high

#### How will you:

- Improve your Ward Quality Score
- Deal with your Ward's population growth
- Meet urgent needs of citizens in your Ward





www.ichangemycity.com/budget



















Total

Roads

Percentage (%)

2.4

Footpaths

0.0

Storm Water Drains

0.0

Garbage

Public Amenities

0.0

Playgrounds, Parks & Lakes

0.0

Other Infrastructure & Services

97.6

Others

0.0

0.3	0.0	

Budget 2014-15 (in Rs. Crores)

0.0

0.0

0.0

0.0

0.0

12.3

0.0

12.6

100

Revised estimates 2013-14 (in Rs. Crores)

0.0

0.0

0.0

0.0

0.0

0.0

2.9

0.0



#### What is the status of work in your ward budget 2014-15?



3.3 Cr. (26.2%)

What are the new works planned for 14-15?

(7.9<sup>%</sup>)

#### **Spillover Works**

How many projects from past years remain incomplete?

2.7 Cr. (21.4%)

#### **Pending Bills**

How much of your budget will go towards paying off bills from last year?

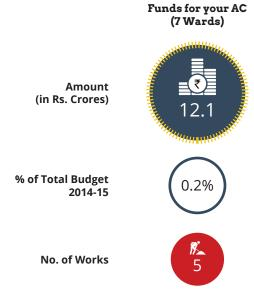
5.6 Cr. (44.5%)

#### **Unassigned Works**

Where's the status of work for these projects?



#### What other funds are there in Budget 2014-15 to develop your Ward?



#### Funds for your Zone (48 Wards)













<sup>\*</sup> The funds for your AC are those funds which do not have the ward specified but can be assigned to any or all wards in your AC. The same applies for funds in your zone and the city. Speak to your corporator requesting for allocation from these buckets.



www.ichangemycity.com/budget

Area:

 $1.4_{\rm km^2}$ 

\*Inner Ward / Outer Ward :

#### **INNER WARD**

WQS 2013 Rank

\*Inner Wards are mostly BMP Wards. Outer Wards were newly added to BMP in 2009.

#065 KADU MALLESHWARA WARD

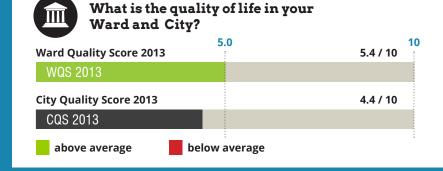
Sri. G Manjunath Raju

Assembly Constituency (AC):

**MALLESHWARAM** 

Zone :

**WEST BANGALORE** 



12/198

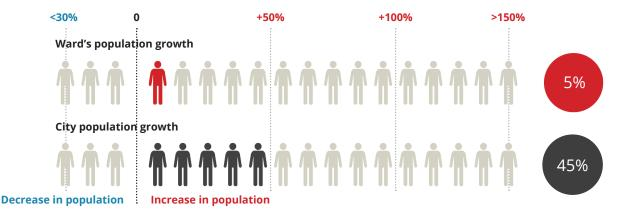


What is the population growth in your Ward and City from 2001 to 2011?

35,609 Ward Population 2011

34,053 Ward Population 2001

1 3 1





What is your Ward's share in Budget 2014-15?



10.3 Cr.

is your Ward's share in Budget 2014-15



9.8Cr

is the average share of a Ward in Budget 2014-15

Rs.2,919 is allocated to every citizen in your ward



Have you got enough funds for your Ward, compared to what other Wards have got?

Your WQS is above average, your population growth is low and your per capita allocation is high

#### How will you:

- Improve your Ward Quality Score
- Deal with your Ward's population growth
- Meet urgent needs of citizens in your Ward





www.ichangemycity.com/budget



















Total

Roads

Footpaths

Storm
Water
Drains

Garbage

Public

Playgrounds,

Other

Others

		Water Drains		Amenities	Parks & Lakes	Infrastructure & Services						
Percentage (%)												
14.6	0.0	0.0	0.0	0.0	0.0	85.4	0.0	100				
Budget 2014-15 (in Rs. Crores)												
1.5	0.0	0.0	0.0	0.0	0.0	8.8	0.0	10.3				
Revised estimate	s 2013-14 (i	n Rs. Crores	)									
0.4	0.0	0.0	0.0	0.0	0.0	3.4	0.0	3.8				



#### What is the status of work in your ward budget 2014-15?



3.2 Cr. (31.1%)

#### **Current Works**

What are the new works planned for 14-15?

Cr. (9.7%)

#### **Spillover Works**

How many projects from past years remain incomplete?

5.8 Cr. (56.3%)

How much of your budget will go towards paying off bills from last year?


0.3 Cr. (2.9%)

#### **Unassigned Works**

Where's the status of work for these projects?



#### What other funds are there in Budget 2014-15 to develop your Ward?



#### Funds for your Zone (48 Wards)











<sup>\*</sup> The funds for your AC are those funds which do not have the ward specified but can be assigned to any or all wards in your AC. The same applies for funds in your zone and the city. Speak to your corporator requesting for allocation from these buckets.



www.ichangemycity.com/budget

Area:

\*Inner Ward / Outer Ward :

#### INNER WARD

WQS 2013 Rank

\*Inner Wards are mostly BMP Wards. Outer Wards were newly added to BMP in 2009.

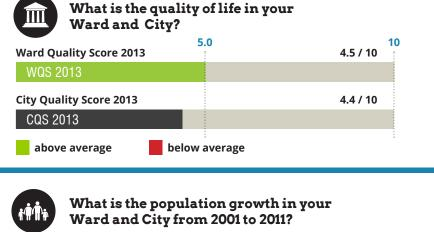
#066 SUBRAMANYA NAGAR

Smt. S Shashikala Kiran

**Assembly Constituency (AC):** 

**MALLESHWARAM** 

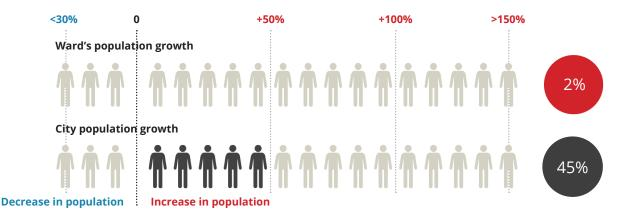
**WEST BANGALORE** 





35 709 **Ward Population 2011** 

34,883 **Ward Population 2001** 





What is your Ward's share in Budget 2014-15?



is your Ward's share in **Budget 2014-15** 



is the average share of a Ward in Budget 2014-15

Rs.2,559 is allocated to every citizen in your ward



Have you got enough funds for your Ward, compared to what other Wards have got?

Your WQS is above average, your population growth is low and your per capita allocation is high

#### How will you:

- Improve your Ward Quality Score
- Deal with your Ward's population growth
- Meet urgent needs of citizens in your Ward





www.ichangemycity.com/budget



















= Total

Roads

Footpaths

Storm Water Drains Garbage

Public Amenities

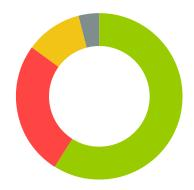
Playgrounds, Parks &

Other Infrastructure & Services Others

			Drains			Lakes	& Services					
Percentage (%)												
	23.9	0.0	0.0	0.0	0.0	2.2	73.9	0.0	100			
	Budget 2014-15 (in Rs. Crores)											
	2.2	0.0	0.0	0.0	0.0	0.2	6.8	0.0	9.2			
	Revised estimates 2013-14 (in Rs. Crores)											
	0.3	0.0	0.0	0.0	0.0	0.1	2.9	0.0	3.3			



## What is the status of work in your ward budget 2014-15?



5.4 Cr. (58.7%)

#### **Current Works**

What are the new works planned for 14-15?

1.0 Cr. (10.9%)

#### **Spillover Works**

How many projects from past years remain incomplete?

2.4 Cr. (26.1%)

#### **Pending Bills**

How much of your budget will go towards paying off bills from last year?


0.4 Cr. (4.3%)

#### **Unassigned Works**

Where's the status of work for these projects?



## What other funds are there in Budget 2014-15 to develop your Ward?



#### Funds for your Zone (48 Wards)







## Funds not assigned to any Ward/AC/Zone (all 198 Wards)





242

<sup>\*</sup> The funds for your AC are those funds which do not have the ward specified but can be assigned to any or all wards in your AC. The same applies for funds in your zone and the city. Speak to your corporator requesting for allocation from these buckets.



www.ichangemycity.com/budget

Area:

\*Inner Ward / Outer Ward :

34,574

35,553

#### INNER WARD

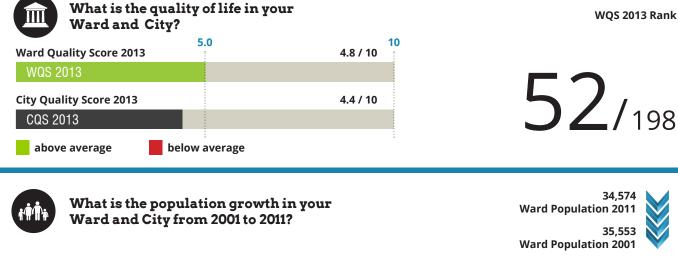
\*Inner Wards are mostly BMP Wards. Outer Wards were newly added to BMP in 2009.

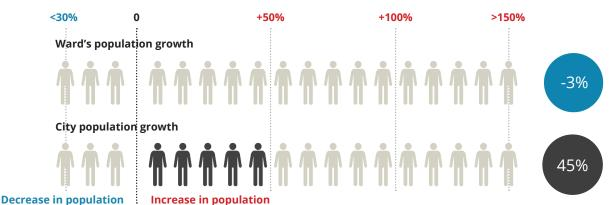
#067 NAGAPURA Sri. S Harish

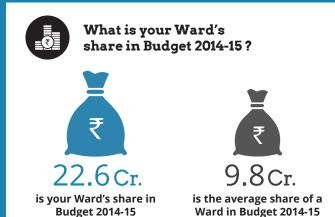
Assembly Constituency (AC):

MAHALAKSHMI LAYOUT

**WEST BANGALORE** 







Rs.6,556 is allocated to every citizen in your ward



#### Have you got enough funds for your Ward, compared to what other Wards have got?

Your WQS is above average, your population growth is low and your per capita allocation is high

#### How will you:

- Improve your Ward Quality Score
- Deal with your Ward's population growth
- Meet urgent needs of citizens in your Ward





www.ichangemycity.com/budget





















Total

Footpaths

Storm

Garbage

Public

Playgrounds,

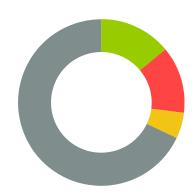
Other

Others

		•		Water Drains		J		Amenities	]	Parks & Lakes	Infrastructure & Services		
ag	e (%)												
57.	7	0.0		0.0		0.0		1.3		0.0	31.0	0.0	100
Budget 2014-15 (in Rs. Crores)													
5	.3	0.0		0.0		0.0		0.3		0.0	7.0	0.0	22.6
Revised estimates 2013-14 (in Rs. Crores)													
0.	0	0.0		0.0		0.0		0.0		0.0	3.4	0.0	3.4



#### What is the status of work in your ward budget 2014-15?



3.2 Cr. (14.1%)

#### **Current Works**

What are the new works planned for 14-15?

## 1.1 Cr. (4.9%)

#### **Spillover Works**

How many projects from past years remain incomplete?

## 3.0 Cr. (13.3%)

#### **Pending Bills**

How much of your budget will go towards paying off bills from last year?


## 15.3 Cr. (67.7%)

#### **Unassigned Works**

Where's the status of work for these projects?



#### What other funds are there in Budget 2014-15 to develop your Ward?



#### Funds for your Zone (48 Wards)











<sup>\*</sup> The funds for your AC are those funds which do not have the ward specified but can be assigned to any or all wards in your AC. The same applies for funds in your zone and the city. Speak to your corporator requesting for allocation from these buckets.



www.ichangemycity.com/budget

Area:

 $\left( \begin{array}{c} 1 \end{array} \right)_{km^2}$ 

\*Inner Ward / Outer Ward :

#### **INNER WARD**

WQS 2013 Rank

\*Inner Wards are mostly BMP Wards. Outer Wards were newly added to BMP in 2009.

#068 MAHALAKSHMIPURAM

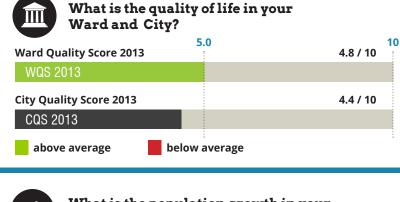
Sri. S Keshavmurthy

Assembly Constituency (AC):

MAHALAKSHMI LAYOUT

Zone:

**WEST BANGALORE** 



57/198

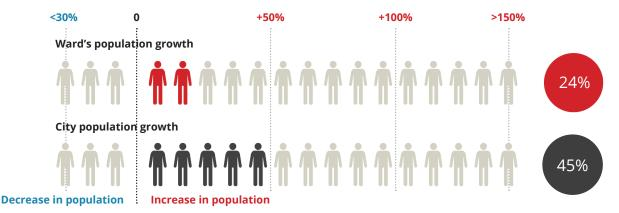


What is the population growth in your Ward and City from 2001 to 2011?

44,615 Ward Population 2011

35,976 Ward Population 2001







What is your Ward's share in Budget 2014-15?



6.8 Cr.

is your Ward's share in Budget 2014-15



9 8 Cr

is the average share of a Ward in Budget 2014-15

Rs.1,538 is allocated to every citizen in your ward



Have you got enough funds for your Ward, compared to what other Wards have got?

Your WQS is above average, your population growth is low and your per capita allocation is low

#### How will you:

- Improve your Ward Quality Score
- Deal with your Ward's population growth
- Meet urgent needs of citizens in your Ward





www.ichangemycity.com/budget



















Total

Roads

Footpaths

Storm

Garbage

Public

Playgrounds, Parks &


Other

Others

	noudo	Tootpatilo	Water Drains	Garbage	Amenities	Parks & Lakes	Infrastructure & Services	Others				
	Percentage (%)											
	0.0	0.0	0.0	0.0	0.0	0.0	100.0	0.0	100			
	Budget 2014-15 (in Rs. Crores)											
	0.0	0.0	0.0	0.0	0.0	0.0	6.8	0.0	6.8			
Revised estimates 2013-14 (in Rs. Crores)												
	0.0	0.0	0.0	0.0	0.0	0.0	2.9	0.0	2.9			



#### What is the status of work in your ward budget 2014-15?



3.2 Cr. (47.0%)

#### **Current Works**

What are the new works planned for 14-15?

Cr. (14.7%)

#### **Spillover Works**

How many projects from past years remain incomplete?

2.5 Cr. (36.8%)

How much of your budget will go towards paying off bills from last year?

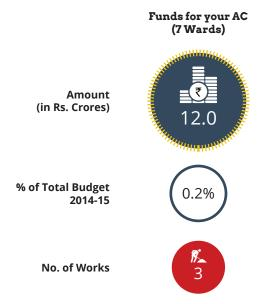
0.1 Cr.<sub>(1.5%)</sub>

#### **Unassigned Works**

Where's the status of work for these projects?



#### What other funds are there in Budget 2014-15 to develop your Ward?



#### Funds for your Zone (48 Wards)











<sup>\*</sup> The funds for your AC are those funds which do not have the ward specified but can be assigned to any or all wards in your AC. The same applies for funds in your zone and the city. Speak to your corporator requesting for allocation from these buckets.



www.ichangemycity.com/budget

Area:

\*Inner Ward / Outer Ward :

#### INNER WARD

WQS 2013 Rank

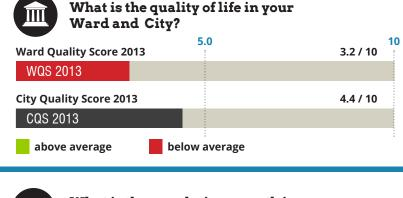
\*Inner Wards are mostly BMP Wards. Outer Wards were newly added to BMP in 2009.

#069 LAGGERE

Sri. Lakshmikanth Reddy Assembly Constituency (AC):

RAJARAJESHWARI NAGAR

WEST BANGALORE



182/198



What is the population growth in your Ward and City from 2001 to 2011?

0

Ward's population growth

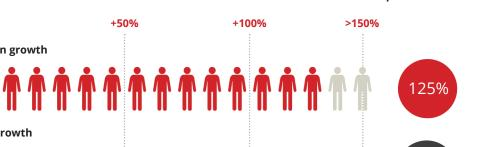
City population growth

57,077 **Ward Population 2011** 

25,370

Ward Population 2001

45%



**Decrease in population** 

<30%

†††††††††



What is your Ward's share in Budget 2014-15?



is your Ward's share in **Budget 2014-15** 



is the average share of a Ward in Budget 2014-15

Rs.1,723 is allocated to every citizen in your ward



Have you got enough funds for your Ward, compared to what other Wards have got?

Your WQS is below average, your population growth is high and your per capita allocation is low

#### How will you:

- Improve your Ward Quality Score
- Deal with your Ward's population growth
- Meet urgent needs of citizens in your Ward





www.ichangemycity.com/budget



















= Total

Roads

Footpaths

Storm Water Drains Garbage

Public Amenities

Playgrounds, Parks & Lakes

Other Infrastructure & Services Others

Per	centage (%)										
	30.6	0.0	0.0	0.0	0.0	0.0	69.4	0.0	100		
Budget 2014-15 (in Rs. Crores)											
	3.0	0.0	0.0	0.0	0.0	0.0	6.8	0.0	9.8		
Revised estimates 2013-14 (in Rs. Crores)											
	0.0	0.0	0.0	0.0	0.0	0.0	2.9	0.0	2.9		



## What is the status of work in your ward budget 2014-15?



3.3 Cr. (33.7%)

#### **Current Works**

What are the new works planned for 14-15?

1.0 Cr. (10.2%)

#### **Spillover Works**

How many projects from past years remain incomplete?

2.4 Cr. (24.5%)

#### **Pending Bills**

How much of your budget will go towards paying off bills from last year?

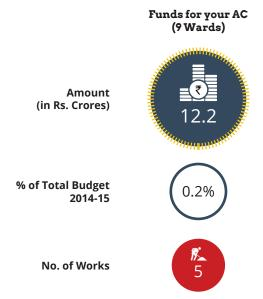
3.1 Cr. (31.6%)

#### **Unassigned Works**

Where's the status of work for these projects?



## What other funds are there in Budget 2014-15 to develop your Ward?



#### Funds for your Zone (48 Wards)







## Funds not assigned to any Ward/AC/Zone (all 198 Wards)





242

<sup>\*</sup> The funds for your AC are those funds which do not have the ward specified but can be assigned to any or all wards in your AC. The same applies for funds in your zone and the city. Speak to your corporator requesting for allocation from these buckets.



www.ichangemycity.com/budget

Area:

\*Inner Ward / Outer Ward :

#### OUTFR WARD

WQS 2013 Rank

\*Inner Wards are mostly BMP Wards. Outer Wards were newly added to BMP in 2009.

#070 RAJAGOPAL NAGAR

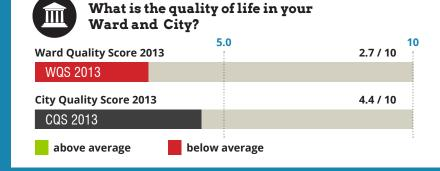
Sri. H N Gangadhara

Assembly Constituency (AC):

DASARAHALLI

Zone:

**DASARAHALLI** 



193/198

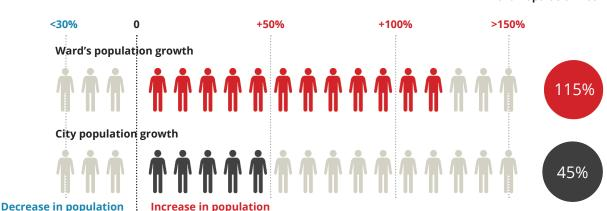


What is the population growth in your Ward and City from 2001 to 2011?

61 479 **Ward Population 2011** 

28,604

Ward Population 2001





What is your Ward's share in Budget 2014-15?



is your Ward's share in **Budget 2014-15** 



is the average share of a Ward in Budget 2014-15

Rs.2,298 is allocated to every citizen in your ward



Have you got enough funds for your Ward, compared to what other Wards have got?

Your WQS is below average, your population growth is high and your per capita allocation is high

#### How will you:

- Improve your Ward Quality Score
- Deal with your Ward's population growth
- Meet urgent needs of citizens in your Ward





www.ichangemycity.com/budget



















Total

Roads

Percentage (%)

28.4

Footpaths

Storm Water Drains

0.0

Garbage

0.0

Public Amenities

0.0

0.0

Playgrounds, Parks & Lakes

2.1

Other Infrastructure & Services Others

Budge	t 2014-15 (	in Rs. Crore	es)	
	4.0	0.0	0.0	0.0

0.0

Revised estimates 2013-14 (in Rs. Crores)

0.0

. . . . .

0.

0.3

9.8

69.5

0.0

0.0

14.1

100

0.0

0.0

0.0

(

0.0

4.4

0.0

1 /



## What is the status of work in your ward budget 2014-15?



4.4 Cr. (31.2%)

#### **Current Works**

What are the new works planned for 14-15?

1.6 Cr. (11.4%)

#### Spillover Works

How many projects from past years remain incomplete?

3.7 Cr. (26.2%)

#### **Pending Bills**

How much of your budget will go towards paying off bills from last year?


4.4 Cr. (31.2%)

#### **Unassigned Works**

Where's the status of work for these projects?



## What other funds are there in Budget 2014-15 to develop your Ward?



## Funds for your Zone (10 Wards)













<sup>\*</sup> The funds for your AC are those funds which do not have the ward specified but can be assigned to any or all wards in your AC. The same applies for funds in your zone and the city. Speak to your corporator requesting for allocation from these buckets.



www.ichangemycity.com/budget

Area:

2.0 km

\*Inner Ward / Outer Ward:

#### **OUTER WARD**

WQS 2013 Rank

\*Inner Wards are mostly BMP Wards.
Outer Wards were newly added to BMP in 2009.

#071 HEGGANAHALLI

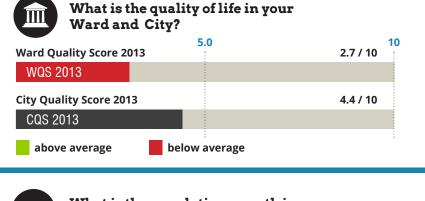
Sri. M B Govindegowda

Assembly Constituency (AC):

DASARAHALLI

Zone:

**DASARAHALLI** 



192/198



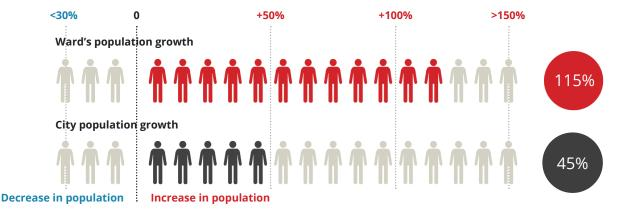
What is the population growth in your Ward and City from 2001 to 2011?

66,314 Ward Population 2011

30,889

30,889 Ward Population 2001







What is your Ward's share in Budget 2014-15?



10.4 Cr.

is your Ward's share in Budget 2014-15



9 8 Cr

is the average share of a Ward in Budget 2014-15

Rs.1,569 is allocated to every citizen in your ward



Have you got enough funds for your Ward, compared to what other Wards have got?

Your WQS is below average, your population growth is high and your per capita allocation is low

#### How will you:

- Improve your Ward Quality Score
- Deal with your Ward's population growth
- Meet urgent needs of citizens in your Ward





www.ichangemycity.com/budget





















Percentage (%)

1.0

0.1

Footpaths

Storm Water Drains

0.0

Garbage

Public Amenities

Playgrounds, Parks & Lakes

0.0

Other Infrastructure & Services

99.0

Others

0.0

Budget 2014-15 (in Rs. Crores	)

0.0

0.0

0.0

0.0

0.0

0.0

0.0

0.0

0

10.3

0.0

10.4

100

Revised estimates 2013-14 (in Rs. Crores)

0.0

0.0

0.0

0.0

0.

0.0

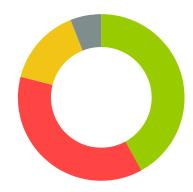
0.0

4.4

0.0



## What is the status of work in your ward budget 2014-15?



4.4 Cr. (42.3%)

#### **Current Works**

What are the new works planned for 14-15?

1.6 Cr. (15.4%)

#### Spillover Works

How many projects from past years remain incomplete?

3.8 Cr. (36.5%)

#### Pending Bills

How much of your budget will go towards paying off bills from last year?


0.6 Cr. (5.8%)

#### **Unassigned Works**

Where's the status of work for these projects?



## What other funds are there in Budget 2014-15 to develop your Ward?



#### Funds for your Zone (10 Wards)













<sup>\*</sup> The funds for your AC are those funds which do not have the ward specified but can be assigned to any or all wards in your AC. The same applies for funds in your zone and the city. Speak to your corporator requesting for allocation from these buckets.



www.ichangemycity.com/budget

Area:

\*Inner Ward / Outer Ward :

#### OUTFR WARD

WQS 2013 Rank

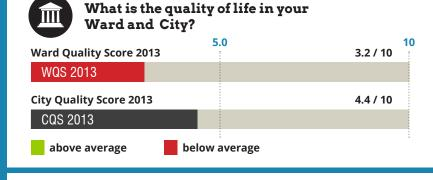
\*Inner Wards are mostly BMP Wards. Outer Wards were newly added to BMP in 2009.

#072 HEROHALLI Sri. A M Hanumanthegowda

Assembly Constituency (AC): YESHWANTHPUR

Zone:

**DASARAHALLI** 

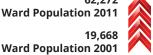


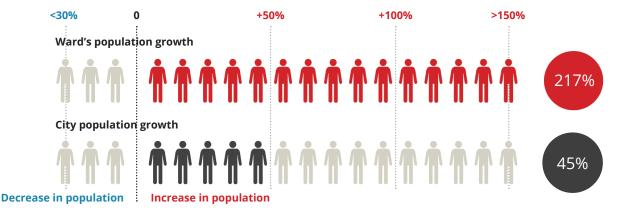
183/198



What is the population growth in your Ward and City from 2001 to 2011?

62 272 **Ward Population 2011** 19,668







What is your Ward's share in Budget 2014-15?



is your Ward's share in **Budget 2014-15** 



is the average share of a Ward in Budget 2014-15

Rs.1,586 is allocated to every citizen in your ward



Have you got enough funds for your Ward, compared to what other Wards have got?

Your WQS is below average, your population growth is high and your per capita allocation is low

#### How will you:

- Improve your Ward Quality Score
- Deal with your Ward's population growth
- Meet urgent needs of citizens in your Ward





www.ichangemycity.com/budget



















= Total

Footpaths

Storm
Water
Drains

Garbage

Public Amenities

Playgrounds, Parks &

Other Infrastructure & Services

Others

			Drains			Lakes	& Services			
	Percentage (%)									
	0.0	0.0	0.0	0.0	0.0	0.0	100.0	0.0	100	
Budget 2014-15 (in Rs. Crores)										
	0.0	0.0	0.0	0.0	0.0	0.0	9.8	0.0	9.8	
Revised estimates 2013-14 (in Rs. Crores)										
	0.3	0.0	0.0	0.0	0.0	0.0	4.4	0.0	4.7	



## What is the status of work in your ward budget 2014-15?



## 4.4 Cr. (44.9%)

#### **Current Works**

What are the new works planned for 14-15?

## 1.6 Cr. (16.3%)

#### **Spillover Works**

How many projects from past years remain incomplete?

## 3.7 Cr. (37.8%)

#### **Pending Bills**

How much of your budget will go towards paying off bills from last year?


## 0.1 Cr.<sub>(1.0%)</sub>

#### **Unassigned Works**

Where's the status of work for these projects?



## What other funds are there in Budget 2014-15 to develop your Ward?



## Funds for your Zone (10 Wards)













<sup>\*</sup> The funds for your AC are those funds which do not have the ward specified but can be assigned to any or all wards in your AC. The same applies for funds in your zone and the city. Speak to your corporator requesting for allocation from these buckets.



www.ichangemycity.com/budget

Area:

\*Inner Ward / Outer Ward :

### INNER WARD

WQS 2013 Rank

\*Inner Wards are mostly BMP Wards. Outer Wards were newly added to BMP in 2009.

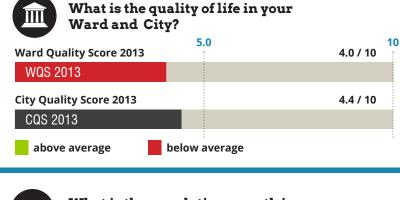
#073 KOTTEGEPALYA

Sri. S Venkatesh Babu

Assembly Constituency (AC):

RAJARAJESHWARI NAGAR

SOUTH BANGALORE



147/198

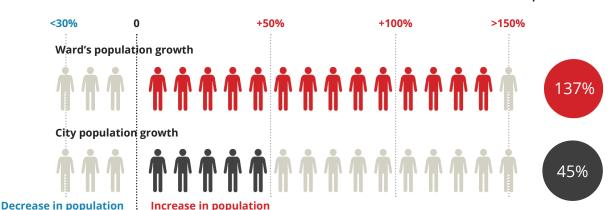


What is the population growth in your Ward and City from 2001 to 2011?

68 922 **Ward Population 2011** 

29,100

Ward Population 2001



What is your Ward's share in Budget 2014-15?



is your Ward's share in **Budget 2014-15** 



is the average share of a Ward in Budget 2014-15

RS.992 is allocated to every citizen in your ward



Have you got enough funds for your Ward, compared to what other Wards have got?

Your WQS is below average, your population growth is high and your per capita allocation is low

How will you:

- Improve your Ward Quality Score
- Deal with your Ward's population growth
- Meet urgent needs of citizens in your Ward





www.ichangemycity.com/budget



















Total

Footpaths

Storm

Garbage

Public

Playgrounds,

Other

Others

			Water Drains		Amenities	Parks & Lakes	Infrastructure & Services		
	Percentage (%)								
	0.0	0.0	0.0	0.0	0.0	0.0	100.0	0.0	100
Budget 2014-15 (in Rs. Crores)									
	0.0	0.0	0.0	0.0	0.0	0.0	6.8	0.0	6.8
Revised estimates 2013-14 (in Rs. Crores)									
	0.0	0.0	0.0	0.0	0.0	0.0	2.9	0.0	2.9



#### What is the status of work in your ward budget 2014-15?



3.3 Cr. (48.5%)

#### **Current Works**

What are the new works planned for 14-15?

### (14.7%)

#### **Spillover Works**

How many projects from past years remain incomplete?

## 2.4 Cr. (35.3%)

#### **Pending Bills**

How much of your budget will go towards paying off bills from last year?


## 0.1 Cr.<sub>(1.5%)</sub>

#### **Unassigned Works**

Where's the status of work for these projects?



#### What other funds are there in Budget 2014-15 to develop your Ward?



#### Funds for your Zone (53 Wards)













<sup>\*</sup> The funds for your AC are those funds which do not have the ward specified but can be assigned to any or all wards in your AC. The same applies for funds in your zone and the city. Speak to your corporator requesting for allocation from these buckets.



www.ichangemycity.com/budget

Area:

\*Inner Ward / Outer Ward :

### INNFR WARD

WQS 2013 Rank

\*Inner Wards are mostly BMP Wards. Outer Wards were newly added to BMP in 2009.

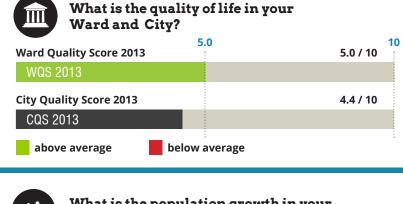
#074 SHAKTHI GANAPATHI NAGAR

**Smt. Padmavathi Srinivas** 

**Assembly Constituency (AC):** 

MAHALAKSHMI LAYOUT

**SOUTH BANGALORE** 



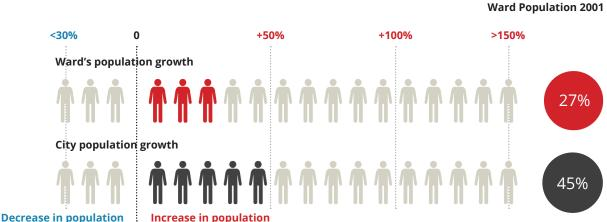
35/198



What is the population growth in your Ward and City from 2001 to 2011?

43 844 **Ward Population 2011** 

34,530





What is your Ward's share in Budget 2014-15?



is your Ward's share in **Budget 2014-15** 



is the average share of a Ward in Budget 2014-15

Rs.1,559 is allocated to every citizen in your ward



Have you got enough funds for your Ward, compared to what other Wards have got?

Your WQS is above average, your population growth is low and your per capita allocation is low

#### How will you:

- Improve your Ward Quality Score
- Deal with your Ward's population growth
- Meet urgent needs of citizens in your Ward





www.ichangemycity.com/budget



















= Total

Roads

Footpaths

Storm	
Water	
Drains	

Garbage

Public Amenities Playgrounds, Parks & Lakes

Other Infrastructure & Services Others

			Diams			Lakes	& Get vices		
P	ercentage (%)								
	0.0	0.0	0.0	0.0	0.0	0.0	100.0	0.0	100
F	Budget 2014-15	(in Rs. Crore	-s)						
	_			0.0	0.0	0.0	<i>C</i> 0	0.0	6.0
	0.0	0.0	0.0	0.0	0.0	0.0	6.8	0.0	6.8
Revised estimates 2013-14 (in Rs. Crores)									
	0.0	0.0	0.0	0.0	0.0	0.0	2.9	0.0	2.9



## What is the status of work in your ward budget 2014-15?



3.3 Cr. (48.5%)

#### **Current Works**

What are the new works planned for 14-15?

1.0 Cr. (14.7%)

#### **Spillover Works**

How many projects from past years remain incomplete?

2.4 Cr. (35.3%)

#### **Pending Bills**

How much of your budget will go towards paying off bills from last year?


0.1 Cr.<sub>(1.5%)</sub>

#### **Unassigned Works**

Where's the status of work for these projects?



## What other funds are there in Budget 2014-15 to develop your Ward?



## Funds for your Zone (53 Wards)







## Funds not assigned to any Ward/AC/Zone (all 198 Wards)





242

<sup>\*</sup> The funds for your AC are those funds which do not have the ward specified but can be assigned to any or all wards in your AC. The same applies for funds in your zone and the city. Speak to your corporator requesting for allocation from these buckets.



www.ichangemycity.com/budget

Area:

 $1.1_{\mathrm{km}^2}$ 

\*Inner Ward / Outer Ward :

### **INNER WARD**

WQS 2013 Rank

\*Inner Wards are mostly BMP Wards. Outer Wards were newly added to BMP in 2009.

#075 SHANKAR MUTT

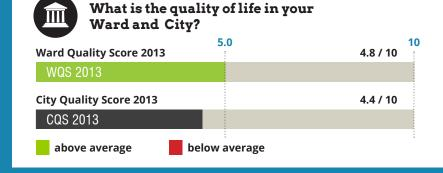
Sri. M Shivaraju

Assembly Constituency (AC):

MAHALAKSHMI LAYOUT

Zone:

**WEST BANGALORE** 



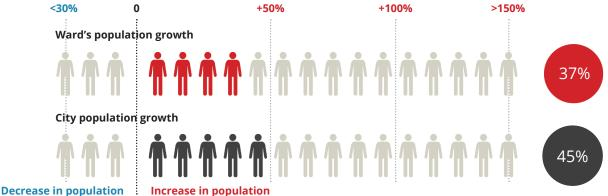
45/198



What is the population growth in your Ward and City from 2001 to 2011?

48,734 Ward Population 2011







What is your Ward's share in Budget 2014-15?



7.1 Cr.

is your Ward's share in Budget 2014-15



9.8C

is the average share of a Ward in Budget 2014-15

Rs.1,454 is allocated to every citizen in your ward



Have you got enough funds for your Ward, compared to what other Wards have got?

Your WQS is above average, your population growth is low and your per capita allocation is low

#### How will you:

- Improve your Ward Quality Score
- Deal with your Ward's population growth
- Meet urgent needs of citizens in your Ward







www.ichangemycity.com/budget



















= Total

Percentage (%)

Footpaths

Storm Water Drains

Garbage

Public Amenities

Playgrounds, Parks & Lakes

Other Infrastructure & Services

Others

	0 ( )								
	0.0	0.0	0.0	0.0	0.0	4.2	95.8	0.0	100
Budget 2014-15 (in Rs. Crores)									
	0.0	0.0	0.0	0.0	0.0	0.3	6.8	0.0	7.1
Revised estimates 2013-14 (in Rs. Crores)									
	0.0	0.0	0.0	0.0	0.0	0.0	2.9	0.0	2.9



## What is the status of work in your ward budget 2014-15?



## 3.6 Cr. (50.7%)

#### **Current Works**

What are the new works planned for 14-15?

## 1.0 Cr. (14.1%)

#### **Spillover Works**

How many projects from past years remain incomplete?

## 2.4 Cr. (33.8%)

#### **Pending Bills**

How much of your budget will go towards paying off bills from last year?


## 0.1 Cr.<sub>(1.4%)</sub>

#### **Unassigned Works**

Where's the status of work for these projects?



## What other funds are there in Budget 2014-15 to develop your Ward?



#### Funds for your Zone (48 Wards)













<sup>\*</sup> The funds for your AC are those funds which do not have the ward specified but can be assigned to any or all wards in your AC. The same applies for funds in your zone and the city. Speak to your corporator requesting for allocation from these buckets.



www.ichangemycity.com/budget

Area:

\*Inner Ward / Outer Ward :

#### INNER WARD

WQS 2013 Rank

\*Inner Wards are mostly BMP Wards. Outer Wards were newly added to BMP in 2009.

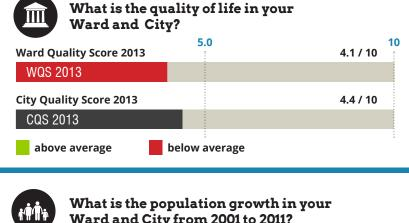
#076 GAYATHRI NAGAR

**Smt. Chethan Gowda** 

**Assembly Constituency (AC):** 

**MALLESHWARAM** 

**WEST BANGALORE** 



144/198

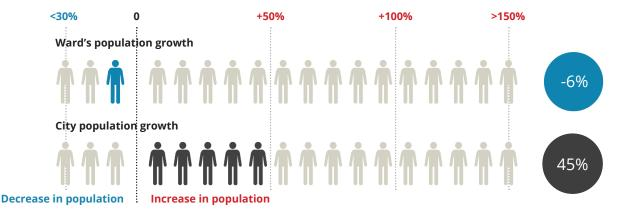


Ward and City from 2001 to 2011?

33 236 **Ward Population 2011** 

35,389

Ward Population 2001





What is your Ward's share in Budget 2014-15?



is your Ward's share in **Budget 2014-15** 



is the average share of a Ward in Budget 2014-15

Rs.3,026 is allocated to every citizen in your ward



Have you got enough funds for your Ward, compared to what other Wards have got?

Your WQS is below average, your population growth is low and your per capita allocation is high

#### How will you:

- Improve your Ward Quality Score
- Deal with your Ward's population growth
- Meet urgent needs of citizens in your Ward





www.ichangemycity.com/budget



















= Total

Roads

Footpaths

Storm
Water
Drains

Garbage

Public

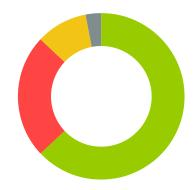
Playgrounds, Parks & I

Other Infrastructure & Services Others

			Water Drains		Amenities	Parks & Lakes	Intrastructure & Services		
	Percentage (%)								
	2.0	0.0	19.8	0.0	1.0	0.0	77.2	0.0	100
Budget 2014-15 (in Rs. Crores)									
	0.2	0.0	2.0	0.0	0.1	0.0	7.8	0.0	10.1
Revised estimates 2013-14 (in Rs. Crores)									
	0.0	0.0	0.0	0.0	0.1	0.0	2.9	0.0	3.0



## What is the status of work in your ward budget 2014-15?



6.4 Cr. (63.4%)

#### **Current Works**

What are the new works planned for 14-15?

1.0 Cr. (9.9%)

#### **Spillover Works**

How many projects from past years remain incomplete?

2.4 Cr. (23.7%)

#### **Pending Bills**

How much of your budget will go towards paying off bills from last year?


0.3 Cr. (3.0%)

#### **Unassigned Works**

Where's the status of work for these projects?



#### What other funds are there in Budget 2014-15 to develop your Ward?



#### Funds for your Zone (48 Wards)







## Funds not assigned to any Ward/AC/Zone (all 198 Wards)





242

<sup>\*</sup> The funds for your AC are those funds which do not have the ward specified but can be assigned to any or all wards in your AC. The same applies for funds in your zone and the city. Speak to your corporator requesting for allocation from these buckets.



www.ichangemycity.com/budget

Area:

\*Inner Ward / Outer Ward :

### INNFR WARD

WQS 2013 Rank

\*Inner Wards are mostly BMP Wards. Outer Wards were newly added to BMP in 2009.

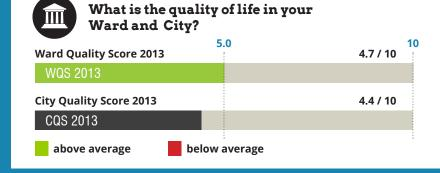
#077 DATTATREYA TEMPLE WARD

Sri. R S Sathyanarayana

Assembly Constituency (AC):

GANDHINAGAR

**WEST BANGALORE** 



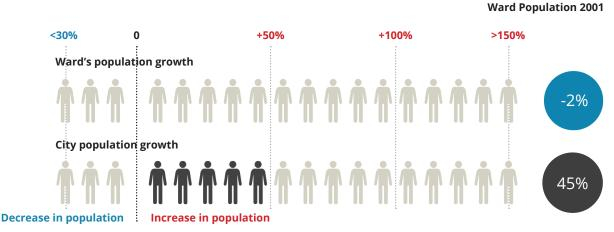
 $63/_{198}$ 



What is the population growth in your Ward and City from 2001 to 2011?

33 388 **Ward Population 2011** 

34,236





What is your Ward's share in Budget 2014-15?



is your Ward's share in **Budget 2014-15** 



is the average share of a Ward in Budget 2014-15

Rs.2,299 is allocated to every citizen in your ward



Have you got enough funds for your Ward, compared to what other Wards have got?

Your WQS is above average, your population growth is low and your per capita allocation is high

#### How will you:

- Improve your Ward Quality Score
- Deal with your Ward's population growth
- Meet urgent needs of citizens in your Ward





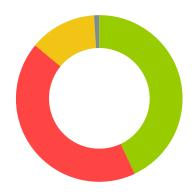
www.ichangemycity.com/budget



	Roads	Footpaths	Storm Water Drains	Garbage	Public Amenities	Playgrounds, Parks & Lakes	Other Infrastructure & Services	Others	
Perce	entage (%)								
	11.7	0.0	0.0	0.0	0.0	0.0	88.3	0.0	100
Budget 2014-15 (in Rs. Crores)									
	0.9	0.0	0.0	0.0	0.0	0.0	6.8	0.0	7.7
Revised estimates 2013-14 (in Rs. Crores)									
	0.0	0.0	0.0	0.0	0.0	0.0	2.9	0.0	2.9



## What is the status of work in your ward budget 2014-15?



3.3 Cr. (42.8%)

#### **Current Works**

What are the new works planned for 14-15?

1.0 Cr. (13.0%)

#### **Spillover Works**

How many projects from past years remain incomplete?

3.3 Cr. (42.9%)

#### **Pending Bills**

How much of your budget will go towards paying off bills from last year?

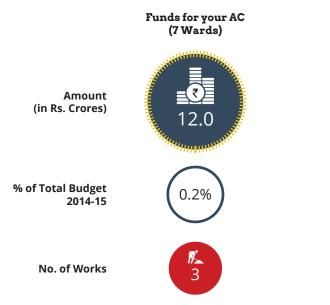
0.1 Cr.<sub>(1.3%)</sub>

#### **Unassigned Works**

Where's the status of work for these projects?



## What other funds are there in Budget 2014-15 to develop your Ward?



#### Funds for your Zone (48 Wards)





## Funds not assigned to any Ward/AC/Zone (all 198 Wards)





242

<sup>\*</sup> The funds for your AC are those funds which do not have the ward specified but can be assigned to any or all wards in your AC. The same applies for funds in your zone and the city. Speak to your corporator requesting for allocation from these buckets.



www.ichangemycity.com/budget

Area:

17 <sub>km²</sub>

\*Inner Ward / Outer Ward :

### **INNER WARD**

\*Inner Wards are mostly BMP Wards. Outer Wards were newly added to BMP in 2009.

#078 PULIKESHINAGAR

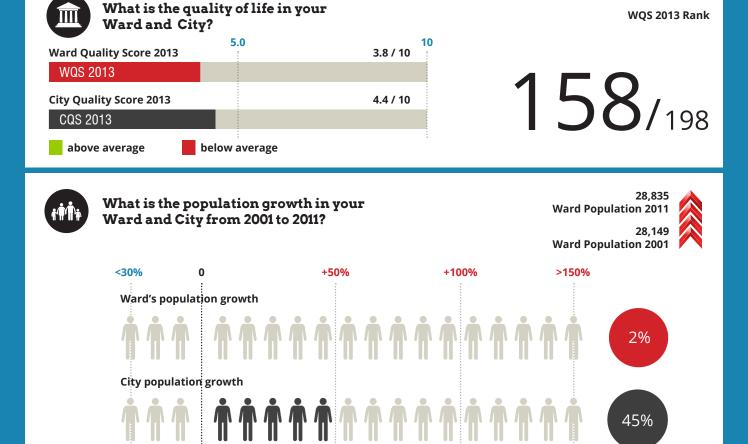
Sri. Abdul Rakeeb Zakir

Assembly Constituency (AC):

**PULAKESHINAGAR** 

Zone:

EAST BANGALORE





What is your Ward's share in Budget 2014-15?



**Decrease in population** 

6.8Cr

is your Ward's share in Budget 2014-15



9.8Cr

is the average share of a Ward in Budget 2014-15

Rs.2,370 is allocated to every citizen in your ward



Have you got enough funds for your Ward, compared to what other Wards have got?

Your WQS is below average, your population growth is low and your per capita allocation is high

#### How will you:

- Improve your Ward Quality Score
- Deal with your Ward's population growth
- Meet urgent needs of citizens in your Ward







www.ichangemycity.com/budget



















Total

Footpaths

Storm

Garbage

Public

Playgrounds, Parks &


Other

Others

	noud	Tootpatiio	Water Drains	Garbage	Amenities	Parks & Lakes	Infrastructure & Services	Others	
	Percentage (%)								
	0.0	0.0	0.0	0.0	0.0	0.0	100.0	0.0	100
Budget 2014-15 (in Rs. Crores)									
	0.0	0.0	0.0	0.0	0.0	0.0	6.8	0.0	6.8
Revised estimates 2013-14 (in Rs. Crores)									
	0.0	0.0	0.0	0.0	0.0	0.0	2.9	0.0	2.9



#### What is the status of work in your ward budget 2014-15?



3.3 Cr. (48.5%)

#### **Current Works**

What are the new works planned for 14-15?

## Cr. (14.7%)

#### **Spillover Works**

How many projects from past years remain incomplete?

## 2.4 Cr. (35.3%)

#### **Pending Bills**

How much of your budget will go towards paying off bills from last year?


## 0.1 Cr.<sub>(1.5%)</sub>

#### **Unassigned Works**

Where's the status of work for these projects?



#### What other funds are there in Budget 2014-15 to develop your Ward?



#### Funds for your Zone (35 Wards)













<sup>\*</sup> The funds for your AC are those funds which do not have the ward specified but can be assigned to any or all wards in your AC. The same applies for funds in your zone and the city. Speak to your corporator requesting for allocation from these buckets.



www.ichangemycity.com/budget

Area:

\*Inner Ward / Outer Ward :

#### INNFR WARD

\*Inner Wards are mostly BMP Wards. Outer Wards were newly added to BMP in 2009.

#079 SARVAGNA NAGAR

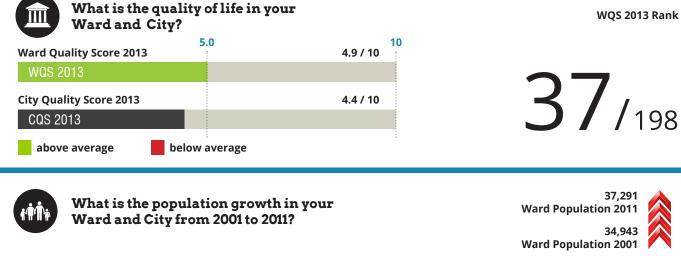
Smt. G Bhuvaneshwari

**Assembly Constituency (AC):** 

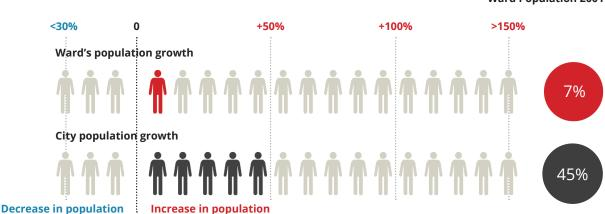
C V RAMAN NAGAR

Zone:

EAST BANGALORE



37/198





What is your Ward's share in Budget 2014-15?



is your Ward's share in **Budget 2014-15** 



is the average share of a Ward in Budget 2014-15

Rs.1,833 is allocated to every citizen in your ward



Have you got enough funds for your Ward, compared to what other Wards have got?

Your WQS is above average, your population growth is low and your per capita allocation is low

#### How will you:

- Improve your Ward Quality Score
- Deal with your Ward's population growth
- Meet urgent needs of citizens in your Ward





www.ichangemycity.com/budget











Public

Amenities

0.0









Total

Roads

Percentage (%)

0.0

0.0

Footpaths

0.0

Storm Water Drains

0.0

Garbage

Playgrounds, Parks & Lakes

Other Infrastructure & Services

Others

Revised estimat	es 201
0.0	Λ

0.0

0.0

0.0

0.0

0.0

0.0

0.0

6.8

100.0

0.0

0.0

6.8

100

13-14 (in Rs. Crores)

Budget 2014-15 (in Rs. Crores)

0.0

0.0

0.0

0.0

0.0

2.9

0.0



#### What is the status of work in your ward budget 2014-15?



3.3 Cr. (48.5%)

What are the new works planned for 14-15?

(14.7%)

#### **Spillover Works**

How many projects from past years remain incomplete?

2.4 Cr. (35.3%)

#### **Pending Bills**

How much of your budget will go towards paying off bills from last year?


0.1 Cr.<sub>(1.5%)</sub>

#### **Unassigned Works**

Where's the status of work for these projects?



#### What other funds are there in Budget 2014-15 to develop your Ward?



#### Funds for your Zone (35 Wards)













<sup>\*</sup> The funds for your AC are those funds which do not have the ward specified but can be assigned to any or all wards in your AC. The same applies for funds in your zone and the city. Speak to your corporator requesting for allocation from these buckets.



www.ichangemycity.com/budget

Area:

 $2.1_{\mathrm{km}^2}$ 

\*Inner Ward / Outer Ward :

### **INNER WARD**

\*Inner Wards are mostly BMP Wards.
Outer Wards were newly added to BMP in 2009.

#080 HOYSALA NAGAR

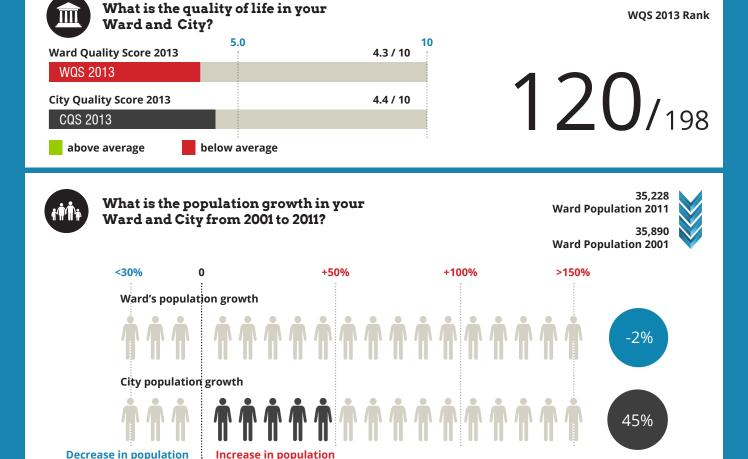
**Smt. Savitha Ramesh** 

**Assembly Constituency (AC):** 

C V RAMAN NAGAR

Zone:

EAST BANGALORE





What is your Ward's share in Budget 2014-15?



6.9 Cr

is your Ward's share in Budget 2014-15



9.8Cr

is the average share of a Ward in Budget 2014-15

Rs.1,953 is allocated to every citizen in your ward



Have you got enough funds for your Ward, compared to what other Wards have got?

Your WQS is below average, your population growth is low and your per capita allocation is low

#### How will you:

- Improve your Ward Quality Score
- Deal with your Ward's population growth
- Meet urgent needs of citizens in your Ward





www.ichangemycity.com/budget



















Total

Roads

Percentage (%)

1.4

Footpaths

Storm Water Drains

0.0

Garbage

Public Amenities

Playgrounds, Parks & Lakes

Other Infrastructure & Services

98.6

Others

0.0

'	J. 1	0.0
Revised	estimates	2013-

Budget 2014-15 (in Rs. Crores)

0.1  $\cap$ 

0.0

0.0

0.0

0.0

0.0

0.0

0.0

0.0

6.8

0.0

100

-14 (in Rs. Crores)

0.0

0.0

0.0

0.0

0.0

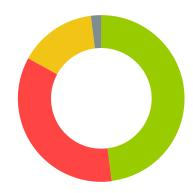
0.0

2.9

0.0



#### What is the status of work in your ward budget 2014-15?



3.3 Cr. (47.8%)

What are the new works planned for 14-15?

(14.5%)

#### **Spillover Works**

How many projects from past years remain incomplete?

2.4 Cr. (34.8%)

#### **Pending Bills**

How much of your budget will go towards paying off bills from last year?


0.2 Cr. (2.9%)

#### **Unassigned Works**

Where's the status of work for these projects?



#### What other funds are there in Budget 2014-15 to develop your Ward?



#### Funds for your Zone (35 Wards)













<sup>\*</sup> The funds for your AC are those funds which do not have the ward specified but can be assigned to any or all wards in your AC. The same applies for funds in your zone and the city. Speak to your corporator requesting for allocation from these buckets.



www.ichangemycity.com/budget

Area:

5.7 km<sup>2</sup>

\*Inner Ward / Outer Ward :

### **OUTER WARD**

\*Inner Wards are mostly BMP Wards.
Outer Wards were newly added to BMP in 2009.

#081 VIJNANA NAGAR

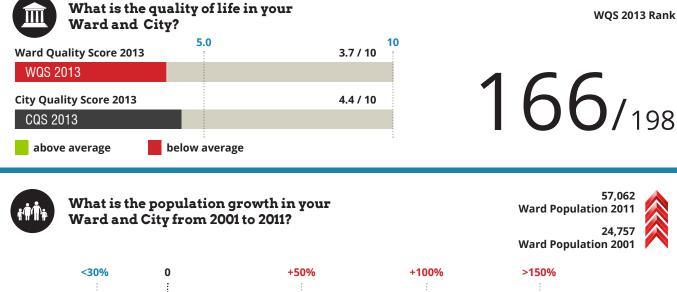
Smt. Geetha Vivekananda

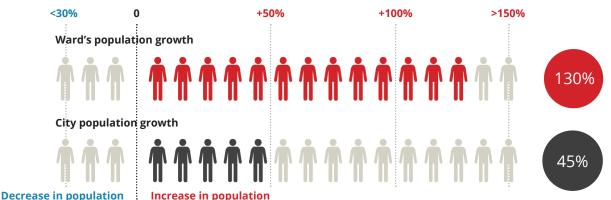
Assembly Constituency (AC):

K R PURAM

Zone:

MAHADEVAPURA









12.0 cr.

is your Ward's share in Budget 2014-15



9.8Cr

is the average share of a Ward in Budget 2014-15

Rs.2,117 is allocated to every citizen in your ward



## Have you got enough funds for your Ward, compared to what other Wards have got?

Your WQS is below average, your population growth is high and your per capita allocation is low

#### How will you:

- Improve your Ward Quality Score
- Deal with your Ward's population growth
- Meet urgent needs of citizens in your Ward





www.ichangemycity.com/budget



















Total

Roads

Percentage (%)

18.3

Footpaths

0.0

Storm Water Drains

0.0

Garbage

Public Amenities

Playgrounds, Parks & Lakes

0.0

Other Infrastructure & Services

81.7

Others

0.0

2.2	0.0	

Budget 2014-15 (in Rs. Crores)

0.0

0.0

0.0

0.0

0.0

0.0

9.8

0.0

12.0

100

Revised estimates 2013-14 (in Rs. Crores)

0.0

0.0

0.0

0.0

0.0

0.0

4.4

0.0



#### What is the status of work in your ward budget 2014-15?



4.4 Cr. (36.7%)

#### **Current Works**

What are the new works planned for 14-15?

1.6 Cr. (13.3%)

#### **Spillover Works**

How many projects from past years remain incomplete?

5.9 Cr. (49.2%)

How much of your budget will go towards paying off bills from last year?

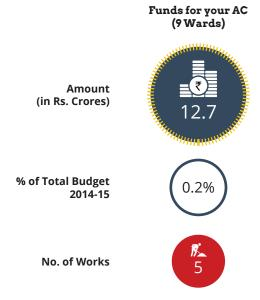
0.1 Cr. (0.8%)

#### **Unassigned Works**

Where's the status of work for these projects?



#### What other funds are there in Budget 2014-15 to develop your Ward?



#### Funds for your Zone (15 Wards)













<sup>\*</sup> The funds for your AC are those funds which do not have the ward specified but can be assigned to any or all wards in your AC. The same applies for funds in your zone and the city. Speak to your corporator requesting for allocation from these buckets.



www.ichangemycity.com/budget

Area:

6.8 km $^{2}$ 

\*Inner Ward / Outer Ward :

#### **OUTER WARD**

\*Inner Wards are mostly BMP Wards.
Outer Wards were newly added to BMP in 2009.

#082 GARUDACHAR PALYA

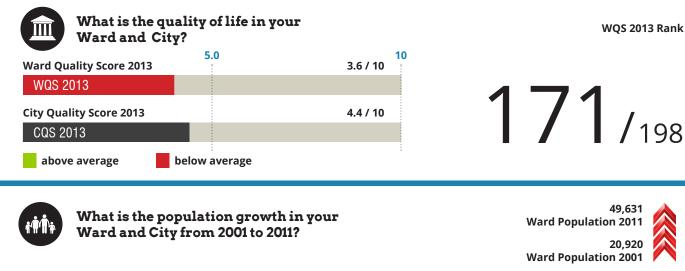
Sri. N Pillappa

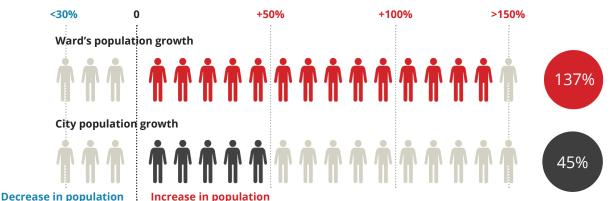
Assembly Constituency (AC):

MAHADEVAPURA

Zone:

**MAHADEVAPURA** 







What is your Ward's share in Budget 2014-15?



9.8 Cr.

is your Ward's share in Budget 2014-15



9.8Cr

is the average share of a Ward in Budget 2014-15

Rs.1,990 is allocated to every citizen in your ward



Have you got enough funds for your Ward, compared to what other Wards have got?

Your WQS is below average, your population growth is high and your per capita allocation is low

#### How will you:

- Improve your Ward Quality Score
- Deal with your Ward's population growth
- Meet urgent needs of citizens in your Ward





www.ichangemycity.com/budget



















Total

Roads

Percentage (%)

0.0

0.0

Footpaths

0.0

Storm Water Drains

0.0

Garbage

Public Amenities

0.0

Playgrounds, Parks & Lakes

0.0

Other Infrastructure & Services

100.0

Others

0.0

Revised estimat	es 201
0.0	0.0

0.0

0.0

0.0

0.0

0.0

0.0

9.8

9.8 0.0

3-14 (in Rs. Crores)

Budget 2014-15 (in Rs. Crores)

0.0

0.0

0.0

0.0

0.0

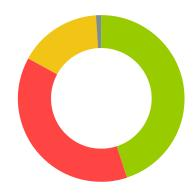
4.4

0.0

100



#### What is the status of work in your ward budget 2014-15?



4.4 Cr. (44.9%)

#### **Current Works**

What are the new works planned for 14-15?

1.6 Cr. (16.3%)

#### **Spillover Works**

How many projects from past years remain incomplete?

3.7 Cr. (37.8%)

#### **Pending Bills**

How much of your budget will go towards paying off bills from last year?


0.1 Cr.<sub>(1.0%)</sub>

#### **Unassigned Works**

Where's the status of work for these projects?



#### What other funds are there in Budget 2014-15 to develop your Ward?



#### Funds for your Zone (15 Wards)













<sup>\*</sup> The funds for your AC are those funds which do not have the ward specified but can be assigned to any or all wards in your AC. The same applies for funds in your zone and the city. Speak to your corporator requesting for allocation from these buckets.



www.ichangemycity.com/budget

Area:

\*Inner Ward / Outer Ward :

#### OUTFR WARD

WQS 2013 Rank

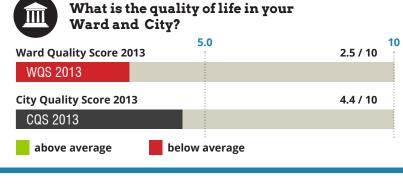
\*Inner Wards are mostly BMP Wards. Outer Wards were newly added to BMP in 2009.

#083 KADUGODI

Sri. K N Anjaneya Reddy

Assembly Constituency (AC): MAHADEVAPURA

**MAHADEVAPURA** 



196/198



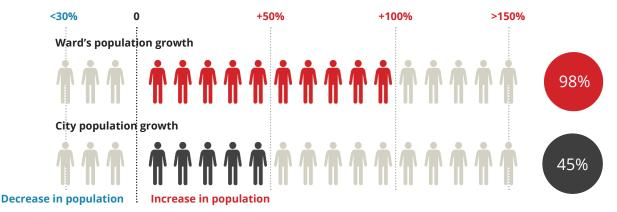
What is the population growth in your Ward and City from 2001 to 2011?

43 942 **Ward Population 2011** 

22,205

Ward Population 2001







What is your Ward's share in Budget 2014-15?



is your Ward's share in **Budget 2014-15** 



is the average share of a Ward in Budget 2014-15

Rs.2,248 is allocated to every citizen in your ward



Have you got enough funds for your Ward, compared to what other Wards have got?

Your WQS is below average, your population growth is high and your per capita allocation is low

#### How will you:

- Improve your Ward Quality Score
- Deal with your Ward's population growth
- Meet urgent needs of citizens in your Ward





www.ichangemycity.com/budget



















Total

Roads

Percentage (%)

0.0

0.0

Footpaths

0.0

Storm Water Drains

0.0

Garbage

Public Amenities

0.0

Playgrounds, Parks & Lakes

0.0

Other Infrastructure & Services

100.0

Others

0.0

Revised estimat	es 201
0.0	0.0

0.0

0.0

0.0

0.0

0.0

0.0

9.8

9.8 0.0

3-14 (in Rs. Crores)

Budget 2014-15 (in Rs. Crores)

0.0

0.0

0.0

0.0

0.0


4.4

0.0

100



#### What is the status of work in your ward budget 2014-15?



4.4 Cr. (44.9%)

#### **Current Works**

What are the new works planned for 14-15?

1.6 Cr. (16.3%)

#### **Spillover Works**

How many projects from past years remain incomplete?

3.7 Cr. (37.8%)

#### **Pending Bills**

How much of your budget will go towards paying off bills from last year?


0.1 Cr.<sub>(1.0%)</sub>

#### **Unassigned Works**

Where's the status of work for these projects?



#### What other funds are there in Budget 2014-15 to develop your Ward?



#### Funds for your Zone (15 Wards)













<sup>\*</sup> The funds for your AC are those funds which do not have the ward specified but can be assigned to any or all wards in your AC. The same applies for funds in your zone and the city. Speak to your corporator requesting for allocation from these buckets.



www.ichangemycity.com/budget

Area:

 $12.7_{\rm km^2}$ 

\*Inner Ward / Outer Ward :

#### **OUTER WARD**

WQS 2013 Rank

\*Inner Wards are mostly BMP Wards.
Outer Wards were newly added to BMP in 2009.

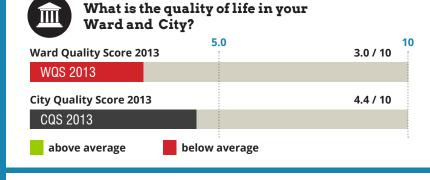
#084 HAGADUR

Sri. H A Srinivasa

Assembly Constituency (AC): MAHADEVAPURA

Zone:

**MAHADEVAPURA** 



190/198



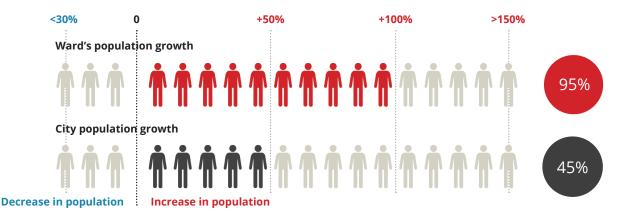
What is the population growth in your Ward and City from 2001 to 2011?

50,556 Ward Population 2011

25,915

25,915 Ward Population 2001







What is your Ward's share in Budget 2014-15?



9.8 Cr.

is your Ward's share in Budget 2014-15



9.8Cr

is the average share of a Ward in Budget 2014-15

Rs.1,954 is allocated to every citizen in your ward



Have you got enough funds for your Ward, compared to what other Wards have got?

Your WQS is below average, your population growth is high and your per capita allocation is low

#### How will you:

- Improve your Ward Quality Score
- Deal with your Ward's population growth
- Meet urgent needs of citizens in your Ward





www.ichangemycity.com/budget



















Total

Roads

Percentage (%)

0.0

0.0

Footpaths

0.0

Storm Water Drains

0.0

Garbage

Public Amenities

0.0

Playgrounds, Parks & Lakes

0.0

Other Infrastructure & Services

100.0

Others

0.0

Revised estimat	es 201
0.0	0.0

0.0

0.0

0.0

0.0

0.0

0.0

9.8

9.8 0.0

3-14 (in Rs. Crores)

Budget 2014-15 (in Rs. Crores)

0.0

0.0

0.0

0.0

0.0


4.4

0.0

100



#### What is the status of work in your ward budget 2014-15?



4.4 Cr. (44.9%)

#### **Current Works**

What are the new works planned for 14-15?

1.6 Cr. (16.3%)

#### **Spillover Works**

How many projects from past years remain incomplete?

3.7 Cr. (37.8%)

#### **Pending Bills**

How much of your budget will go towards paying off bills from last year?


0.1 Cr.<sub>(1.0%)</sub>

#### **Unassigned Works**

Where's the status of work for these projects?



#### What other funds are there in Budget 2014-15 to develop your Ward?



#### Funds for your Zone (15 Wards)













<sup>\*</sup> The funds for your AC are those funds which do not have the ward specified but can be assigned to any or all wards in your AC. The same applies for funds in your zone and the city. Speak to your corporator requesting for allocation from these buckets.



www.ichangemycity.com/budget

Area:

 $12.1_{\rm km^2}$ 

\*Inner Ward / Outer Ward :

#### **OUTER WARD**

WQS 2013 Rank

\*Inner Wards are mostly BMP Wards.
Outer Wards were newly added to BMP in 2009.

#085 DODDA NEKKUNDI

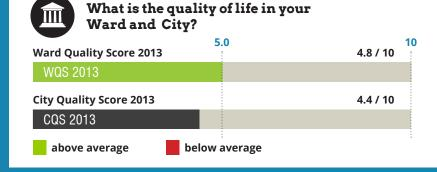
Sri. N R Sridhar Reddy

Assembly Constituency (AC):

**MAHADEVAPURA** 

Zone :

**MAHADEVAPURA** 



55/198

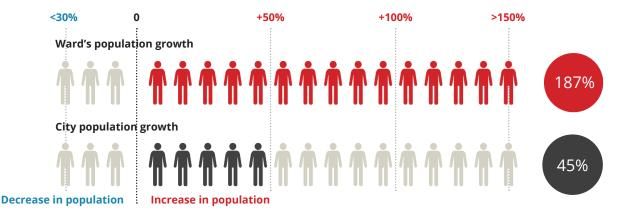
###

What is the population growth in your Ward and City from 2001 to 2011?

63,083 Ward Population 2011

22,016 Ward Population 2001







What is your Ward's share in Budget 2014-15?



10.1 cr.

is your Ward's share in Budget 2014-15



9.8Cr

is the average share of a Ward in Budget 2014-15

Rs.1,602 is allocated to every citizen in your ward



Have you got enough funds for your Ward, compared to what other Wards have got?

Your WQS is above average, your population growth is high and your per capita allocation is low

How will you:

- Improve your Ward Quality Score
- Deal with your Ward's population growth
- Meet urgent needs of citizens in your Ward





www.ichangemycity.com/budget











Amenities

0.0









Total

Roads

Percentage (%)

1.0

Footpaths

0.0

Storm
Water
Drains

0.0

Garbage

Public

Playgrounds, Parks & Lakes

2.0

Other Infrastructure & Services

97.0

Others

0.0

Budget 2014-15	(in Rs. Crores)
0.1	0.0

0.0

0.0

0.0

0.0

0.2

9.8

0.0

10.1

100

Revised estimates 2013-14 (in Rs. Crores)

0.0

0.0

0.0

0.0

0.0

0.1

4.4

0.0



#### What is the status of work in your ward budget 2014-15?



4.4 Cr. (43.6%)

#### **Current Works**

What are the new works planned for 14-15?

1.6 Cr. (15.8%)

#### **Spillover Works**

How many projects from past years remain incomplete?

3.8 Cr. (37.6%)

#### **Pending Bills**

How much of your budget will go towards paying off bills from last year?


0.3 Cr. (3.0%)

#### **Unassigned Works**

Where's the status of work for these projects?



#### What other funds are there in Budget 2014-15 to develop your Ward?



#### Funds for your Zone (15 Wards)













<sup>\*</sup> The funds for your AC are those funds which do not have the ward specified but can be assigned to any or all wards in your AC. The same applies for funds in your zone and the city. Speak to your corporator requesting for allocation from these buckets.



www.ichangemycity.com/budget

Area:

\*Inner Ward / Outer Ward :

#### OUTFR WARD

WQS 2013 Rank

\*Inner Wards are mostly BMP Wards. Outer Wards were newly added to BMP in 2009.

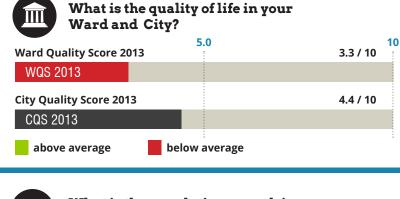


**Smt. J Varalakshmi** 

Assembly Constituency (AC):

MAHADEVAPURA

**MAHADEVAPURA** 



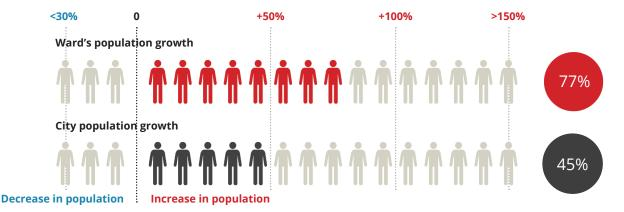
 $180_{198}$ 



What is the population growth in your Ward and City from 2001 to 2011?

39 768 **Ward Population 2011** 

22,489 Ward Population 2001





What is your Ward's share in Budget 2014-15?



is your Ward's share in **Budget 2014-15** 



is the average share of a Ward in Budget 2014-15

Rs.2,911 is allocated to every citizen in your ward



Have you got enough funds for your Ward, compared to what other Wards have got?

Your WQS is below average, your population growth is high and your per capita allocation is high

#### How will you:

- Improve your Ward Quality Score
- Deal with your Ward's population growth
- Meet urgent needs of citizens in your Ward







www.ichangemycity.com/budget



















= Total

Roads

Footpaths

Storm Water Drains Garbage

Public Amenities

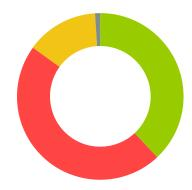
Playgrounds, Parks & Lakes

Other Infrastructure & Services Others

Percentage (%)									
	0.0	0.0	0.0	0.0	0.0	0.0	100.0	0.0	100
Budget 2014-15 (in Rs. Crores)									
	0.0	0.0	0.0	0.0	0.0	0.0	11.5	0.0	11.5
Revised estimates 2013-14 (in Rs. Crores)									
	0.0	0.0	0.0	0.0	0.0	0.0	4.7	0.0	4.7



## What is the status of work in your ward budget 2014-15?



4.4 Cr. (38.3%)

#### **Current Works**

What are the new works planned for 14-15?

1.6 Cr. (13.9%)

#### **Spillover Works**

How many projects from past years remain incomplete?

5.4 Cr. (46.9%)

#### **Pending Bills**

How much of your budget will go towards paying off bills from last year?


0.1 Cr. (0.9%)

#### **Unassigned Works**

Where's the status of work for these projects?



#### What other funds are there in Budget 2014-15 to develop your Ward?



## Funds for your Zone (15 Wards)







## Funds not assigned to any Ward/AC/Zone (all 198 Wards)





242

<sup>\*</sup> The funds for your AC are those funds which do not have the ward specified but can be assigned to any or all wards in your AC. The same applies for funds in your zone and the city. Speak to your corporator requesting for allocation from these buckets.



www.ichangemycity.com/budget

Area:

6.8 km<sup>2</sup>

\*Inner Ward / Outer Ward :

#### **OUTER WARD**

\*Inner Wards are mostly BMP Wards.
Outer Wards were newly added to BMP in 2009.

#087 HAL AIRPORT WARD

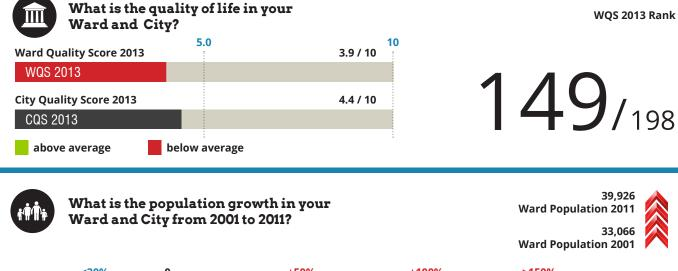
Sri. Siddalingaiah

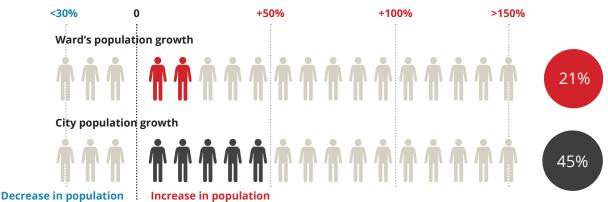
Assembly Constituency (AC) :

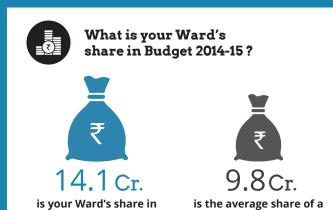
K R PURAM

Zone:

MAHADEVAPURA







Rs.3,532 is allocated to every citizen in your ward

Ward in Budget 2014-15



## Have you got enough funds for your Ward, compared to what other Wards have got?

Your WQS is below average, your population growth is low and your per capita allocation is high

#### How will you:

- Improve your Ward Quality Score
- Deal with your Ward's population growth
- Meet urgent needs of citizens in your Ward

"Consult your Ward Committee and speak in the Council about your Ward's share in Budget 2014-15. Meet and discuss with BBMP officials about the projects in your Ward."

**Budget 2014-15** 





www.ichangemycity.com/budget











0.0



Amenities

0.0









Total

Roads

Percentage (%)

Footpaths

Storm Water Drains

0.0

Garbage

Public

Playgrounds, Parks &

Lakes

0.0

Other Infrastructure & Services

Others

0.0

16.3	0.0
Budget 2014-15	in Rs. Crores)

2.3 0.0

0.0

0.0

0.0

0.0

11.8

83.7

0.0

14.1

100

Revised estimates 2013-14 (in Rs. Crores)

0.0 0.0

0.0

0.0

0.0

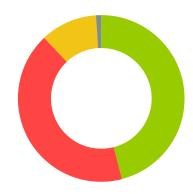
0.0

4.4

0.0



#### What is the status of work in your ward budget 2014-15?



## 6.5 Cr. (46.1%)

#### **Current Works**

What are the new works planned for 14-15?

1.6 Cr. (11.4%)

#### **Spillover Works**

How many projects from past years remain incomplete?

5.9 Cr. (41.8%)

How much of your budget will go towards paying off bills from last year?


0.1 Cr. (0.7%)

#### **Unassigned Works**

Where's the status of work for these projects?



#### What other funds are there in Budget 2014-15 to develop your Ward?



#### Funds for your Zone (15 Wards)













<sup>\*</sup> The funds for your AC are those funds which do not have the ward specified but can be assigned to any or all wards in your AC. The same applies for funds in your zone and the city. Speak to your corporator requesting for allocation from these buckets.



www.ichangemycity.com/budget

Area:

 $\left[\begin{array}{c} 0 \\ \text{km}^2 \end{array}\right]$ 

\*Inner Ward / Outer Ward :

#### **INNER WARD**

\*Inner Wards are mostly BMP Wards. Outer Wards were newly added to BMP in 2009.

#088 JEEVANBHIMA NAGAR

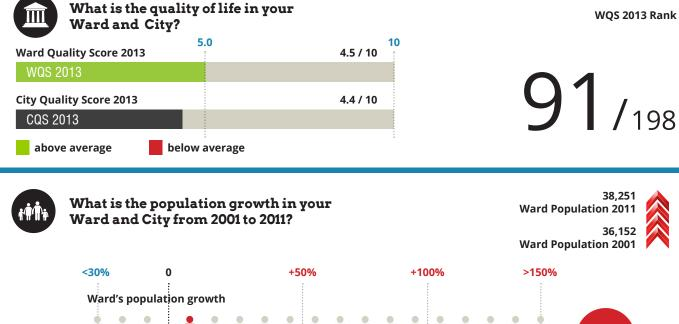
Sri. K Chandrashekar

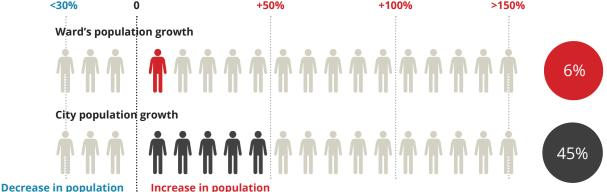
**Assembly Constituency (AC):** 

C V RAMAN NAGAR

Zone:

EAST BANGALORE







What is your Ward's share in Budget 2014-15?



6.8 Cr.

is your Ward's share in Budget 2014-15



9.8Cr

is the average share of a Ward in Budget 2014-15

Rs.1,787 is allocated to every citizen in your ward



Have you got enough funds for your Ward, compared to what other Wards have got?

Your WQS is average, your population growth is low and your per capita allocation is low

#### How will you:

- Improve your Ward Quality Score
- Deal with your Ward's population growth
- Meet urgent needs of citizens in your Ward





www.ichangemycity.com/budget











Public

Amenities

0.0









Total

Roads

Percentage (%)

0.0

0.0

Footpaths

Storm Water Drains

0.0

Garbage

Playgrounds, Parks & Lakes

Other Infrastructure & Services

Others

Revised estimate	s 2013
0.0	0.0

0.0

0.0

0.0

0.0

0.0

0.0

0.0

0.0

6.8

100.0

0.0

0.0

6.8

100

3-14 (in Rs. Crores)

0.0

Budget 2014-15 (in Rs. Crores)

0.0

0.0

0.0

0.0

0.0

2.9

0.0



#### What is the status of work in your ward budget 2014-15?



3.3 Cr. (48.5%)

What are the new works planned for 14-15?

(14.7%)

#### **Spillover Works**

How many projects from past years remain incomplete?

2.4 Cr. (35.3%)

#### **Pending Bills**

How much of your budget will go towards paying off bills from last year?


0.1 Cr.<sub>(1.5%)</sub>

#### **Unassigned Works**

Where's the status of work for these projects?



#### What other funds are there in Budget 2014-15 to develop your Ward?



#### Funds for your Zone (35 Wards)













<sup>\*</sup> The funds for your AC are those funds which do not have the ward specified but can be assigned to any or all wards in your AC. The same applies for funds in your zone and the city. Speak to your corporator requesting for allocation from these buckets.



www.ichangemycity.com/budget

Area:

0.9 km

\*Inner Ward / Outer Ward:

#### **INNER WARD**

WQS 2013 Rank

\*Inner Wards are mostly BMP Wards. Outer Wards were newly added to BMP in 2009.

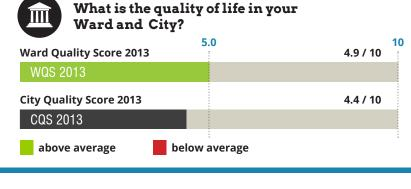
#089 JOGUPALYA

**Sri. M Gowtham Kumar** Assembly Constituency (AC):

**SHANTHINAGAR** 

Zone:

**EAST BANGALORE** 



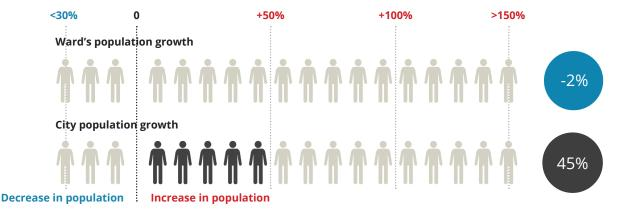
42/198



What is the population growth in your Ward and City from 2001 to 2011?

33,793 Ward Population 2011

34,611 Ward Population 2001





What is your Ward's share in Budget 2014-15?



6.9 Cr

is your Ward's share in Budget 2014-15



9 8 Cr

is the average share of a Ward in Budget 2014-15

Rs.2,036 is allocated to every citizen in your ward



Have you got enough funds for your Ward, compared to what other Wards have got?

Your WQS is above average, your population growth is low and your per capita allocation is low

#### How will you:

- Improve your Ward Quality Score
- Deal with your Ward's population growth
- Meet urgent needs of citizens in your Ward





www.ichangemycity.com/budget





















= Total

Footpaths

Storm Water Drains

Garbage

Public Amenities

Playgrounds, Parks &

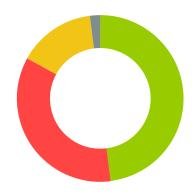
Other Infrastructure & Services

Others

		Drains			Lakes	& Services		
Percentage (%)								
1.4	0.0	0.0	0.0	0.0	0.0	98.6	0.0	100
Budget 2014-15 (i	n Rs. Crore	s)						
0.1	0.0	0.0	0.0	0.0	0.0	6.8	0.0	6.9
Revised estimate	s 2013-14 (i	n Rs. Crores	)					
0.0	0.0	0.0	0.0	0.0	0.0	2.9	0.0	2.9



## What is the status of work in your ward budget 2014-15?



3.3 Cr. (47.8%)

#### **Current Works**

What are the new works planned for 14-15?

## 1.0 Cr. (14.5%)

#### **Spillover Works**

How many projects from past years remain incomplete?

## 2.4 Cr. (34.8%)

#### **Pending Bills**

How much of your budget will go towards paying off bills from last year?


## 0.2 Cr. (2.9%)

#### **Unassigned Works**

Where's the status of work for these projects?



## What other funds are there in Budget 2014-15 to develop your Ward?



## Funds for your Zone (35 Wards)













<sup>\*</sup> The funds for your AC are those funds which do not have the ward specified but can be assigned to any or all wards in your AC. The same applies for funds in your zone and the city. Speak to your corporator requesting for allocation from these buckets.



www.ichangemycity.com/budget

Area:

\*Inner Ward / Outer Ward :

#### INNER WARD

WQS 2013 Rank

\*Inner Wards are mostly BMP Wards. Outer Wards were newly added to BMP in 2009.

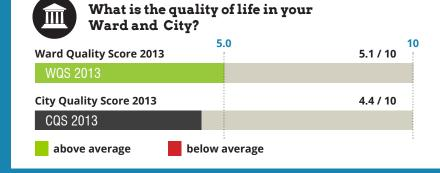
#090 HALSOOR

Sri. R Uday Kumar

**Assembly Constituency (AC):** SHIVAJINAGAR

Zone:

EAST BANGALORE



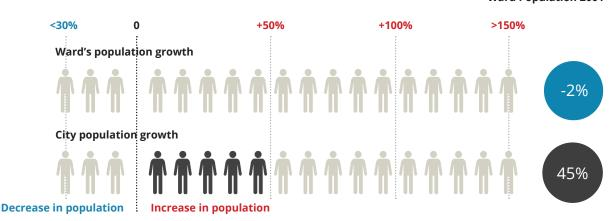


What is the population growth in your Ward and City from 2001 to 2011?

35 090 **Ward Population 2011** 

35,891

Ward Population 2001





What is your Ward's share in Budget 2014-15?



is your Ward's share in **Budget 2014-15** 



is the average share of a Ward in Budget 2014-15

Rs.3,145 is allocated to every citizen in your ward



Have you got enough funds for your Ward, compared to what other Wards have got?

Your WQS is above average, your population growth is low and your per capita allocation is high

#### How will you:

- Improve your Ward Quality Score
- Deal with your Ward's population growth
- Meet urgent needs of citizens in your Ward





www.ichangemycity.com/budget





















Roads

Footpaths

Storm Water Drains Garbage

Public

Playgrounds, Parks &

Other Infrastructure & Services Others

		Drains		Amenities	Lakes	& Services		
Percentage (%)								
36.4	0.0	0.0	0.0	0.0	1.8	61.8	0.0	100
Budget 2014-15 (	in Rs. Crore	es)						
4.0	0.0	0.0	0.0	0.0	0.2	6.8	0.0	11.0
Revised estimate	sed estimates 2013-14 (in Rs. Crores)							
0.0	0.0	0.0	0.0	0.0	0.2	2.9	0.0	3.1



## What is the status of work in your ward budget 2014-15?



3.3 Cr. (30.0%)

#### **Current Works**

What are the new works planned for 14-15?

## 1.0 Cr. (9.1%)

#### **Spillover Works**

How many projects from past years remain incomplete?

## 2.4 Cr. (21.8%)

#### **Pending Bills**

How much of your budget will go towards paying off bills from last year?

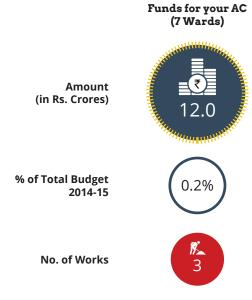
4.3 Cr. (39.1%)

#### **Unassigned Works**

Where's the status of work for these projects?



## What other funds are there in Budget 2014-15 to develop your Ward?



## Funds for your Zone (35 Wards)







## Funds not assigned to any Ward/AC/Zone (all 198 Wards)





242

<sup>\*</sup> The funds for your AC are those funds which do not have the ward specified but can be assigned to any or all wards in your AC. The same applies for funds in your zone and the city. Speak to your corporator requesting for allocation from these buckets.



www.ichangemycity.com/budget

Area:

\*Inner Ward / Outer Ward :

#### INNER WARD

\*Inner Wards are mostly BMP Wards. Outer Wards were newly added to BMP in 2009.

#091 BHARATHI NAGAR

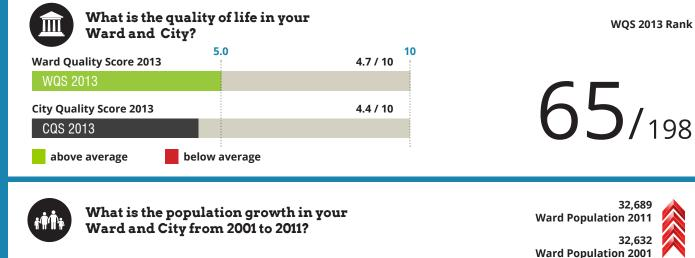
Sri. Shakeel Ahmad

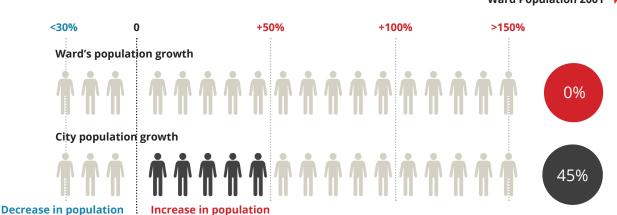
Assembly Constituency (AC):

SHIVAJINAGAR

Zone:

EAST BANGALORE







What is your Ward's share in Budget 2014-15?



is your Ward's share in **Budget 2014-15** 



is the average share of a Ward in Budget 2014-15

Rs.2,091 is allocated to every citizen in your ward



Have you got enough funds for your Ward, compared to what other Wards have got?

Your WQS is above average, your population growth is low and your per capita allocation is low

#### How will you:

- Improve your Ward Quality Score
- Deal with your Ward's population growth
- Meet urgent needs of citizens in your Ward







www.ichangemycity.com/budget



















Total

Footpaths

Storm

Garbage

Public

Playgrounds, Parks &


Other

Others

	noud	Tootpatiio	Water Drains	Garbage	Amenities	Parks & Lakes	Infrastructure & Services	Others	
	Percentage (%)								
	0.0	0.0	0.0	0.0	0.0	0.0	100.0	0.0	100
Budget 2014-15 (in Rs. Crores)									
	0.0	0.0	0.0	0.0	0.0	0.0	6.8	0.0	6.8
	Revised estimat	es 2013-14 (i	in Rs. Crores	i)					
	0.0	0.0	0.0	0.0	0.0	0.0	2.9	0.0	2.9



#### What is the status of work in your ward budget 2014-15?



3.3 Cr. (48.5%)

#### **Current Works**

What are the new works planned for 14-15?

## Cr. (14.7%)

#### **Spillover Works**

How many projects from past years remain incomplete?

## 2.4 Cr. (35.3%)

#### **Pending Bills**

How much of your budget will go towards paying off bills from last year?


### 0.1 Cr.<sub>(1.5%)</sub>

#### **Unassigned Works**

Where's the status of work for these projects?



#### What other funds are there in Budget 2014-15 to develop your Ward?



#### Funds for your Zone (35 Wards)













<sup>\*</sup> The funds for your AC are those funds which do not have the ward specified but can be assigned to any or all wards in your AC. The same applies for funds in your zone and the city. Speak to your corporator requesting for allocation from these buckets.



www.ichangemycity.com/budget

Area:

\*Inner Ward / Outer Ward :

### INNER WARD

WQS 2013 Rank

\*Inner Wards are mostly BMP Wards. Outer Wards were newly added to BMP in 2009.

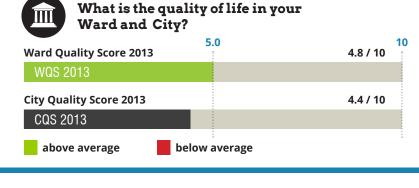
#092 SHIVAJI NAGAR

**Smt. Fareeda** 

**Assembly Constituency (AC):** SHIVAJINAGAR

Zone:

**EAST BANGALORE** 





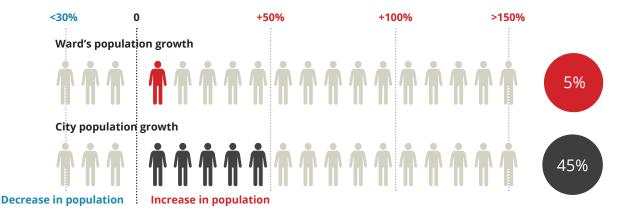
What is the population growth in your Ward and City from 2001 to 2011?

37,506 **Ward Population 2011** 

35,740

Ward Population 2001







What is your Ward's share in Budget 2014-15?



is your Ward's share in **Budget 2014-15** 



is the average share of a Ward in Budget 2014-15

Rs.1,876 is allocated to every citizen in your ward



Have you got enough funds for your Ward, compared to what other Wards have got?

Your WQS is above average, your population growth is low and your per capita allocation is low

#### How will you:

- Improve your Ward Quality Score
- Deal with your Ward's population growth
- Meet urgent needs of citizens in your Ward







www.ichangemycity.com/budget



















= Total

Footpaths

Storm
Water
Draine

Garbage

Public Amenities

Playgrounds, Parks &

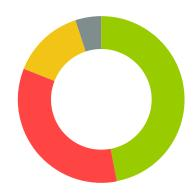
Other Infrastructure & Services

Others

			Drains			Lakes	& Services		
	Percentage (%)								
	0.0	0.0	0.0	0.0	2.9	0.0	97.1	0.0	100
Budget 2014-15 (in Rs. Crores)									
	0.0	0.0	0.0	0.0	0.2	0.0	6.8	0.0	7.0
	Revised estimat	es 2013-14 (	(in Rs. Crore	s)					
	0.0	0.0	0.0	0.0	0.2	0.0	2.9	0.0	3.1



## What is the status of work in your ward budget 2014-15?



3.3 Cr. (47.1%)

#### **Current Works**

What are the new works planned for 14-15?

## 1.0 Cr. (14.3%)

#### **Spillover Works**

How many projects from past years remain incomplete?

## 2.4 Cr. (34.3%)

#### **Pending Bills**

How much of your budget will go towards paying off bills from last year?


## 0.3 Cr. (4.3%)

#### **Unassigned Works**

Where's the status of work for these projects?



## What other funds are there in Budget 2014-15 to develop your Ward?



## Funds for your Zone (35 Wards)







### Funds not assigned to any Ward/AC/Zone (all 198 Wards)





242

<sup>\*</sup> The funds for your AC are those funds which do not have the ward specified but can be assigned to any or all wards in your AC. The same applies for funds in your zone and the city. Speak to your corporator requesting for allocation from these buckets.



www.ichangemycity.com/budget

Area:

\*Inner Ward / Outer Ward :

### INNER WARD

WQS 2013 Rank

\*Inner Wards are mostly BMP Wards. Outer Wards were newly added to BMP in 2009.

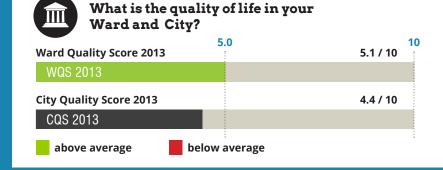
#093 VASANTH NAGAR

Sri. Katta Jagadish

**Assembly Constituency (AC):** 

SHIVAJINAGAR

**WEST BANGALORE** 



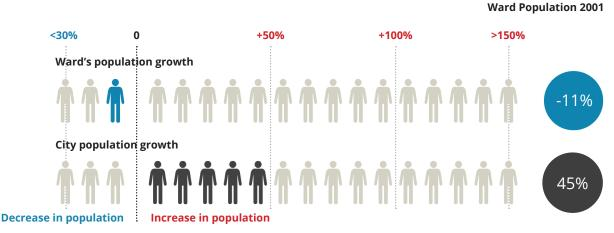
25/198



What is the population growth in your Ward and City from 2001 to 2011?

22 815 **Ward Population 2011** 

25,632





What is your Ward's share in Budget 2014-15?



is your Ward's share in **Budget 2014-15** 



is the average share of a Ward in Budget 2014-15

Rs.11,762 is allocated to every citizen in your ward



Have you got enough funds for your Ward, compared to what other Wards have got?

Your WQS is above average, your population growth is low and your per capita allocation is high

#### How will you:

- Improve your Ward Quality Score
- Deal with your Ward's population growth
- Meet urgent needs of citizens in your Ward





www.ichangemycity.com/budget









0.0

0.0

0.0



0.0

0.0

0.0









= Total

100

26.8

Roads

Percentage (%)

74.6

20.0

0.5

Budget 2014-15 (in Rs. Crores)

Footpaths

0.0

0.0

Revised estimates 2013-14 (in Rs. Crores)

0.0

Storm Water Drains

0.0

0.0

0.0

Garbage

.

Public Amenities

Playgrounds, Parks & Lakes

0.0

0.0

0.0

Other Infrastructure & Services

25.4

6.8

2.9

Others

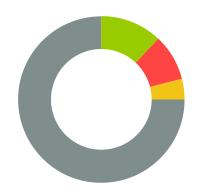
0.0

0.0

0.0

_	_	

## What is the status of work in your ward budget 2014-15?



3.3 Cr. (12.3%)

#### Current Works

What are the new works planned for 14-15?

### 1.0 Cr. (3.7%)

#### **Spillover Works**

How many projects from past years remain incomplete?

## 2.4 Cr. (9.0%)

#### **Pending Bills**

How much of your budget will go towards paying off bills from last year?


### 20.1 Cr. (75.0%)

#### **Unassigned Works**

Where's the status of work for these projects?



#### What other funds are there in Budget 2014-15 to develop your Ward?



#### Funds for your Zone (48 Wards)







### Funds not assigned to any Ward/AC/Zone (all 198 Wards)





242

<sup>\*</sup> The funds for your AC are those funds which do not have the ward specified but can be assigned to any or all wards in your AC. The same applies for funds in your zone and the city. Speak to your corporator requesting for allocation from these buckets.



www.ichangemycity.com/budget

Area:

\*Inner Ward / Outer Ward :

#### INNER WARD

WQS 2013 Rank

\*Inner Wards are mostly BMP Wards. Outer Wards were newly added to BMP in 2009.

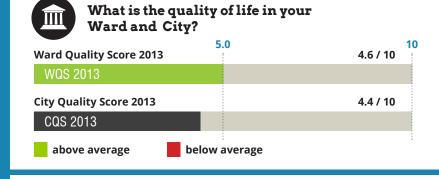
#094 GANDHINAGAR

Sri. T Gopalakrishna

**Assembly Constituency (AC):** 

GANDHINAGAR

**WEST BANGALORE** 



77/198



What is the population growth in your Ward and City from 2001 to 2011?

0

Ward's population growth

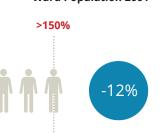
City population growth

31,208 **Ward Population 2011** 

35,310

Ward Population 2001

45%



**Decrease in population** 

<30%

T Ť Ť Ť Ť Ť Ť Ť Ť Ť Ť Ť Ť Ť Ť Ť Ť Increase in population

+50%



What is your Ward's share in Budget 2014-15?



is your Ward's share in **Budget 2014-15** 



is the average share of a Ward in Budget 2014-15

Rs.5,274 is allocated to every citizen in your ward



Have you got enough funds for your Ward, compared to what other Wards have got?

Your WQS is above average, your population growth is low and your per capita allocation is high

#### How will you:

+100%

- Improve your Ward Quality Score
- Deal with your Ward's population growth
- Meet urgent needs of citizens in your Ward







www.ichangemycity.com/budget



















Total

Road	S

Footpaths

Storm

Garbage

Public

Playgrounds,

Other

Others

	noudo	rootputiio	Water Drains	Garbage	Amenities	Parks & Lakes	Infrastructure & Services	Others	
Pe	ercentage (%)								
	22.0	0.0	0.0	0.0	17.0	18.3	42.7	0.0	100
Budget 2014-15 (in Rs. Crores)									
	3.6	0.0	0.0	0.0	2.8	3.0	7.0	0.0	16.4
Revised estimates 2013-14 (in Rs. Crores)									
	2.3	0.0	0.0	0.0	0.0	0.5	2.9	0.0	5.7



#### What is the status of work in your ward budget 2014-15?



3.3 Cr. (20.1%)

#### **Current Works**

What are the new works planned for 14-15?

4.3 Cr. (26.2%)

#### **Spillover Works**

How many projects from past years remain incomplete?

5.5 Cr. (33.6%)

How much of your budget will go towards paying off bills from last year?


3.3 Cr. (20.1%)

#### **Unassigned Works**

Where's the status of work for these projects?



#### What other funds are there in Budget 2014-15 to develop your Ward?



#### Funds for your Zone (48 Wards)













<sup>\*</sup> The funds for your AC are those funds which do not have the ward specified but can be assigned to any or all wards in your AC. The same applies for funds in your zone and the city. Speak to your corporator requesting for allocation from these buckets.



www.ichangemycity.com/budget

Area:

\*Inner Ward / Outer Ward :

#### INNER WARD

WQS 2013 Rank

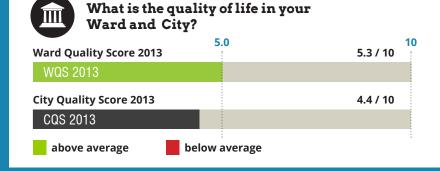
\*Inner Wards are mostly BMP Wards. Outer Wards were newly added to BMP in 2009.

#095 SUBHASH NAGAR

Sri. T Mallesh

**Assembly Constituency (AC):** GANDHINAGAR

**WEST BANGALORE** 



**17**/<sub>198</sub>

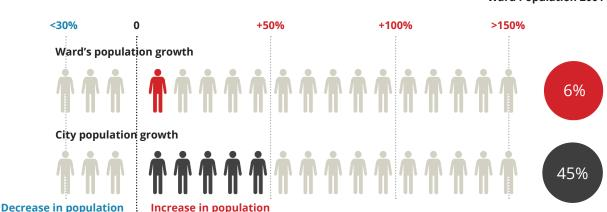


What is the population growth in your Ward and City from 2001 to 2011?

37,693 **Ward Population 2011** 

35,427

Ward Population 2001





What is your Ward's share in Budget 2014-15?



is your Ward's share in **Budget 2014-15** 



is the average share of a Ward in Budget 2014-15

Rs.2,772 is allocated to every citizen in your ward



Have you got enough funds for your Ward, compared to what other Wards have got?

Your WQS is above average, your population growth is low and your per capita allocation is high

#### How will you:

- Improve your Ward Quality Score
- Deal with your Ward's population growth
- Meet urgent needs of citizens in your Ward





www.ichangemycity.com/budget





















Percentage (%)

34.6

Footpaths

0.0

Storm Water Drains

Garbage

Public Amenities

0.0

Playgrounds, Parks & Lakes

0.0

Other Infrastructure & Services

65.4

Others

Budget 2014-15	(in Rs. Crores)
3.6	0.0

0.0

0.0

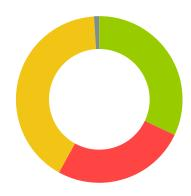
0.0

100

Revised estimates 2013-14 (in Rs. Crores)



#### What is the status of work in your ward budget 2014-15?



## 3.3 Cr. (31.7%)

What are the new works planned for 14-15?

## 4.3 Cr. (41.3%)

#### **Spillover Works**

How many projects from past years remain incomplete?

## 2.7 Cr. (26.0%)

#### **Pending Bills**

How much of your budget will go towards paying off bills from last year?


## 0.1 Cr.<sub>(1.0%)</sub>

#### **Unassigned Works**

Where's the status of work for these projects?



#### What other funds are there in Budget 2014-15 to develop your Ward?



#### Funds for your Zone (48 Wards)













<sup>\*</sup> The funds for your AC are those funds which do not have the ward specified but can be assigned to any or all wards in your AC. The same applies for funds in your zone and the city. Speak to your corporator requesting for allocation from these buckets.



www.ichangemycity.com/budget

Area:

\*Inner Ward / Outer Ward :

#### INNER WARD

WQS 2013 Rank

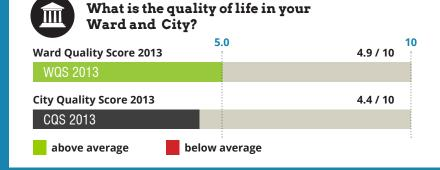
\*Inner Wards are mostly BMP Wards. Outer Wards were newly added to BMP in 2009.

#096 OKALIPURAM

**Smt. Queen Elizebeth** 

**Assembly Constituency (AC):** GANDHINAGAR

**WEST BANGALORE** 



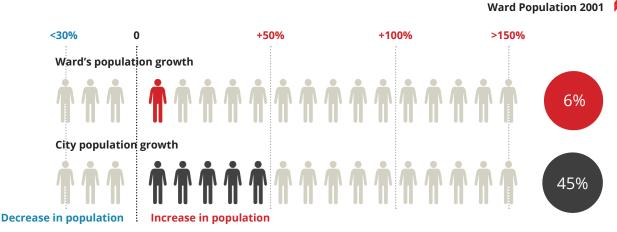
43/198



What is the population growth in your Ward and City from 2001 to 2011?

38 110 **Ward Population 2011** 

35,875





What is your Ward's share in Budget 2014-15?



is your Ward's share in **Budget 2014-15** 



is the average share of a Ward in Budget 2014-15

Rs.2,805 is allocated to every citizen in your ward



Have you got enough funds for your Ward, compared to what other Wards have got?

Your WQS is above average, your population growth is low and your per capita allocation is high

#### How will you:

- Improve your Ward Quality Score
- Deal with your Ward's population growth
- Meet urgent needs of citizens in your Ward





www.ichangemycity.com/budget



















= Total

Footpaths

Storm Water Drains

Garbage

Public Amenities

Playgrounds, Parks &

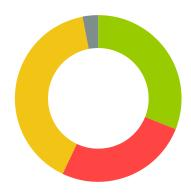
Other
Infrastructure
& Services

Others

			Drains			Lakes	& Services		
ı	Percentage (%)								
	36.4	0.0	0.0	0.0	0.0	0.0	63.6	0.0	100
Budget 2014-15 (in Rs. Crores)									
	3.9	0.0	0.0	0.0	0.0	0.0	6.8	0.0	10.7
Revised estimates 2013-14 (in Rs. Crores)									
	2.3	0.0	0.0	0.0	0.0	0.0	2.9	0.0	5.2



## What is the status of work in your ward budget 2014-15?



3.3 Cr. (30.8%)

#### **Current Works**

What are the new works planned for 14-15?

## 4.3 Cr. (40.2%)

#### **Spillover Works**

How many projects from past years remain incomplete?

## 2.8 Cr. (26.2%)

#### Pending Bills

How much of your budget will go towards paying off bills from last year?


## 0.3 Cr. (2.8%)

#### **Unassigned Works**

Where's the status of work for these projects?



## What other funds are there in Budget 2014-15 to develop your Ward?



#### Funds for your Zone (48 Wards)













<sup>\*</sup> The funds for your AC are those funds which do not have the ward specified but can be assigned to any or all wards in your AC. The same applies for funds in your zone and the city. Speak to your corporator requesting for allocation from these buckets.



www.ichangemycity.com/budget

Area:

0.5 km<sup>2</sup>

\*Inner Ward / Outer Ward:

### **INNER WARD**

WQS 2013 Rank

\*Inner Wards are mostly BMP Wards. Outer Wards were newly added to BMP in 2009.

#097 DAYANANDA NAGAR

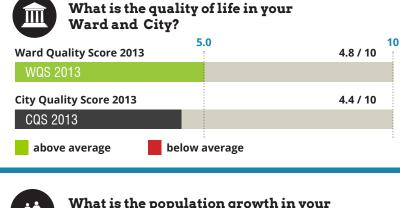
**Smt. M Shakeela** 

Assembly Constituency (AC):

RAJAJINAGAR

Zone:

WEST BANGALORE



53/198



What is the population growth in your Ward and City from 2001 to 2011?

35,721 Ward Population 2011

34,595 Ward Population 2001

Vard's population growth
City population growth
On a control of the control of



What is your Ward's share in Budget 2014-15?



7.9 Cr.

is your Ward's share in Budget 2014-15



9 8 Cr

is the average share of a Ward in Budget 2014-15

Rs.2,219 is allocated to every citizen in your ward



Have you got enough funds for your Ward, compared to what other Wards have got?

Your WQS is above average, your population growth is low and your per capita allocation is low

#### How will you:

- Improve your Ward Quality Score
- Deal with your Ward's population growth
- Meet urgent needs of citizens in your Ward





www.ichangemycity.com/budget



















**Total** 

Roads

Footpaths

Storm Water Drains Garbage

Public Amenities

Playgrounds, Parks & Lakes

Other Infrastructure & Services Others

cen	tage (%)								
	0.0	0.0	0.0	0.0	5.1	6.3	88.6	0.0	100
dge	t 2014-15 (in	Rs. Crores)							
	0.0	0.0	0.0	0.0	0.4	0.5	7.0	0.0	7.9
vise	d estimates	2013-14 (in l	Rs. Crores)						
	0.0	0.0	0.0	0.0	1.2	0.0	3.2	0.0	4.4



## What is the status of work in your ward budget 2014-15?



3.8 Cr. (48.1%)

#### **Current Works**

What are the new works planned for 14-15?

1.0 Cr. (12.6%)

#### **Spillover Works**

How many projects from past years remain incomplete?

3.0 Cr. (38.0%)

#### **Pending Bills**

How much of your budget will go towards paying off bills from last year?


0.1 Cr.<sub>(1.3%)</sub>

#### **Unassigned Works**

Where's the status of work for these projects?



#### What other funds are there in Budget 2014-15 to develop your Ward?



#### Funds for your Zone (48 Wards)







### Funds not assigned to any Ward/AC/Zone (all 198 Wards)





242

<sup>\*</sup> The funds for your AC are those funds which do not have the ward specified but can be assigned to any or all wards in your AC. The same applies for funds in your zone and the city. Speak to your corporator requesting for allocation from these buckets.



www.ichangemycity.com/budget

Area:

\*Inner Ward / Outer Ward :

#### INNER WARD

WQS 2013 Rank

\*Inner Wards are mostly BMP Wards. Outer Wards were newly added to BMP in 2009.

#098 PRAKASH NAGAR

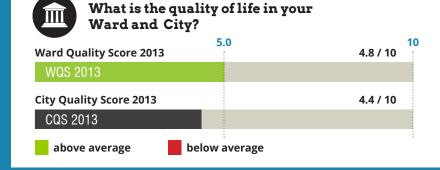
Sri. K Raveendran

Assembly Constituency (AC):

RAJAJINAGAR

Zone:

WEST BANGALORE

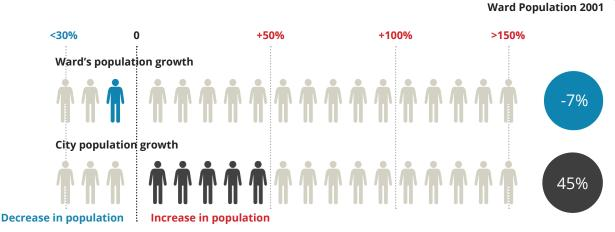




What is the population growth in your Ward and City from 2001 to 2011?

32 913 **Ward Population 2011** 

35,465





What is your Ward's share in Budget 2014-15?



is your Ward's share in **Budget 2014-15** 



is the average share of a Ward in Budget 2014-15

Rs.2,193 is allocated to every citizen in your ward



Have you got enough funds for your Ward, compared to what other Wards have got?

Your WQS is above average, your population growth is low and your per capita allocation is low

#### How will you:

- Improve your Ward Quality Score
- Deal with your Ward's population growth
- Meet urgent needs of citizens in your Ward





www.ichangemycity.com/budget



















= Total

Roads

Footpaths

Storm Water Drains Garbage

Public

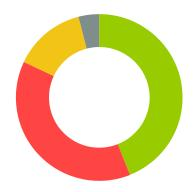
Playgrounds, Parks &

Other Infrastructure & Services Others

		Drains		Amemues	Lakes	& Services		
Percentage (%)								
2.8	0.0	0.0	0.0	0.0	0.0	97.2	0.0	100
Budget 2014-15	(in Rs. Crore	es)						
0.2	0.0	0.0	0.0	0.0	0.0	7.0	0.0	7.2
Revised estimat	tes 2013-14 (	in Rs. Crores	5)					
0.0	0.0	0.0	0.0	0.0	0.0	3.2	0.0	3.2



## What is the status of work in your ward budget 2014-15?



3.2 Cr. (44.4%)

#### **Current Works**

What are the new works planned for 14-15?

1.0 Cr. (13.9%)

#### **Spillover Works**

How many projects from past years remain incomplete?

2.7 Cr. (37.5%)

#### **Pending Bills**

How much of your budget will go towards paying off bills from last year?


0.3 Cr. (4.2%)

#### **Unassigned Works**

Where's the status of work for these projects?



## What other funds are there in Budget 2014-15 to develop your Ward?



#### Funds for your Zone (48 Wards)







### Funds not assigned to any Ward/AC/Zone (all 198 Wards)





242

<sup>\*</sup> The funds for your AC are those funds which do not have the ward specified but can be assigned to any or all wards in your AC. The same applies for funds in your zone and the city. Speak to your corporator requesting for allocation from these buckets.



www.ichangemycity.com/budget

Area:

\*Inner Ward / Outer Ward :

### INNER WARD

WQS 2013 Rank

\*Inner Wards are mostly BMP Wards. Outer Wards were newly added to BMP in 2009.


#099 RAJAJI NAGAR

Sri. H R Krishnappa

Assembly Constituency (AC):

RAJAJINAGAR

WEST BANGALORE



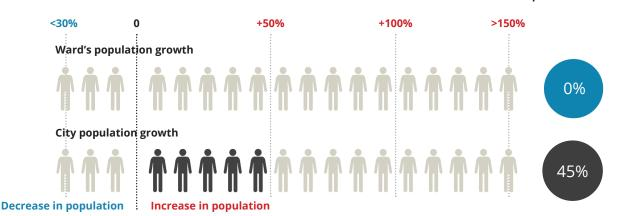
82/198



What is the population growth in your Ward and City from 2001 to 2011?

33 084 **Ward Population 2011** 

33,231 Ward Population 2001





What is your Ward's share in Budget 2014-15?



is your Ward's share in **Budget 2014-15** 



is the average share of a Ward in Budget 2014-15

Rs.4,285 is allocated to every citizen in your ward



Have you got enough funds for your Ward, compared to what other Wards have got?

Your WQS is above average, your population growth is low and your per capita allocation is high

#### How will you:

- Improve your Ward Quality Score
- Deal with your Ward's population growth
- Meet urgent needs of citizens in your Ward







www.ichangemycity.com/budget



















Total

Percentage (%)

52.1

Footpaths

0.0

Storm Water Drains

0.0

0.0

Garbage

Public Amenities

Playgrounds, Parks & Lakes

0.0

Other Infrastructure & Services

47.9

Others

Budget 2014-15 (	in Rs. Crores)
7.4	0.0

0.0

0.0

0.0

100

Revised estimates 2013-14 (in Rs. Crores)

0.0



#### What is the status of work in your ward budget 2014-15?



3.3 Cr. (23.2%)

What are the new works planned for 14-15?

## (7.0%)

#### **Spillover Works**

How many projects from past years remain incomplete?

## 3.4 Cr. (24.0%)

How much of your budget will go towards paying off bills from last year?

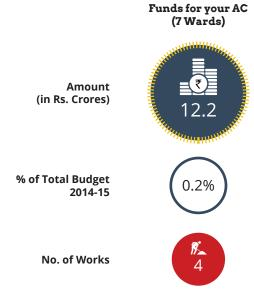
## 6.5 Cr. (45.8%)

#### **Unassigned Works**

Where's the status of work for these projects?



#### What other funds are there in Budget 2014-15 to develop your Ward?



#### Funds for your Zone (48 Wards)













<sup>\*</sup> The funds for your AC are those funds which do not have the ward specified but can be assigned to any or all wards in your AC. The same applies for funds in your zone and the city. Speak to your corporator requesting for allocation from these buckets.



www.ichangemycity.com/budget

Area:

\*Inner Ward / Outer Ward :

### INNER WARD

WQS 2013 Rank

\*Inner Wards are mostly BMP Wards. Outer Wards were newly added to BMP in 2009.

#100 BASAVESHWARA NAGAR

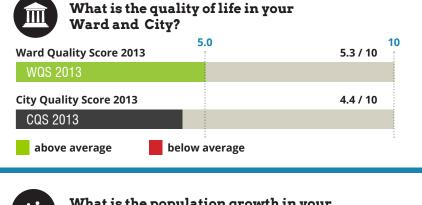
Sri. S H Padmaraj

Assembly Constituency (AC):

RAJAJINAGAR

Zone:

WEST BANGALORE

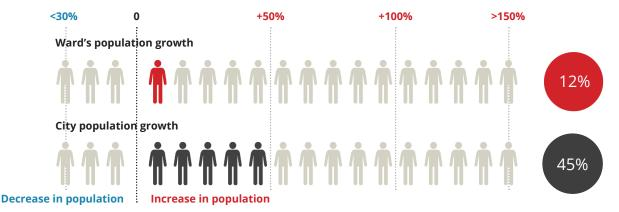




What is the population growth in your Ward and City from 2001 to 2011?

30 333 **Ward Population 2011** 27,002







What is your Ward's share in Budget 2014-15?



is your Ward's share in **Budget 2014-15** 



is the average share of a Ward in Budget 2014-15

Rs.2,323 is allocated to every citizen in your ward



Have you got enough funds for your Ward, compared to what other Wards have got?

Your WQS is above average, your population growth is low and your per capita allocation is high

#### How will you:

- Improve your Ward Quality Score
- Deal with your Ward's population growth
- Meet urgent needs of citizens in your Ward







www.ichangemycity.com/budget



















Total

Footpaths

Storm

Garbage

Public

Playgrounds, Parks &


Other

Others

noud	Tootpatilo	Water Drains	Garbage	Amenities	Parks & Lakes	Infrastructure & Services	Omers	
Percentage (%)								
0.0	0.0	0.0	0.0	0.0	0.0	100.0	0.0	100
Budget 2014-15	(in Rs. Crore	s)						
0.0	0.0	0.0	0.0	0.0	0.0	7.0	0.0	7.0
Revised estimat	es 2013-14 (	in Rs. Crores	)					
0.0	0.0	0.0	0.0	0.0	0.0	3.2	0.0	3.2



#### What is the status of work in your ward budget 2014-15?



3.2 Cr. (45.7%)

#### **Current Works**

What are the new works planned for 14-15?

## **Cr.** (14.3%)

#### **Spillover Works**

How many projects from past years remain incomplete?

2.7 Cr. (38.6%)

#### **Pending Bills**

How much of your budget will go towards paying off bills from last year?


0.1 Cr.<sub>(1.4%)</sub>

#### **Unassigned Works**

Where's the status of work for these projects?



#### What other funds are there in Budget 2014-15 to develop your Ward?



#### Funds for your Zone (48 Wards)













<sup>\*</sup> The funds for your AC are those funds which do not have the ward specified but can be assigned to any or all wards in your AC. The same applies for funds in your zone and the city. Speak to your corporator requesting for allocation from these buckets.



www.ichangemycity.com/budget

Area:

0.9<sub>km<sup>2</sup></sub>

\*Inner Ward / Outer Ward:

### **INNER WARD**

\*Inner Wards are mostly BMP Wards. Outer Wards were newly added to BMP in 2009.

#101 KAMAKSHIPALYA

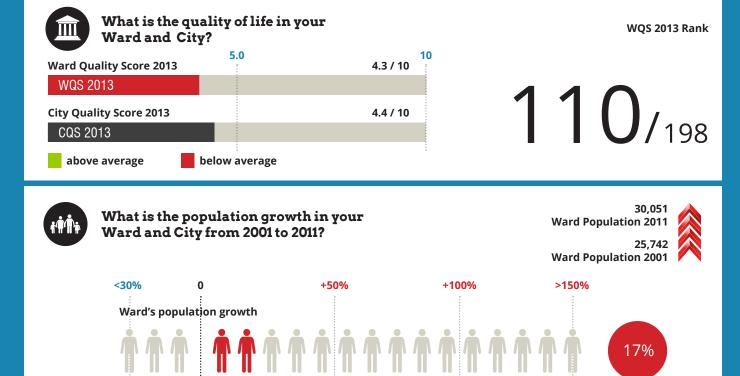
Sri. K Ranganna

Assembly Constituency (AC):

RAJAJINAGAR

Zone:

SOUTH BANGALORE



What is your Ward's share in Budget 2014-15?

City population growth



**Decrease in population** 

7.0 Cr.

is your Ward's share in Budget 2014-15



9.8Cr

is the average share of a Ward in Budget 2014-15

Rs.2,354 is allocated to every citizen in your ward



Have you got enough funds for your Ward, compared to what other Wards have got?

45%

Your WQS is average, your population growth is low and your per capita allocation is high

#### How will you:

- Improve your Ward Quality Score
- Deal with your Ward's population growth
- Meet urgent needs of citizens in your Ward





www.ichangemycity.com/budget



















Total

Roads

Footpaths

Storm Water Garbage

Public

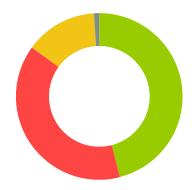
Playgrounds, Parks &

Other Infrastructure Others

		Water Drains		Amenities	Parks & Lakes	Infrastructure & Services		
Percentage (%)								
0.0	0.0	0.0	0.0	0.0	0.0	100.0	0.0	100
Budget 2014-15	(in Rs. Crore	s)						
0.0	0.0	0.0	0.0	0.0	0.0	7.0	0.0	7.0
Revised estimat	es 2013-14 (i	in Rs. Crores	i)					
0.0	0.0	0.0	0.0	0.0	0.0	3.2	0.0	3.2



#### What is the status of work in your ward budget 2014-15?



3.2 Cr. (45.7%)

#### **Current Works**

What are the new works planned for 14-15?

**Cr.** (14.3%)

#### **Spillover Works**

How many projects from past years remain incomplete?

2.7 Cr. (38.6%)

#### **Pending Bills**

How much of your budget will go towards paying off bills from last year?


0.1 Cr.<sub>(1.4%)</sub>

#### **Unassigned Works**

Where's the status of work for these projects?



#### What other funds are there in Budget 2014-15 to develop your Ward?



#### Funds for your Zone (53 Wards)











<sup>\*</sup> The funds for your AC are those funds which do not have the ward specified but can be assigned to any or all wards in your AC. The same applies for funds in your zone and the city. Speak to your corporator requesting for allocation from these buckets.



www.ichangemycity.com/budget

Area:

\*Inner Ward / Outer Ward :

#### INNER WARD

WQS 2013 Rank

\*Inner Wards are mostly BMP Wards. Outer Wards were newly added to BMP in 2009.

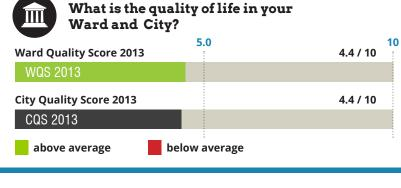
#102 VRUSHABHAVATHI NAGAR

**Smt. L Nagarathna** 

Assembly Constituency (AC):

MAHALAKSHMI LAYOUT

**SOUTH BANGALORE** 

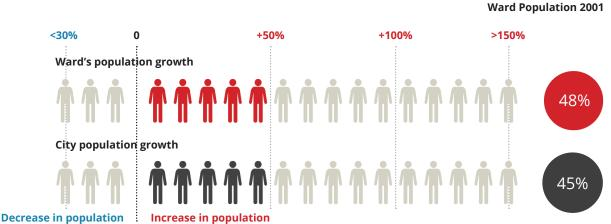




What is the population growth in your Ward and City from 2001 to 2011?

50 893 **Ward Population 2011** 

34,339





What is your Ward's share in Budget 2014-15?



is your Ward's share in **Budget 2014-15** 



is the average share of a Ward in Budget 2014-15

Rs.1,677 is allocated to every citizen in your ward



Have you got enough funds for your Ward, compared to what other Wards have got?

Your WQS is average, your population growth is high and your per capita allocation is low

#### How will you:

- Improve your Ward Quality Score
- Deal with your Ward's population growth
- Meet urgent needs of citizens in your Ward







www.ichangemycity.com/budget





















Roads

Footpaths

Storm
Water
Draine

Garbage

Public

Playgrounds, Parks &


Other

Others

	noudo	rootpatilo	Water Drains	Garbage	Amenities	Parks & Lakes	Infrastructure & Services	Cinero	
Pe	ercentage (%)								
	0.0	0.0	0.0	0.0	0.0	0.0	100.0	0.0	100
Вι	udget 2014-15	(in Rs. Crore	s)						
	0.0	0.0	0.0	0.0	0.0	0.0	8.5	0.0	8.5
Re	evised estima	tes 2013-14 (i	in Rs. Crores	;)					
	0.0	0.0	0.0	0.0	0.0	0.0	3.1	0.0	3.1



#### What is the status of work in your ward budget 2014-15?



3.3 Cr. (38.8%)

#### **Current Works**

What are the new works planned for 14-15?

(11.8%)

#### **Spillover Works**

How many projects from past years remain incomplete?

4.1 Cr. (48.2%)

#### **Pending Bills**

How much of your budget will go towards paying off bills from last year?


0.1 Cr.<sub>(1.2%)</sub>

#### **Unassigned Works**

Where's the status of work for these projects?



#### What other funds are there in Budget 2014-15 to develop your Ward?



#### Funds for your Zone (53 Wards)













<sup>\*</sup> The funds for your AC are those funds which do not have the ward specified but can be assigned to any or all wards in your AC. The same applies for funds in your zone and the city. Speak to your corporator requesting for allocation from these buckets.



www.ichangemycity.com/budget

Area:

\*Inner Ward / Outer Ward :

#### INNER WARD

WQS 2013 Rank

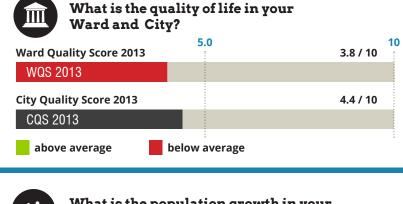
\*Inner Wards are mostly BMP Wards. Outer Wards were newly added to BMP in 2009.

#103 KAVERIPURA

Sri. R Prakash

Assembly Constituency (AC): GOVINDARAJANAGAR

SOUTH BANGALORE



159/198



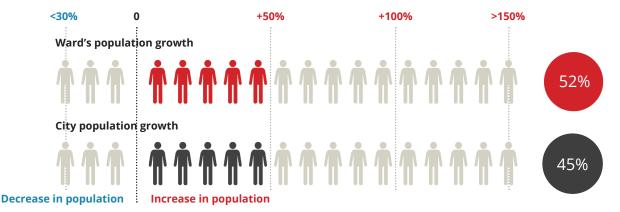
What is the population growth in your Ward and City from 2001 to 2011?

53 532 **Ward Population 2011** 

35,256

Ward Population 2001







What is your Ward's share in Budget 2014-15?



is your Ward's share in **Budget 2014-15** 



is the average share of a Ward in Budget 2014-15

Rs.2,491 is allocated to every citizen in your ward



Have you got enough funds for your Ward, compared to what other Wards have got?

Your WQS is below average, your population growth is high and your per capita allocation is high

#### How will you:

- Improve your Ward Quality Score
- Deal with your Ward's population growth
- Meet urgent needs of citizens in your Ward







www.ichangemycity.com/budget



















= Total

Footpaths

Storm Water Drains

Garbage

Public Amenities

Playgrounds, Parks & Lakes

Other Infrastructure & Services

Others

							<b>6</b> )	Percentage (%
1	0.0	62.4	0.0	0.0	0.0	0.0	0.0	37.6
						ores)	15 (in Rs. Cr	Budget 2014-1
13	0.0	8.3	0.0	0.0	0.0	0.0	0.0	5.0
					res)	4 (in Rs. Cro	ates 2013-1	Revised estim
2	0.0	2.9	0.0	0.0	0.0	0.0	0.0	0.0



## What is the status of work in your ward budget 2014-15?



3.8 Cr. (28.6%)

#### Current Works

What are the new works planned for 14-15?

4.0 Cr. (30.1%)

#### **Spillover Works**

How many projects from past years remain incomplete?

2.4 Cr. (18.0%)

#### **Pending Bills**

How much of your budget will go towards paying off bills from last year?


3.1 Cr. (23.3%)

#### **Unassigned Works**

Where's the status of work for these projects?



## What other funds are there in Budget 2014-15 to develop your Ward?



## Funds for your Zone (53 Wards)













<sup>\*</sup> The funds for your AC are those funds which do not have the ward specified but can be assigned to any or all wards in your AC. The same applies for funds in your zone and the city. Speak to your corporator requesting for allocation from these buckets.



www.ichangemycity.com/budget

Area:

0.8 km $^2$ 

\*Inner Ward / Outer Ward :

#### **INNER WARD**

\*Inner Wards are mostly BMP Wards.
Outer Wards were newly added to BMP in 2009.

#104 GOVINDARAJA NAGAR

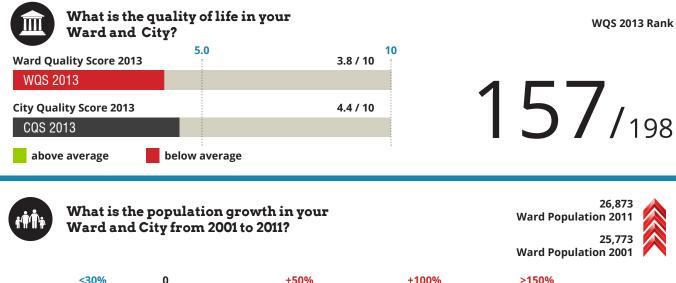
Sri. Mohan Kumar

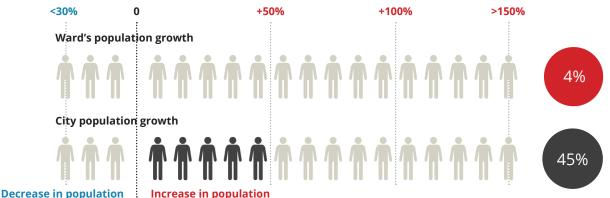
Assembly Constituency (AC):

GOVINDARAJANAGAR

Zone:

**WEST BANGALORE** 







What is your Ward's share in Budget 2014-15?



7.8 Cr.

is your Ward's share in Budget 2014-15



9.8Cr

is the average share of a Ward in Budget 2014-15

Rs.2,896 is allocated to every citizen in your ward



Have you got enough funds for your Ward, compared to what other Wards have got?

Your WQS is below average, your population growth is low and your per capita allocation is high

#### How will you:

- Improve your Ward Quality Score
- Deal with your Ward's population growth
- Meet urgent needs of citizens in your Ward





www.ichangemycity.com/budget



















Total

Roads

Footpaths

Storm
Water
Draine

Garbage

Public

Playgrounds, Parks &

Other Infrastructure Others

noud	Tootpatilo	Water Drains	Garbage	Amenities	Parks & Lakes	Infrastructure & Services	Cinero	
Percentage (%)								
12.8	0.0	0.0	0.0	0.0	0.0	87.2	0.0	100
Budget 2014-15	(in Rs. Crore	es)						
1.0	0.0	0.0	0.0	0.0	0.0	6.8	0.0	7.8
Revised estimat	es 2013-14 (	in Rs. Crores	)					
0.4	0.0	0.0	0.0	0.0	0.0	2.9	0.0	3.3



#### What is the status of work in your ward budget 2014-15?



3.3 Cr. (42.3%)

#### **Current Works**

What are the new works planned for 14-15?

Cr. (12.8%)

#### **Spillover Works**

How many projects from past years remain incomplete?

3.4 Cr. (43.6%)

#### **Pending Bills**

How much of your budget will go towards paying off bills from last year?


0.1 Cr.<sub>(1.3%)</sub>

#### **Unassigned Works**

Where's the status of work for these projects?



#### What other funds are there in Budget 2014-15 to develop your Ward?



#### Funds for your Zone (48 Wards)













<sup>\*</sup> The funds for your AC are those funds which do not have the ward specified but can be assigned to any or all wards in your AC. The same applies for funds in your zone and the city. Speak to your corporator requesting for allocation from these buckets.



www.ichangemycity.com/budget

Area:

\*Inner Ward / Outer Ward :

#### INNER WARD

WQS 2013 Rank

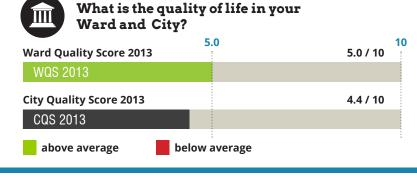
\*Inner Wards are mostly BMP Wards. Outer Wards were newly added to BMP in 2009.

#105 AGRAHARA DASARAHALLI

Smt. Roopadevi

Assembly Constituency (AC): GOVINDARAJANAGAR

**WEST BANGALORE** 



32/198



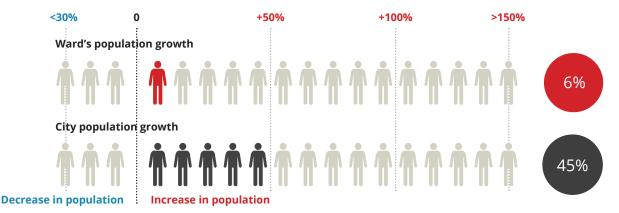
What is the population growth in your Ward and City from 2001 to 2011?

28 355 **Ward Population 2011** 

26,857

**Ward Population 2001** 







What is your Ward's share in Budget 2014-15?



is your Ward's share in **Budget 2014-15** 



is the average share of a Ward in Budget 2014-15

Rs.2,587 is allocated to every citizen in your ward



Have you got enough funds for your Ward, compared to what other Wards have got?

Your WQS is above average, your population growth is low and your per capita allocation is high

#### How will you:

- Improve your Ward Quality Score
- Deal with your Ward's population growth
- Meet urgent needs of citizens in your Ward







www.ichangemycity.com/budget





















Total

Footpaths

Storm

Garbage

Public

Playgrounds, Parks &

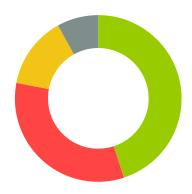
Other

Others

	noudo	rootputiio	Water Drains	Garbage	Amenities	Parks & Lakes	Infrastructure & Services	Cinero	
F	Percentage (%)								
	0.0	0.0	0.0	0.0	0.0	0.0	100.0	0.0	100
Budget 2014-15 (in Rs. Crores)									
	0.0	0.0	0.0	0.0	0.0	0.0	7.3	0.0	7.3
Revised estimates 2013-14 (in Rs. Crores)									
	0.0	0.0	0.0	0.0	0.0	0.0	2.9	0.0	2.9



#### What is the status of work in your ward budget 2014-15?



3.3 Cr. (45.2%)

#### **Current Works**

What are the new works planned for 14-15?

## (13.7%)

#### **Spillover Works**

How many projects from past years remain incomplete?

## 2.4 Cr. (32.9%)

#### **Pending Bills**

How much of your budget will go towards paying off bills from last year?


## 0.6 Cr. (8.2%)

#### **Unassigned Works**

Where's the status of work for these projects?



#### What other funds are there in Budget 2014-15 to develop your Ward?



#### Funds for your Zone (48 Wards)













<sup>\*</sup> The funds for your AC are those funds which do not have the ward specified but can be assigned to any or all wards in your AC. The same applies for funds in your zone and the city. Speak to your corporator requesting for allocation from these buckets.



www.ichangemycity.com/budget

Area:

 $\left( \begin{array}{c} 1 \end{array} \right)_{km^2}$ 

\*Inner Ward / Outer Ward :

### **INNER WARD**

WQS 2013 Rank

\*Inner Wards are mostly BMP Wards. Outer Wards were newly added to BMP in 2009.

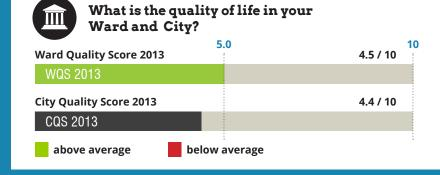
#106 DR RAJ KUMAR WARD

Sri. Gangabyrayya

Assembly Constituency (AC):
GOVINDARAJANAGAR

Zone ·

**WEST BANGALORE** 



85/198

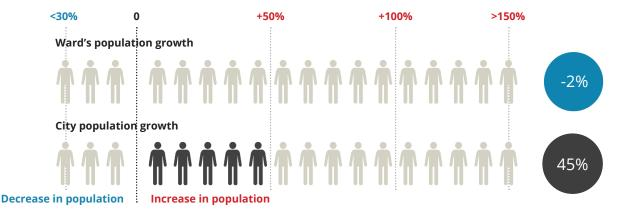


What is the population growth in your Ward and City from 2001 to 2011?

24,181 Ward Population 2011

24,752 Ward Population 2001







What is your Ward's share in Budget 2014-15?



14.6 Cr.

is your Ward's share in Budget 2014-15



9.8Cr

is the average share of a Ward in Budget 2014-15

Rs.6,044 is allocated to every citizen in your ward



Have you got enough funds for your Ward, compared to what other Wards have got?

Your WQS is above average, your population growth is low and your per capita allocation is high

#### How will you:

- Improve your Ward Quality Score
- Deal with your Ward's population growth
- Meet urgent needs of citizens in your Ward







www.ichangemycity.com/budget



















= Total

Roads

Footpaths

Storm Water Garbage

Public

Playgrounds,

Other Infrastructure & Services Others

			Water Drains		Amenities	Parks & Lakes	Infrastructure & Services		
P	ercentage (%)								
	43.2	0.0	0.0	0.0	8.9	0.0	47.9	0.0	100
В	Budget 2014-15 (in Rs. Crores)								
	6.3	0.0	0.0	0.0	1.3	0.0	7.0	0.0	14.6
R	Revised estimates 2013-14 (in Rs. Crores)								
	0.0	0.0	0.0	0.0	0.0	0.0	3.2	0.0	3.2



## What is the status of work in your ward budget 2014-15?



3.2 Cr. (21.9%)

#### **Current Works**

What are the new works planned for 14-15?

1.3 Cr. (8.9%)

#### **Spillover Works**

How many projects from past years remain incomplete?

3.7 Cr. (25.4%)

#### **Pending Bills**

How much of your budget will go towards paying off bills from last year?

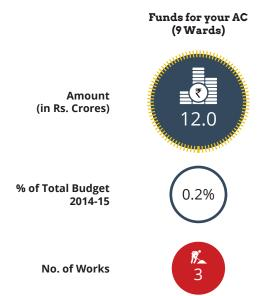
6.4 Cr. (43.8%)

#### **Unassigned Works**

Where's the status of work for these projects?



#### What other funds are there in Budget 2014-15 to develop your Ward?



#### Funds for your Zone (48 Wards)







### Funds not assigned to any Ward/AC/Zone (all 198 Wards)





242

<sup>\*</sup> The funds for your AC are those funds which do not have the ward specified but can be assigned to any or all wards in your AC. The same applies for funds in your zone and the city. Speak to your corporator requesting for allocation from these buckets.



www.ichangemycity.com/budget

Area:

\*Inner Ward / Outer Ward :

#### INNER WARD

WQS 2013 Rank

\*Inner Wards are mostly BMP Wards. Outer Wards were newly added to BMP in 2009.


#107 SHIVANAGARA

Sri. Manjunath

Assembly Constituency (AC):

RAJAJINAGAR

WEST BANGALORE



74/198



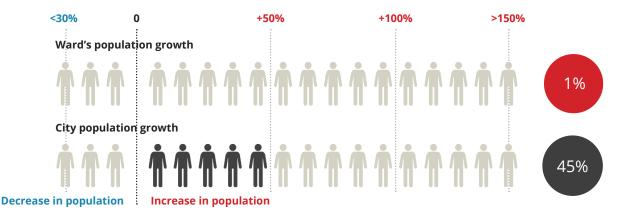
What is the population growth in your Ward and City from 2001 to 2011?

36 461 **Ward Population 2011** 

35,979

**Ward Population 2001** 







What is your Ward's share in Budget 2014-15?



is your Ward's share in **Budget 2014-15** 



is the average share of a Ward in Budget 2014-15

Rs.4,112 is allocated to every citizen in your ward



Have you got enough funds for your Ward, compared to what other Wards have got?

Your WQS is above average, your population growth is low and your per capita allocation is high

#### How will you:

- Improve your Ward Quality Score
- Deal with your Ward's population growth
- Meet urgent needs of citizens in your Ward





www.ichangemycity.com/budget



















= Total

Roads

Footpaths

Storm Water Garbage

Public

Amenities

Playgrounds, Parks &

Other Infrastructure & Services Others

			Diams			Lakes	& Sel vices		
P	ercentage (%)								
	43.3	0.0	0.0	0.0	0.0	0.0	56.7	0.0	100
В	Budget 2014-15 (in Rs. Crores)								
	6.5	0.0	0.0	0.0	0.0	0.0	8.5	0.0	15.0
R	Revised estimates 2013-14 (in Rs. Crores)								
	0.6	0.0	0.0	0.0	0.0	0.0	3.1	0.0	3.7



## What is the status of work in your ward budget 2014-15?



3.2 Cr. (21.3%)

#### **Current Works**

What are the new works planned for 14-15?

1.0 Cr. (6.7%)

#### **Spillover Works**

How many projects from past years remain incomplete?

4.4 Cr. (29.3%)

#### **Pending Bills**

How much of your budget will go towards paying off bills from last year?


6.4 Cr. (42.7%)

#### **Unassigned Works**

Where's the status of work for these projects?



## What other funds are there in Budget 2014-15 to develop your Ward?



#### Funds for your Zone (48 Wards)







## Funds not assigned to any Ward/AC/Zone (all 198 Wards)





242

<sup>\*</sup> The funds for your AC are those funds which do not have the ward specified but can be assigned to any or all wards in your AC. The same applies for funds in your zone and the city. Speak to your corporator requesting for allocation from these buckets.



www.ichangemycity.com/budget

Area:

\*Inner Ward / Outer Ward :

### INNER WARD

WQS 2013 Rank

\*Inner Wards are mostly BMP Wards. Outer Wards were newly added to BMP in 2009.

#108 SRI RAMAMANDIRA WARD

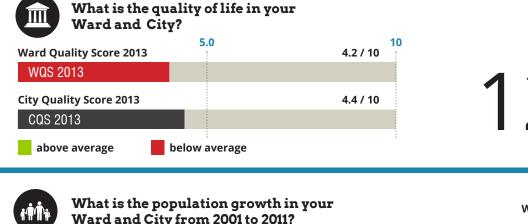
Smt. M G Jayarathna

Assembly Constituency (AC):

RAJAJINAGAR

Zone:

WEST BANGALORE



+50%

121/198



Ward and City from 2001 to 2011?

0

Ward's population growth

City population growth

33 866 **Ward Population 2011** 

33,613 Ward Population 2001

45%

>150% 1% 

**Decrease in population** 

<30%



What is your Ward's share in Budget 2014-15?



is your Ward's share in **Budget 2014-15** 



is the average share of a Ward in Budget 2014-15

Rs.4,364 is allocated to every citizen in your ward



Have you got enough funds for your Ward, compared to what other Wards have got?

Your WQS is below average, your population growth is low and your per capita allocation is high

#### How will you:

+100%

- Improve your Ward Quality Score
- Deal with your Ward's population growth
- Meet urgent needs of citizens in your Ward





www.ichangemycity.com/budget



















Total

Roads

Percentage (%)

46.3

Footpaths

6.1

Storm
Water
Drains

0.0

0.0

Garbage

Public Amenities

Playgrounds, Parks & Lakes

0.0

Other Infrastructure & Services

47.6

Others

Budget 2014-15 (in Rs. Crores)						
6.8	0.9					

0.0

0.0

0.0

0.0

0.0

7.0

0.0

0.0

14.7

100

Revised estimates 2013-14 (in Rs. Crores)

0.5

0.1

0.0

0.0

0.0

0.0

3.2

0.0



#### What is the status of work in your ward budget 2014-15?



3.2 Cr. (21.8%)

What are the new works planned for 14-15?

\_ <mark>[\*</mark>. (6.8%)

#### **Spillover Works**

How many projects from past years remain incomplete?

4.0 Cr. (27.2%)

#### **Pending Bills**

How much of your budget will go towards paying off bills from last year?


6.5 Cr. (44.2%)

#### **Unassigned Works**

Where's the status of work for these projects?



#### What other funds are there in Budget 2014-15 to develop your Ward?



#### Funds for your Zone (48 Wards)













<sup>\*</sup> The funds for your AC are those funds which do not have the ward specified but can be assigned to any or all wards in your AC. The same applies for funds in your zone and the city. Speak to your corporator requesting for allocation from these buckets.



www.ichangemycity.com/budget

Area:

\*Inner Ward / Outer Ward :

## INNER WARD

WQS 2013 Rank

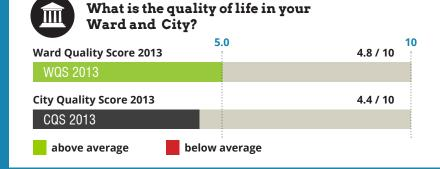
\*Inner Wards are mostly BMP Wards. Outer Wards were newly added to BMP in 2009.

#109 CHICKPETE

Sri. A L Shivakumar

**Assembly Constituency (AC):** GANDHINAGAR

**WEST BANGALORE** 



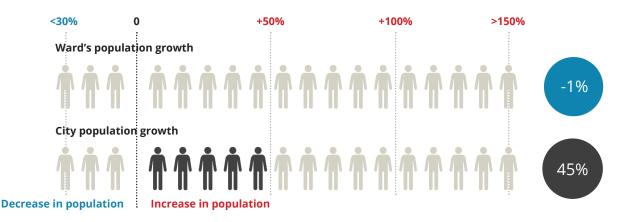


What is the population growth in your Ward and City from 2001 to 2011?

33 292 **Ward Population 2011** 

33,698

Ward Population 2001





What is your Ward's share in Budget 2014-15?



is your Ward's share in

**Budget 2014-15** 

is the average share of a Ward in Budget 2014-15

Rs.2,417 is allocated to every citizen in your ward



Have you got enough funds for your Ward, compared to what other Wards have got?

Your WQS is above average, your population growth is low and your per capita allocation is high

#### How will you:

- Improve your Ward Quality Score
- Deal with your Ward's population growth
- Meet urgent needs of citizens in your Ward





www.ichangemycity.com/budget



















= Total

Footpaths

Storm Water

Garbage

Public

Playgrounds, Parks &

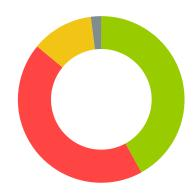
Other Infrastructure & Services

Others

		Drains		Amemilies	Lakes	& Services		
Percentage (%)								
12.3	0.0	0.0	0.0	3.7	0.0	84.0	0.0	100
Budget 2014-15 (	in Rs. Crore	es)						
1.0	0.0	0.0	0.0	0.3	0.0	6.8	0.0	8.1
Revised estimate	es 2013-14 (	in Rs. Crores	5)					
0.4	0.0	0.0	0.0	0.0	0.0	2.9	0.0	3.3



# What is the status of work in your ward budget 2014-15?



3.4 Cr. (42.0%)

#### **Current Works**

What are the new works planned for 14-15?

## 1.0 Cr. (12.4%)

#### **Spillover Works**

How many projects from past years remain incomplete?

# 3.6 Cr. (44.4%)

#### **Pending Bills**

How much of your budget will go towards paying off bills from last year?


## 0.1 Cr.<sub>(1.2%)</sub>

#### **Unassigned Works**

Where's the status of work for these projects?



# What other funds are there in Budget 2014-15 to develop your Ward?



#### Funds for your Zone (48 Wards)







## Funds not assigned to any Ward/AC/Zone (all 198 Wards)







<sup>\*</sup> The funds for your AC are those funds which do not have the ward specified but can be assigned to any or all wards in your AC. The same applies for funds in your zone and the city. Speak to your corporator requesting for allocation from these buckets.



www.ichangemycity.com/budget

Area:

\*Inner Ward / Outer Ward :

## INNER WARD

WQS 2013 Rank

\*Inner Wards are mostly BMP Wards. Outer Wards were newly added to BMP in 2009.

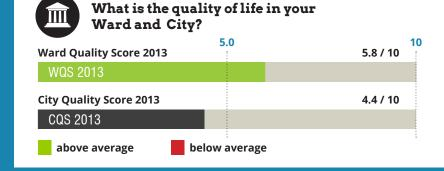
#110 SAMPANGIRAM NAGAR

Sri. M Gopi

**Assembly Constituency (AC):** SHIVAJINAGAR

Zone:

EAST BANGALORE

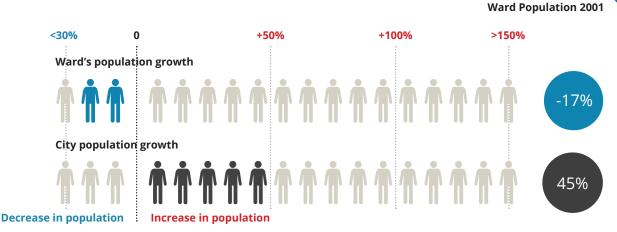




What is the population growth in your Ward and City from 2001 to 2011?

27,504 **Ward Population 2011** 

33,120





What is your Ward's share in Budget 2014-15?



is your Ward's share in **Budget 2014-15** 



is the average share of a Ward in Budget 2014-15

Rs.2,485 is allocated to every citizen in your ward



Have you got enough funds for your Ward, compared to what other Wards have got?

Your WQS is above average, your population growth is low and your per capita allocation is high

#### How will you:

- Improve your Ward Quality Score
- Deal with your Ward's population growth
- Meet urgent needs of citizens in your Ward







www.ichangemycity.com/budget



















Total

Footpaths

Storm

Garbage

Public

Playgrounds, Parks &


Other

Others

noud	Tootpatiio	Water Drains	Garbage	Amenities	Parks & Lakes	Infrastructure & Services	Others	
Percentage (%)								
0.0	0.0	0.0	0.0	0.0	0.0	100.0	0.0	100
Budget 2014-15	(in Rs. Crore	s)						
0.0	0.0	0.0	0.0	0.0	0.0	6.8	0.0	6.8
Revised estimat	es 2013-14 (i	in Rs. Crores	i)					
0.0	0.0	0.0	0.0	0.0	0.0	2.9	0.0	2.9



### What is the status of work in your ward budget 2014-15?



3.3 Cr. (48.5%)

#### **Current Works**

What are the new works planned for 14-15?

## Cr. (14.7%)

#### **Spillover Works**

How many projects from past years remain incomplete?

## 2.4 Cr. (35.3%)

#### **Pending Bills**

How much of your budget will go towards paying off bills from last year?


## 0.1 Cr.<sub>(1.5%)</sub>

#### **Unassigned Works**

Where's the status of work for these projects?



### What other funds are there in Budget 2014-15 to develop your Ward?



#### Funds for your Zone (35 Wards)







#### Funds not assigned to any Ward/AC/Zone (all 198 Wards)







<sup>\*</sup> The funds for your AC are those funds which do not have the ward specified but can be assigned to any or all wards in your AC. The same applies for funds in your zone and the city. Speak to your corporator requesting for allocation from these buckets.



www.ichangemycity.com/budget

Area:

\*Inner Ward / Outer Ward :

## INNER WARD

WQS 2013 Rank

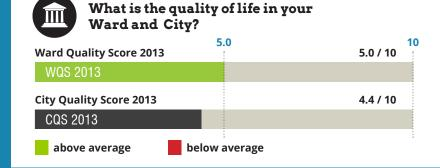
\*Inner Wards are mostly BMP Wards. Outer Wards were newly added to BMP in 2009.

#111 SHANTALA NAGAR

Sri. K Shivakumar

**Assembly Constituency (AC):** SHANTHINAGAR

EAST BANGALORE





What is the population growth in your Ward and City from 2001 to 2011?

22 995 **Ward Population 2011** 

30,225

**Ward Population 2001** 

<30% 0 +50% +100% >150% Ward's population growth -24% City population growth TTTTTTTTTTTTT 45%



What is your Ward's share in Budget 2014-15?



Decrease in population

is your Ward's share in **Budget 2014-15** 



is the average share of a Ward in Budget 2014-15

Rs.3,974 is allocated to every citizen in your ward



Have you got enough funds for your Ward, compared to what other Wards have got?

Your WQS is above average, your population growth is low and your per capita allocation is high

#### How will you:

- Improve your Ward Quality Score
- Deal with your Ward's population growth
- Meet urgent needs of citizens in your Ward





www.ichangemycity.com/budget



















= Total

Footpaths

Storm Water Drains

Garbage

Public Amenities

Playgrounds, Parks & Lakes

Other Infrastructure & Services

Others

Pe	rcentage (%)								
	0.0	0.0	0.0	0.0	23.1	0.0	76.9	0.0	100
Вι	udget 2014-15	(in Rs. Crore	es)						
	0.0	0.0	0.0	0.0	2.1	0.0	7.0	0.0	9.1
Re	evised estima	tes 2013-14 (	(in Rs. Crore	s)					
	0.0	0.0	0.0	0.0	1.7	0.0	3.2	0.0	4.9



# What is the status of work in your ward budget 2014-15?



# 5.2 Cr. (57.1%)

#### **Current Works**

What are the new works planned for 14-15?

# 1.1 Cr. (12.1%)

#### **Spillover Works**

How many projects from past years remain incomplete?

## 2.7 Cr. (29.7%)

#### **Pending Bills**

How much of your budget will go towards paying off bills from last year?


## 0.1 Cr.<sub>(1.1%)</sub>

#### **Unassigned Works**

Where's the status of work for these projects?



# What other funds are there in Budget 2014-15 to develop your Ward?



#### Funds for your Zone (35 Wards)







## Funds not assigned to any Ward/AC/Zone (all 198 Wards)







<sup>\*</sup> The funds for your AC are those funds which do not have the ward specified but can be assigned to any or all wards in your AC. The same applies for funds in your zone and the city. Speak to your corporator requesting for allocation from these buckets.



www.ichangemycity.com/budget

Area:

\*Inner Ward / Outer Ward :

30 638

34,703

## INNER WARD

\*Inner Wards are mostly BMP Wards. Outer Wards were newly added to BMP in 2009.

#112 DOMLUR

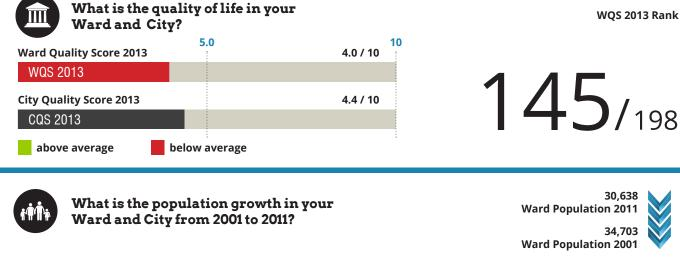
Assembly Constituency (AC):

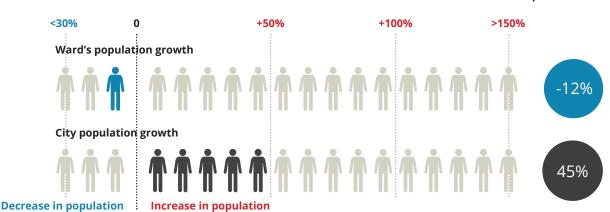
**Smt. Geetha Srinivasa Reddy** 

SHANTHINAGAR

Zone:

EAST BANGALORE







What is your Ward's share in Budget 2014-15?



is your Ward's share in **Budget 2014-15** 



is the average share of a Ward in Budget 2014-15

Rs.2,246 is allocated to every citizen in your ward



Have you got enough funds for your Ward, compared to what other Wards have got?

Your WQS is below average, your population growth is low and your per capita allocation is low

#### How will you:

- Improve your Ward Quality Score
- Deal with your Ward's population growth
- Meet urgent needs of citizens in your Ward





www.ichangemycity.com/budget





















= Total

Footpaths

Storm Water Drains

Garbage

Public Amenities

Playgrounds, Parks &

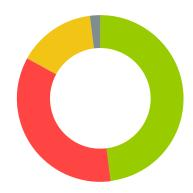
Other Infrastructure & Services

Others

		Drains			Lakes	& Services		
Percentage (%)								
1.4	0.0	0.0	0.0	0.0	0.0	98.6	0.0	100
Budget 2014-15 (	(in Rs. Crore	es)						
0.1	0.0	0.0	0.0	0.0	0.0	6.8	0.0	6.9
Revised estimat	es 2013-14 (	in Rs. Crores	5)					
0.0	0.0	0.0	0.0	0.0	0.0	2.9	0.0	2.9



# What is the status of work in your ward budget 2014-15?



3.3 Cr. (47.8%)

#### **Current Works**

What are the new works planned for 14-15?

## 1.0 Cr. (14.5%)

#### **Spillover Works**

How many projects from past years remain incomplete?

## 2.4 Cr. (34.8%)

#### **Pending Bills**

How much of your budget will go towards paying off bills from last year?


## 0.2 Cr. (2.9%)

#### **Unassigned Works**

Where's the status of work for these projects?



# What other funds are there in Budget 2014-15 to develop your Ward?



## Funds for your Zone (35 Wards)







## Funds not assigned to any Ward/AC/Zone (all 198 Wards)







<sup>\*</sup> The funds for your AC are those funds which do not have the ward specified but can be assigned to any or all wards in your AC. The same applies for funds in your zone and the city. Speak to your corporator requesting for allocation from these buckets.



www.ichangemycity.com/budget

Area:

 $2.1_{\mathrm{km}^2}$ 

\*Inner Ward / Outer Ward :

## **INNER WARD**

WQS 2013 Rank

38 108

29,344

\*Inner Wards are mostly BMP Wards. Outer Wards were newly added to BMP in 2009.

#113 KONENA AGRAHARA

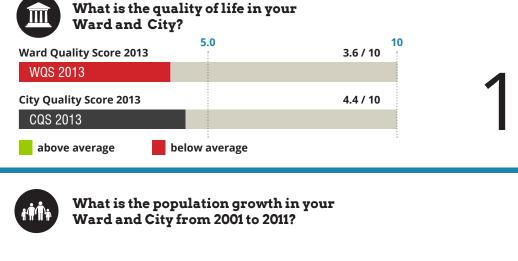
Sri. M Chandrappa Reddy

Assembly Constituency (AC):

C V RAMAN NAGAR

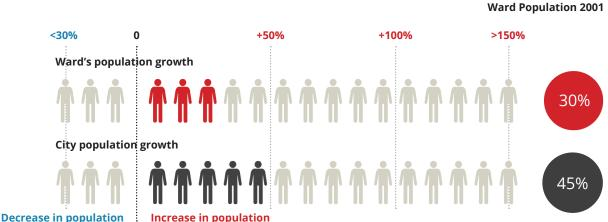
Zone:

EAST BANGALORE



170/198

**Ward Population 2011** 





What is your Ward's share in Budget 2014-15?



6.8Cr

is your Ward's share in Budget 2014-15



9 8 Cr

is the average share of a Ward in Budget 2014-15

Rs.1,793 is allocated to every citizen in your ward



Have you got enough funds for your Ward, compared to what other Wards have got?

Your WQS is below average, your population growth is low and your per capita allocation is low

#### How will you:

- Improve your Ward Quality Score
- Deal with your Ward's population growth
- Meet urgent needs of citizens in your Ward







www.ichangemycity.com/budget











Public

Amenities

0.0









Total

Roads

Percentage (%)

0.0

0.0

Footpaths

0.0

Storm Water Drains

0.0

Garbage

Playgrounds, Parks & Lakes

Other Infrastructure & Services

Others

Revised estimat	es 201
0.0	Λ

0.0

0.0

0.0

0.0

0.0

0.0

0.0

6.8

100.0

0.0

0.0

6.8

100

13-14 (in Rs. Crores)

Budget 2014-15 (in Rs. Crores)

0.0

0.0

0.0

0.0

0.0

2.9

0.0



### What is the status of work in your ward budget 2014-15?



3.3 Cr. (48.5%)

What are the new works planned for 14-15?

(14.7%)

### **Spillover Works**

How many projects from past years remain incomplete?

2.4 Cr. (35.3%)

#### **Pending Bills**

How much of your budget will go towards paying off bills from last year?


0.1 Cr.<sub>(1.5%)</sub>

## **Unassigned Works**

Where's the status of work for these projects?



## What other funds are there in Budget 2014-15 to develop your Ward?



#### Funds for your Zone (35 Wards)







#### Funds not assigned to any Ward/AC/Zone (all 198 Wards)







<sup>\*</sup> The funds for your AC are those funds which do not have the ward specified but can be assigned to any or all wards in your AC. The same applies for funds in your zone and the city. Speak to your corporator requesting for allocation from these buckets.



www.ichangemycity.com/budget

Area:

11 3 km²

\*Inner Ward / Outer Ward:

### INNER WARD

\*Inner Wards are mostly BMP Wards.
Outer Wards were newly added to BMP in 2009.

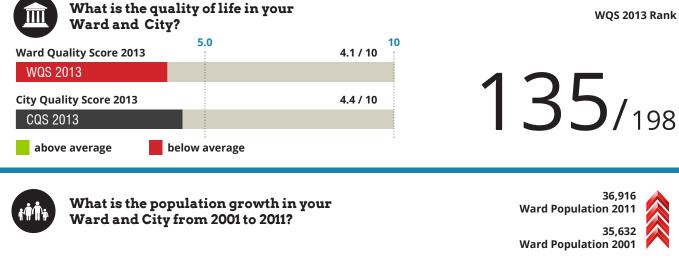
#114 AGARAM

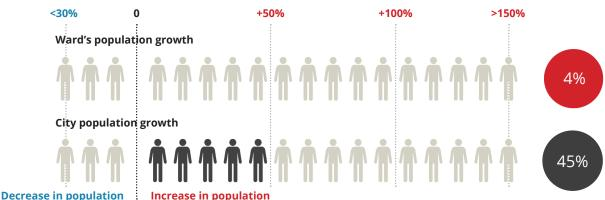
**Smt. Sarala** 

Assembly Constituency (AC): SHANTHINAGAR

Zone:

**EAST BANGALORE** 







What is your Ward's share in Budget 2014-15?



13.3 cr.

is your Ward's share in Budget 2014-15



9 8 Cr

is the average share of a Ward in Budget 2014-15

Rs.3,612 is allocated to every citizen in your ward



Have you got enough funds for your Ward, compared to what other Wards have got?

Your WQS is below average, your population growth is low and your per capita allocation is high

#### How will you:

- Improve your Ward Quality Score
- Deal with your Ward's population growth
- Meet urgent needs of citizens in your Ward





www.ichangemycity.com/budget



















Total

Footpaths

Storm

Garbage

Public

Playgrounds,

Other

Others

	•	Water Drains	J	Amenities	Parks & Lakes	Infrastructure & Services		
Percentage (%)								
48.9	0.0	0.0	0.0	0.0	0.0	51.1	0.0	100
Budget 2014-15 (i	in Rs. Crore	es)						
6.5	0.0	0.0	0.0	0.0	0.0	6.8	0.0	13.3
Revised estimate	es 2013-14 (	(in Rs. Crores	)					
0.0	0.0	0.0	0.0	0.0	0.0	2.9	0.0	2.9



### What is the status of work in your ward budget 2014-15?



3.3 Cr. (24.8%)

#### **Current Works**

What are the new works planned for 14-15?

# **Cr.** (7.5%)

#### **Spillover Works**

How many projects from past years remain incomplete?

# 2.4 Cr. (18.1%)

#### **Pending Bills**

How much of your budget will go towards paying off bills from last year?


## 6.6 Cr. (49.6%)

#### **Unassigned Works**

Where's the status of work for these projects?



## What other funds are there in Budget 2014-15 to develop your Ward?



#### Funds for your Zone (35 Wards)







#### Funds not assigned to any Ward/AC/Zone (all 198 Wards)







<sup>\*</sup> The funds for your AC are those funds which do not have the ward specified but can be assigned to any or all wards in your AC. The same applies for funds in your zone and the city. Speak to your corporator requesting for allocation from these buckets.



www.ichangemycity.com/budget

Area:

\*Inner Ward / Outer Ward :

## INNER WARD

WQS 2013 Rank

\*Inner Wards are mostly BMP Wards. Outer Wards were newly added to BMP in 2009.

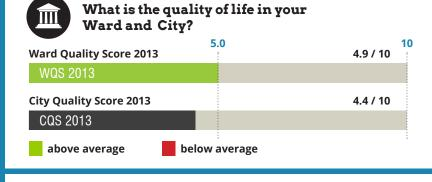
#115 VANNARPET

Sri. S Vijayan

**Assembly Constituency (AC):** SHANTHINAGAR

Zone:

**EAST BANGALORE** 



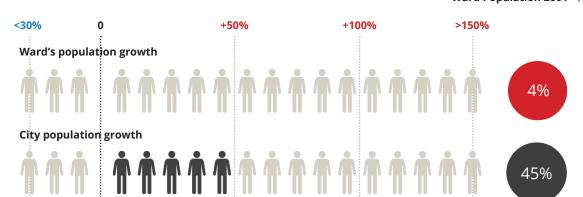


What is the population growth in your Ward and City from 2001 to 2011?

37 060 **Ward Population 2011** 

35,532

Ward Population 2001





What is your Ward's share in Budget 2014-15?



**Decrease in population** 

is your Ward's share in **Budget 2014-15** 



is the average share of a Ward in Budget 2014-15

Rs.1,844 is allocated to every citizen in your ward



Have you got enough funds for your Ward, compared to what other Wards have got?

Your WQS is above average, your population growth is low and your per capita allocation is low

#### How will you:

- Improve your Ward Quality Score
- Deal with your Ward's population growth
- Meet urgent needs of citizens in your Ward





www.ichangemycity.com/budget



















= Total

Roads

Footpaths

Storm
Water
Draine

Garbage

Public Amenities

Playgrounds, Parks &


Other Infrastructure & Services

Others

		Drains			Lakes	& Services		
Percentage (%)								
0.0	0.0	0.0	0.0	0.0	0.0	100.0	0.0	100
Budget 2014-15	(in Rs. Crore	es)						
0.0	0.0	0.0	0.0	0.0	0.0	6.8	0.0	6.8
Revised estimat	es 2013-14 (	in Rs. Crore	5)					
0.0	0.0	0.0	0.0	0.0	0.0	2.9	0.0	2.9



# What is the status of work in your ward budget 2014-15?



3.3 Cr. (48.5%)

#### **Current Works**

What are the new works planned for 14-15?

1.0 Cr. (14.7%)

#### **Spillover Works**

How many projects from past years remain incomplete?

2.4 Cr. (35.3%)

#### **Pending Bills**

How much of your budget will go towards paying off bills from last year?


0.1 Cr.<sub>(1.5%)</sub>

#### **Unassigned Works**

Where's the status of work for these projects?



# What other funds are there in Budget 2014-15 to develop your Ward?



## Funds for your Zone (35 Wards)







## Funds not assigned to any Ward/AC/Zone (all 198 Wards)





242

<sup>\*</sup> The funds for your AC are those funds which do not have the ward specified but can be assigned to any or all wards in your AC. The same applies for funds in your zone and the city. Speak to your corporator requesting for allocation from these buckets.



www.ichangemycity.com/budget

Area:

0.5 km

\*Inner Ward / Outer Ward :

## **INNER WARD**

\*Inner Wards are mostly BMP Wards. Outer Wards were newly added to BMP in 2009.

#116 NILASANDRA

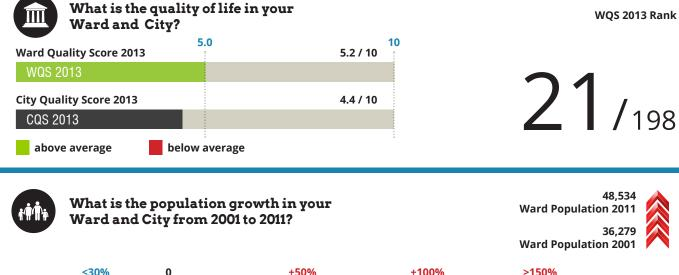
Sri. Lokesh

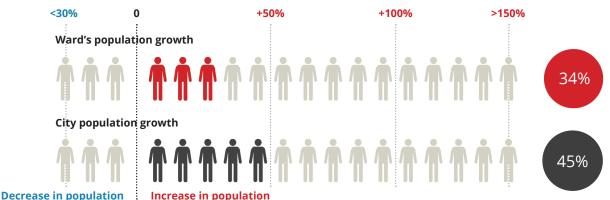
Assembly Constituency (AC):

SHANTHINAGAR

Zone :

**EAST BANGALORE** 







What is your Ward's share in Budget 2014-15?



6.8 Cr

is your Ward's share in Budget 2014-15



9 8 Cr

is the average share of a Ward in Budget 2014-15

Rs.1,408 is allocated to every citizen in your ward



Have you got enough funds for your Ward, compared to what other Wards have got?

Your WQS is above average, your population growth is low and your per capita allocation is low

#### How will you:

- Improve your Ward Quality Score
- Deal with your Ward's population growth
- Meet urgent needs of citizens in your Ward







www.ichangemycity.com/budget



















= Total

Roads

Footpaths

Storm
Water
Draine

Garbage

Public Amenities

Playgrounds, Parks &

Other Infrastructure & Services

Others

			Drains			Lakes	& Services		
Pe	ercentage (%)								
	0.0	0.0	0.0	0.0	0.0	0.0	100.0	0.0	100
Вι	udget 2014-15	(in Rs. Crore	es)						
	0.0	0.0	0.0	0.0	0.0	0.0	6.8	0.0	6.8
Re	evised estimat	tes 2013-14 (	in Rs. Crores	s)					
	0.0	0.0	0.0	0.0	0.0	0.0	2.9	0.0	2.9



# What is the status of work in your ward budget 2014-15?



3.3 Cr. (48.5%)

#### **Current Works**

What are the new works planned for 14-15?

## 1.0 Cr. (14.7%)

#### **Spillover Works**

How many projects from past years remain incomplete?

2.4 Cr. (35.3%)

#### **Pending Bills**

How much of your budget will go towards paying off bills from last year?


0.1 Cr.<sub>(1.5%)</sub>

#### **Unassigned Works**

Where's the status of work for these projects?



# What other funds are there in Budget 2014-15 to develop your Ward?



## Funds for your Zone (35 Wards)







## Funds not assigned to any Ward/AC/Zone (all 198 Wards)





242

<sup>\*</sup> The funds for your AC are those funds which do not have the ward specified but can be assigned to any or all wards in your AC. The same applies for funds in your zone and the city. Speak to your corporator requesting for allocation from these buckets.



www.ichangemycity.com/budget

Area:

 $2.7_{\rm km^2}$ 

\*Inner Ward / Outer Ward :

## INNER WARD

\*Inner Wards are mostly BMP Wards.
Outer Wards were newly added to BMP in 2009.

#117 SHANTHI NAGAR

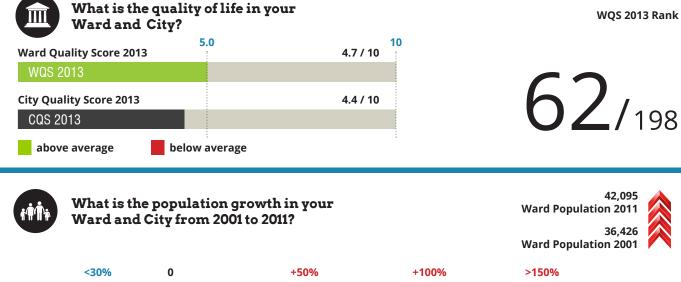
Smt. P Sowmya

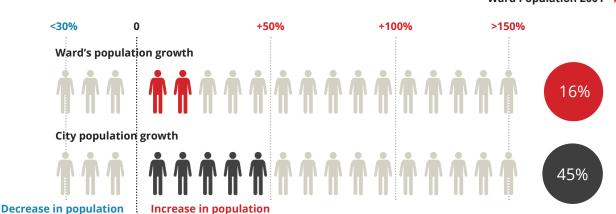
Assembly Constituency (AC):

SHANTHINAGAR

Zone:

**EAST BANGALORE** 







What is your Ward's share in Budget 2014-15?



6.8 Cr

is your Ward's share in Budget 2014-15



9 8 Cr

is the average share of a Ward in Budget 2014-15

Rs.1,627 is allocated to every citizen in your ward



Have you got enough funds for your Ward, compared to what other Wards have got?

Your WQS is above average, your population growth is low and your per capita allocation is low

#### How will you:

- Improve your Ward Quality Score
- Deal with your Ward's population growth
- Meet urgent needs of citizens in your Ward





www.ichangemycity.com/budget



















Total

Roads

Footpaths

Storm
Water
Drains

Garbage

Public

Playgrounds, Parks &

Other

Others

noud	rootpatiio	Water Drains	Garbage	Amenities	Parks & Lakes	Infrastructure & Services	Omers	
Percentage (%)								
0.0	0.0	0.0	0.0	0.0	0.0	100.0	0.0	100
Budget 2014-15	(in Rs. Crore	es)						
0.0	0.0	0.0	0.0	0.0	0.0	6.8	0.0	6.8
Revised estimat	es 2013-14 (i	in Rs. Crores	)					
0.2	0.0	0.0	0.0	0.0	0.0	2.9	0.0	3.1



### What is the status of work in your ward budget 2014-15?



3.3 Cr. (48.5%)

#### **Current Works**

What are the new works planned for 14-15?

## **Cr.** (14.7%)

#### **Spillover Works**

How many projects from past years remain incomplete?

2.4 Cr. (35.3%)

#### **Pending Bills**

How much of your budget will go towards paying off bills from last year?


0.1 Cr.<sub>(1.5%)</sub>

#### **Unassigned Works**

Where's the status of work for these projects?



### What other funds are there in Budget 2014-15 to develop your Ward?



#### Funds for your Zone (35 Wards)







#### Funds not assigned to any Ward/AC/Zone (all 198 Wards)





<sup>\*</sup> The funds for your AC are those funds which do not have the ward specified but can be assigned to any or all wards in your AC. The same applies for funds in your zone and the city. Speak to your corporator requesting for allocation from these buckets.



www.ichangemycity.com/budget

Area:

 $\left( \begin{array}{c} 1 \end{array} \right)_{km^2}$ 

\*Inner Ward / Outer Ward :

## INNER WARD

WQS 2013 Rank

\*Inner Wards are mostly BMP Wards. Outer Wards were newly added to BMP in 2009.

#118 SUDHAM NAGARA

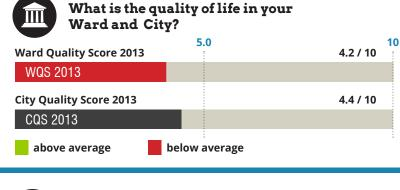
Smt. Kumari Avvayi

**Assembly Constituency (AC):** 

**CHIKPET** 

Zone:

WEST BANGALORE



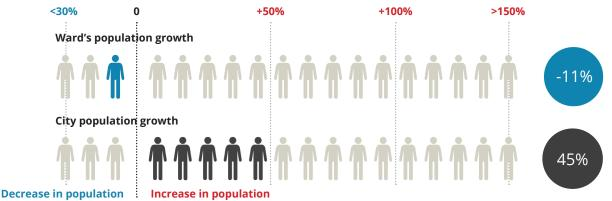
125/198



What is the population growth in your Ward and City from 2001 to 2011?

28,784 Ward Population 2011

32,202 Ward Population 2001





What is your Ward's share in Budget 2014-15?



12.8 cr.

is your Ward's share in Budget 2014-15



9.8Cr

is the average share of a Ward in Budget 2014-15

Rs.4,459 is allocated to every citizen in your ward



Have you got enough funds for your Ward, compared to what other Wards have got?

Your WQS is below average, your population growth is low and your per capita allocation is high

#### How will you:

- Improve your Ward Quality Score
- Deal with your Ward's population growth
- Meet urgent needs of citizens in your Ward





www.ichangemycity.com/budget











Public

Amenities









Total

Roads

Percentage (%)

Footpaths

Storm Water Drains Garbage

Playgrounds, Parks &

Lakes

Other Infrastructure & Services

Others

	7.8	0.0	0.0	0.0	0.0	0.0
Budget	2014-15 (in	Rs. Crores)				
	1.0	0.0	0.0	0.0	0.0	0.0

Revised estimates 2013-14 (in Rs. Crores)

0.0 0.0

11.8

92.2

0.0

0.0

12.8

100

0.0

0.0

0.0

0.0

2.9

0.0



### What is the status of work in your ward budget 2014-15?



4.3 Cr. (33.6%)

#### **Current Works**

What are the new works planned for 14-15?

(7.8%)

### **Spillover Works**

How many projects from past years remain incomplete?

2.4 Cr. (18.8%)

#### **Pending Bills**

How much of your budget will go towards paying off bills from last year?


5.1 Cr. (39.8%)

#### **Unassigned Works**

Where's the status of work for these projects?



## What other funds are there in Budget 2014-15 to develop your Ward?



#### Funds for your Zone (48 Wards)







#### Funds not assigned to any Ward/AC/Zone (all 198 Wards)







<sup>\*</sup> The funds for your AC are those funds which do not have the ward specified but can be assigned to any or all wards in your AC. The same applies for funds in your zone and the city. Speak to your corporator requesting for allocation from these buckets.



www.ichangemycity.com/budget

Area:

\*Inner Ward / Outer Ward :

## INNER WARD

WQS 2013 Rank

\*Inner Wards are mostly BMP Wards. Outer Wards were newly added to BMP in 2009.

#119 DHARMARAYA SWAMY TEMPLE WARD

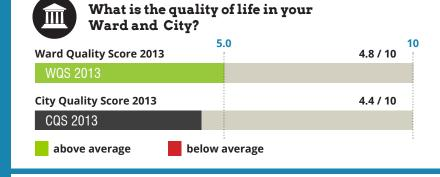
Sri. P Dhanarai

Assembly Constituency (AC):

CHIKPET

Zone:

WEST BANGALORE



51/198

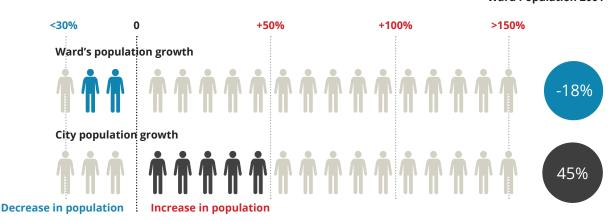


What is the population growth in your Ward and City from 2001 to 2011?

27,076 **Ward Population 2011** 

33,199

Ward Population 2001





What is your Ward's share in Budget 2014-15?



is your Ward's share in **Budget 2014-15** 



is the average share of a Ward in Budget 2014-15

Rs.3,178 is allocated to every citizen in your ward



Have you got enough funds for your Ward, compared to what other Wards have got?

Your WQS is above average, your population growth is low and your per capita allocation is high

#### How will you:

- Improve your Ward Quality Score
- Deal with your Ward's population growth
- Meet urgent needs of citizens in your Ward





www.ichangemycity.com/budget



















= Total

100

8.5

Roads

Percentage (%)

17.6

1.5

0.0

Budget 2014-15 (in Rs. Crores)

Footpaths

0.0

0.0

Revised estimates 2013-14 (in Rs. Crores)

0.0

Storm
Water
Drains

0.0

0.0

0.0

Garbage

0.0

0.0

0.0

Public Amenities

2.4

0.2

0.0

Playgrounds, Parks & Lakes

0.0

0.0

0.0

Other Infrastructure & Services

80.0

6.8

2.9

Others

0.0

0.0

0.0

# What is the status of work in your ward budget 2014-15?



4.2 Cr. (49.4%)

#### **Current Works**

What are the new works planned for 14-15?

1.0 Cr. (11.8%)

#### **Spillover Works**

How many projects from past years remain incomplete?

3.2 Cr. (37.6%)

#### Pending Bills

How much of your budget will go towards paying off bills from last year?


0.1 Cr.<sub>(1.2%)</sub>

#### **Unassigned Works**

Where's the status of work for these projects?



# What other funds are there in Budget 2014-15 to develop your Ward?



#### Funds for your Zone (48 Wards)







## Funds not assigned to any Ward/AC/Zone (all 198 Wards)





242

<sup>\*</sup> The funds for your AC are those funds which do not have the ward specified but can be assigned to any or all wards in your AC. The same applies for funds in your zone and the city. Speak to your corporator requesting for allocation from these buckets.



www.ichangemycity.com/budget

Area:

0.8 km<sup>2</sup>

\*Inner Ward / Outer Ward:

## **INNER WARD**

\*Inner Wards are mostly BMP Wards.
Outer Wards were newly added to BMP in 2009.

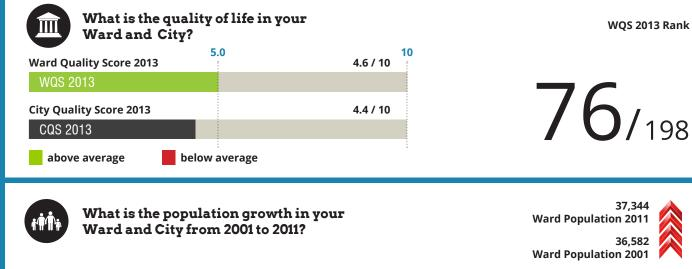
#120 COTTONPETE

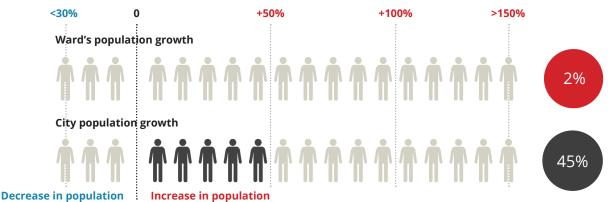
**Smt. Vasanth Kumari** 

Assembly Constituency (AC): GANDHINAGAR

Zone :

**WEST BANGALORE** 







What is your Ward's share in Budget 2014-15?



7.2 Cr.

is your Ward's share in Budget 2014-15



9.8Cr

is the average share of a Ward in Budget 2014-15

Rs.1,952 is allocated to every citizen in your ward



Have you got enough funds for your Ward, compared to what other Wards have got?

Your WQS is above average, your population growth is low and your per capita allocation is low

#### How will you:

- Improve your Ward Quality Score
- Deal with your Ward's population growth
- Meet urgent needs of citizens in your Ward





www.ichangemycity.com/budget



















Total

Footpaths

Storm

Garbage

Public

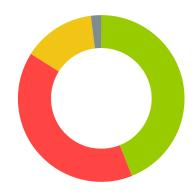
Playgrounds,

Others

		Water Drains		Amenities	Parks & Lakes	Infrastructure & Services		
Percentage (%)								
0.0	0.0	0.0	0.0	2.8	0.0	97.2	0.0	100
Budget 2014-15 (	in Rs. Crore	es)						
0.0	0.0	0.0	0.0	0.2	0.0	7.0	0.0	7.2
Revised estimate	es 2013-14 (	(in Rs. Crores	;)					
0.0	0.0	0.0	0.0	0.0	0.0	3.2	0.0	3.2



### What is the status of work in your ward budget 2014-15?



3.2 Cr. (44.4%)

#### **Current Works**

What are the new works planned for 14-15?

Cr. (13.9%)

#### **Spillover Works**

How many projects from past years remain incomplete?

2.9 Cr. (40.3%)

How much of your budget will go towards paying off bills from last year?


0.1 Cr.<sub>(1.4%)</sub>

#### **Unassigned Works**

Where's the status of work for these projects?



### What other funds are there in Budget 2014-15 to develop your Ward?



#### Funds for your Zone (48 Wards)







#### Funds not assigned to any Ward/AC/Zone (all 198 Wards)





<sup>\*</sup> The funds for your AC are those funds which do not have the ward specified but can be assigned to any or all wards in your AC. The same applies for funds in your zone and the city. Speak to your corporator requesting for allocation from these buckets.



www.ichangemycity.com/budget

Area:

0.8 km $^{2}$ 

\*Inner Ward / Outer Ward:

## **INNER WARD**

\*Inner Wards are mostly BMP Wards.
Outer Wards were newly added to BMP in 2009.

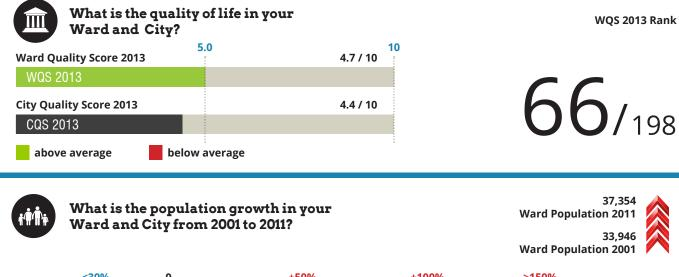
#121 BINNIPETE

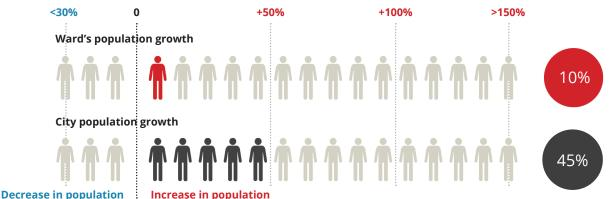
Smt. N SriVidya

Assembly Constituency (AC):
GANDHINAGAR

Zone ·

**WEST BANGALORE** 







What is your Ward's share in Budget 2014-15?



7.8 Cr

is your Ward's share in Budget 2014-15



9.8Cr

is the average share of a Ward in Budget 2014-15

Rs.2,097 is allocated to every citizen in your ward



Have you got enough funds for your Ward, compared to what other Wards have got?

Your WQS is above average, your population growth is low and your per capita allocation is low

#### How will you:

- Improve your Ward Quality Score
- Deal with your Ward's population growth
- Meet urgent needs of citizens in your Ward





www.ichangemycity.com/budget



















Total

Roads

Footpaths

Storm Water Garbage

Public

Playgrounds, Parks &

Other Infrastructure Others

			Water Drains		Amenities	Parks & Lakes	Infrastructure & Services		
F	Percentage (%)								
	0.0	0.0	0.0	0.0	0.0	12.8	87.2	0.0	100
ı	Budget 2014-15	(in Rs. Crore	s)						
	0.0	0.0	0.0	0.0	0.0	1.0	6.8	0.0	7.8
ı	Revised estimat	tes 2013-14 (i	in Rs. Crores	<b>)</b>					
	0.0	0.0	0.0	0.0	0.0	0.0	2.9	0.0	2.9



### What is the status of work in your ward budget 2014-15?



3.3 Cr. (42.3%)

What are the new works planned for 14-15?

# 2.0 Cr. (25.6%)

#### **Spillover Works**

How many projects from past years remain incomplete?

2.4 Cr. (30.8%)

#### **Pending Bills**

How much of your budget will go towards paying off bills from last year?


0.1 Cr.<sub>(1.3%)</sub>

#### **Unassigned Works**

Where's the status of work for these projects?



## What other funds are there in Budget 2014-15 to develop your Ward?



#### Funds for your Zone (48 Wards)







#### Funds not assigned to any Ward/AC/Zone (all 198 Wards)





<sup>\*</sup> The funds for your AC are those funds which do not have the ward specified but can be assigned to any or all wards in your AC. The same applies for funds in your zone and the city. Speak to your corporator requesting for allocation from these buckets.



www.ichangemycity.com/budget

Area:

\*Inner Ward / Outer Ward :

## INNER WARD

WQS 2013 Rank

\*Inner Wards are mostly BMP Wards. Outer Wards were newly added to BMP in 2009.

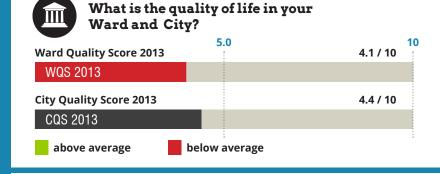
#122 KEMPAPURA

**Smt. Nirmala** 

Assembly Constituency (AC):

VIJAYANAGARA

WEST BANGALORE



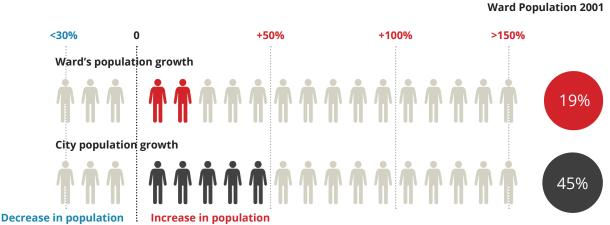
143/198



What is the population growth in your Ward and City from 2001 to 2011?

40 032 **Ward Population 2011** 

33,736





What is your Ward's share in Budget 2014-15?



is your Ward's share in **Budget 2014-15** 



is the average share of a Ward in Budget 2014-15

Rs.1,707 is allocated to every citizen in your ward



Have you got enough funds for your Ward, compared to what other Wards have got?

Your WQS is below average, your population growth is low and your per capita allocation is low

#### How will you:

- Improve your Ward Quality Score
- Deal with your Ward's population growth
- Meet urgent needs of citizens in your Ward





www.ichangemycity.com/budget





















Total

Roads

Footpaths

Storm
Water
D:

Garbage

Public Amenities


Playgrounds, Parks &

Other Infrastructure & Services Others

			Drains			Lakes	& Services		
Pe	ercentage (%)								
	0.0	0.0	0.0	0.0	0.0	0.0	100.0	0.0	100
Budget 2014-15 (in Rs. Crores)									
	0.0	0.0	0.0	0.0	0.0	0.0	6.8	0.0	6.8
Revised estimates 2013-14 (in Rs. Crores)									
	0.0	0.0	0.0	0.0	0.0	0.0	2.9	0.0	2.9



# What is the status of work in your ward budget 2014-15?



3.3 Cr. (48.5%)

#### **Current Works**

What are the new works planned for 14-15?

## 1.0 Cr. (14.7%)

#### **Spillover Works**

How many projects from past years remain incomplete?

2.4 Cr. (35.3%)

#### **Pending Bills**

How much of your budget will go towards paying off bills from last year?


0.1 Cr.<sub>(1.5%)</sub>

#### **Unassigned Works**

Where's the status of work for these projects?



## What other funds are there in Budget 2014-15 to develop your Ward?



#### Funds for your Zone (48 Wards)







## Funds not assigned to any Ward/AC/Zone (all 198 Wards)





242

<sup>\*</sup> The funds for your AC are those funds which do not have the ward specified but can be assigned to any or all wards in your AC. The same applies for funds in your zone and the city. Speak to your corporator requesting for allocation from these buckets.



www.ichangemycity.com/budget

Area:

(), 7 <sub>km</sub>:

\*Inner Ward / Outer Ward:

## INNER WARD

WQS 2013 Rank

\*Inner Wards are mostly BMP Wards. Outer Wards were newly added to BMP in 2009.

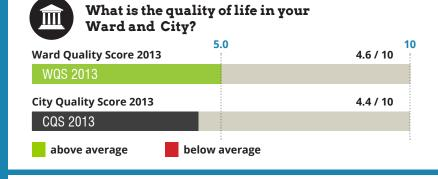
#123 VIJAYANAGAR

Sri. H Raveendra

Assembly Constituency (AC): VIJAYANAGARA

Zono:

**WEST BANGALORE** 



69/198

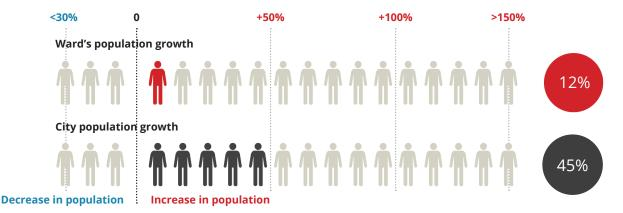


What is the population growth in your Ward and City from 2001 to 2011?

40,331 Ward Population 2011

36,077 Ward Population 2001







What is your Ward's share in Budget 2014-15?



6.8 Cr.

is your Ward's share in Budget 2014-15



9.8Cr

is the average share of a Ward in Budget 2014-15

Rs.1,695 is allocated to every citizen in your ward



Have you got enough funds for your Ward, compared to what other Wards have got?

Your WQS is above average, your population growth is low and your per capita allocation is low

#### How will you:

- Improve your Ward Quality Score
- Deal with your Ward's population growth
- Meet urgent needs of citizens in your Ward







www.ichangemycity.com/budget





















Total

Roads

Footpaths

Storm
Water
D:

Garbage

Public Amenities

Playgrounds, Parks &

Other Infrastructure & Services Others

			Drains			Lakes	& Services		
Pe	ercentage (%)								
	0.0	0.0	0.0	0.0	0.0	0.0	100.0	0.0	100
Budget 2014-15 (in Rs. Crores)									
	0.0	0.0	0.0	0.0	0.0	0.0	6.8	0.0	6.8
Revised estimates 2013-14 (in Rs. Crores)									
	0.0	0.0	0.0	0.0	0.0	0.0	2.9	0.0	2.9



# What is the status of work in your ward budget 2014-15?



3.3 Cr. (48.5%)

#### **Current Works**

What are the new works planned for 14-15?

1.0 Cr. (14.7%)

#### **Spillover Works**

How many projects from past years remain incomplete?

2.4 Cr. (35.3%)

#### **Pending Bills**

How much of your budget will go towards paying off bills from last year?


0.1 Cr.<sub>(1.5%)</sub>

#### **Unassigned Works**

Where's the status of work for these projects?



## What other funds are there in Budget 2014-15 to develop your Ward?



#### Funds for your Zone (48 Wards)







## Funds not assigned to any Ward/AC/Zone (all 198 Wards)





242

<sup>\*</sup> The funds for your AC are those funds which do not have the ward specified but can be assigned to any or all wards in your AC. The same applies for funds in your zone and the city. Speak to your corporator requesting for allocation from these buckets.



www.ichangemycity.com/budget

Area:

\*Inner Ward / Outer Ward :

## INNER WARD

WQS 2013 Rank

\*Inner Wards are mostly BMP Wards. Outer Wards were newly added to BMP in 2009.

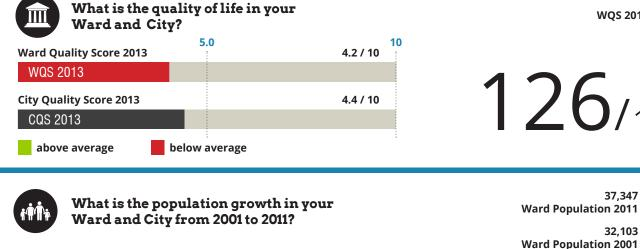
#124 HOSAHALLI

Dr. S Raju

Assembly Constituency (AC): VIJAYANAGARA

Zone:

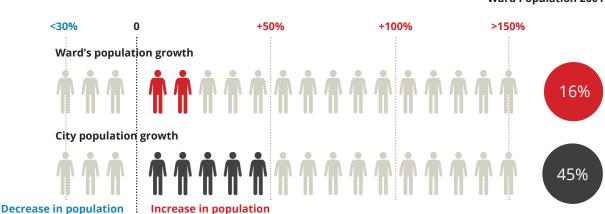
SOUTH BANGALORE



126/198

37.347

32,103





What is your Ward's share in Budget 2014-15?



is your Ward's share in **Budget 2014-15** 



is the average share of a Ward in Budget 2014-15

Rs.1,830 is allocated to every citizen in your ward



Have you got enough funds for your Ward, compared to what other Wards have got?

Your WQS is below average, your population growth is low and your per capita allocation is low

#### How will you:

- Improve your Ward Quality Score
- Deal with your Ward's population growth
- Meet urgent needs of citizens in your Ward





www.ichangemycity.com/budget



















= Total

Roads

Footpaths

Storm Water Drains Garbage

Public

Amenities

Playgrounds, Parks & Lakes

Other Infrastructure & Services Others

Percentage (%)									
	0.0	0.0	0.0	0.0	0.0	0.0	100.0	0.0	100
Budget 2014-15 (in Rs. Crores)									
	0.0	0.0	0.0	0.0	0.0	0.0	6.8	0.0	6.8
Revised estimates 2013-14 (in Rs. Crores)									
	0.0	0.0	0.0	0.0	0.0	0.0	2.9	0.0	2.9



# What is the status of work in your ward budget 2014-15?



3.3 Cr. (48.5%)

#### **Current Works**

What are the new works planned for 14-15?

1.0 Cr. (14.7%)

#### **Spillover Works**

How many projects from past years remain incomplete?

2.4 Cr. (35.3%)

#### **Pending Bills**

How much of your budget will go towards paying off bills from last year?


0.1 Cr.<sub>(1.5%)</sub>

#### **Unassigned Works**

Where's the status of work for these projects?



# What other funds are there in Budget 2014-15 to develop your Ward?



## Funds for your Zone (53 Wards)







## Funds not assigned to any Ward/AC/Zone (all 198 Wards)







<sup>\*</sup> The funds for your AC are those funds which do not have the ward specified but can be assigned to any or all wards in your AC. The same applies for funds in your zone and the city. Speak to your corporator requesting for allocation from these buckets.



www.ichangemycity.com/budget

Area:

\*Inner Ward / Outer Ward :

## INNER WARD

WQS 2013 Rank

\*Inner Wards are mostly BMP Wards. Outer Wards were newly added to BMP in 2009.

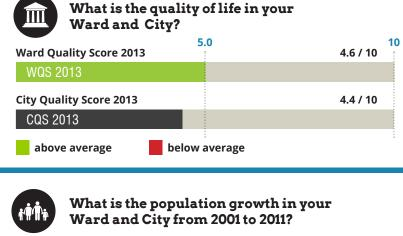


**Smt. N Shakuntala** 

Assembly Constituency (AC):

GOVINDARAJANAGAR

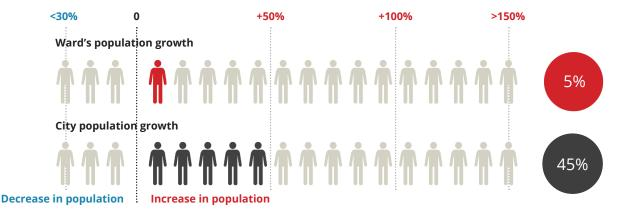
SOUTH BANGALORE





21,171 **Ward Population 2011** 

20,068 Ward Population 2001





What is your Ward's share in Budget 2014-15?



is your Ward's share in **Budget 2014-15** 



is the average share of a Ward in Budget 2014-15

Rs.3,228 is allocated to every citizen in your ward



Have you got enough funds for your Ward, compared to what other Wards have got?

Your WQS is above average, your population growth is low and your per capita allocation is high

#### How will you:

- Improve your Ward Quality Score
- Deal with your Ward's population growth
- Meet urgent needs of citizens in your Ward





www.ichangemycity.com/budget



















= Total

Footpaths

Storm Water Drains

Garbage

Public Amenities

Playgrounds, Parks &

Other Infrastructure & Services

Others

			Drains		Amenities	Lakes	& Services		
	Percentage (%)								
	0.0	0.0	0.0	0.0	0.0	0.0	100.0	0.0	100
Budget 2014-15 (in Rs. Crores)									
	0.0	0.0	0.0	0.0	0.0	0.0	6.8	0.0	6.8
	Revised estimate	es 2013-14 (	in Rs. Crores	s)					
	0.0	0.0	0.0	0.0	0.0	0.0	2.9	0.0	2.9



# What is the status of work in your ward budget 2014-15?



# 3.3 Cr. (48.5%)

#### **Current Works**

What are the new works planned for 14-15?

## 1.0 Cr. (14.7%)

#### **Spillover Works**

How many projects from past years remain incomplete?

# 2.4 Cr. (35.3%)

#### **Pending Bills**

How much of your budget will go towards paying off bills from last year?


## 0.1 Cr.<sub>(1.5%)</sub>

#### **Unassigned Works**

Where's the status of work for these projects?



# What other funds are there in Budget 2014-15 to develop your Ward?



## Funds for your Zone (53 Wards)







## Funds not assigned to any Ward/AC/Zone (all 198 Wards)







<sup>\*</sup> The funds for your AC are those funds which do not have the ward specified but can be assigned to any or all wards in your AC. The same applies for funds in your zone and the city. Speak to your corporator requesting for allocation from these buckets.



www.ichangemycity.com/budget

Area:

0.8 km $^2$ 

\*Inner Ward / Outer Ward :

## INNER WARD

\*Inner Wards are mostly BMP Wards. Outer Wards were newly added to BMP in 2009.

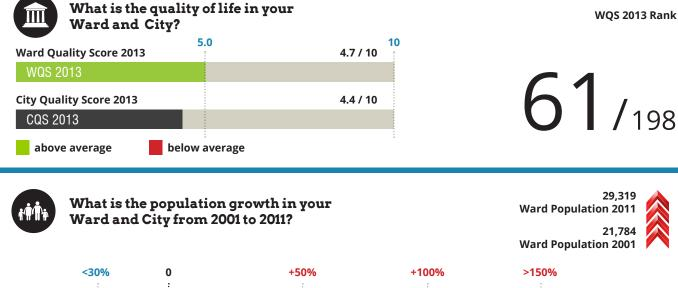
#126 MARUTHI MANDIR WARD

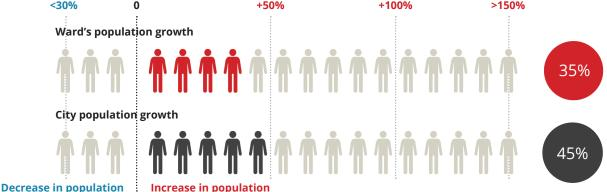
Sri. V Vagish

Assembly Constituency (AC):
GOVINDARAJANAGAR

Zone :

SOUTH BANGALORE







What is your Ward's share in Budget 2014-15?



9.4 Cr

is your Ward's share in Budget 2014-15



9.8Cr

is the average share of a Ward in Budget 2014-15

Rs.3,218 is allocated to every citizen in your ward



Have you got enough funds for your Ward, compared to what other Wards have got?

Your WQS is above average, your population growth is low and your per capita allocation is high

#### How will you:

- Improve your Ward Quality Score
- Deal with your Ward's population growth
- Meet urgent needs of citizens in your Ward





www.ichangemycity.com/budget



















= Total

Roads

Footpaths

Storm Water Drains Garbage

Public

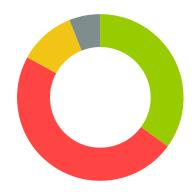
Playgrounds, Parks &

Other Infrastructure & Services Others

			Drains		Amemues	Lakes	& Services		
F	Percentage (%)								
	0.0	4.3	0.0	0.0	0.0	5.3	90.4	0.0	100
Budget 2014-15 (in Rs. Crores)									
	0.0	0.4	0.0	0.0	0.0	0.5	8.5	0.0	9.4
Revised estimates 2013-14 (in Rs. Crores)									
	0.0	0.0	0.0	0.0	0.0	0.5	3.1	0.0	3.6



# What is the status of work in your ward budget 2014-15?



3.3 Cr. (35.1%)

#### **Current Works**

What are the new works planned for 14-15?

1.0 Cr. (10.6%)

#### **Spillover Works**

How many projects from past years remain incomplete?

4.5 Cr. (47.9%)

#### Pending Bills

How much of your budget will go towards paying off bills from last year?


0.6 Cr. (6.4%)

#### **Unassigned Works**

Where's the status of work for these projects?



# What other funds are there in Budget 2014-15 to develop your Ward?



## Funds for your Zone (53 Wards)







## Funds not assigned to any Ward/AC/Zone (all 198 Wards)







<sup>\*</sup> The funds for your AC are those funds which do not have the ward specified but can be assigned to any or all wards in your AC. The same applies for funds in your zone and the city. Speak to your corporator requesting for allocation from these buckets.



www.ichangemycity.com/budget

Area:

 $\left( \begin{array}{c} 1 \end{array} \right)_{km^2}$ 

\*Inner Ward / Outer Ward:

### **INNER WARD**

WQS 2013 Rank

\*Inner Wards are mostly BMP Wards. Outer Wards were newly added to BMP in 2009.

#127 MUDALAPALYA

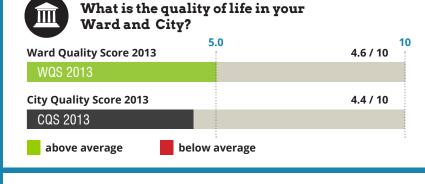
Smt. N Shanthakumari

**Assembly Constituency (AC):** 

GOVINDARAJANAGAR

Zone :

SOUTH BANGALORE



75/198

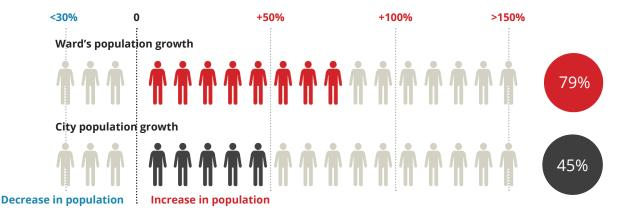


What is the population growth in your Ward and City from 2001 to 2011?

43,729 Ward Population 2011

24,487 Ward Population 2001

11 87 01





What is your Ward's share in Budget 2014-15?



6.8Cr

is your Ward's share in Budget 2014-15



9 8 Cr

is the average share of a Ward in Budget 2014-15

Rs.1,563 is allocated to every citizen in your ward



Have you got enough funds for your Ward, compared to what other Wards have got?

Your WQS is above average, your population growth is high and your per capita allocation is low

#### How will you:

- Improve your Ward Quality Score
- Deal with your Ward's population growth
- Meet urgent needs of citizens in your Ward







www.ichangemycity.com/budget



















= Total

Roads

Footpaths

Storm Water Garbage

Public Amenities

Playgrounds, Parks &

Other Infrastructure & Services Others

		Drains			Lakes	& Services		
Percentage (%)								
0.0	0.0	0.0	0.0	0.0	0.0	100.0	0.0	100
Budget 2014-15 (	(in Rs. Crore	es)						
0.0	0.0	0.0	0.0	0.0	0.0	6.8	0.0	6.8
Revised estimat	es 2013-14 (	in Rs. Crores	5)					
0.0	0.0	0.0	0.0	0.0	0.0	2.9	0.0	2.9



### What is the status of work in your ward budget 2014-15?



3.3 Cr. (48.5%)

#### **Current Works**

What are the new works planned for 14-15?

1.0 Cr. (14.7%)

#### **Spillover Works**

How many projects from past years remain incomplete?

2.4 Cr. (35.3%)

#### **Pending Bills**

How much of your budget will go towards paying off bills from last year?


0.1 Cr.<sub>(1.5%)</sub>

#### **Unassigned Works**

Where's the status of work for these projects?



### What other funds are there in Budget 2014-15 to develop your Ward?



### Funds for your Zone (53 Wards)













<sup>\*</sup> The funds for your AC are those funds which do not have the ward specified but can be assigned to any or all wards in your AC. The same applies for funds in your zone and the city. Speak to your corporator requesting for allocation from these buckets.



www.ichangemycity.com/budget

Area:

\*Inner Ward / Outer Ward :

### OUTFR WARD

WQS 2013 Rank

\*Inner Wards are mostly BMP Wards. Outer Wards were newly added to BMP in 2009.

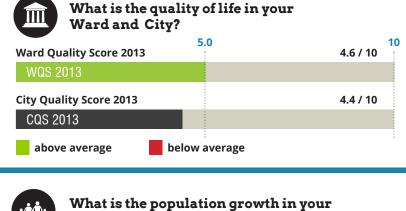
#128 NAGARABHAVI

Sri. K Umesh Shetti

Assembly Constituency (AC): GOVINDARAJANAGAR

Zone:

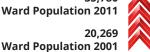
**RR NAGARA** 

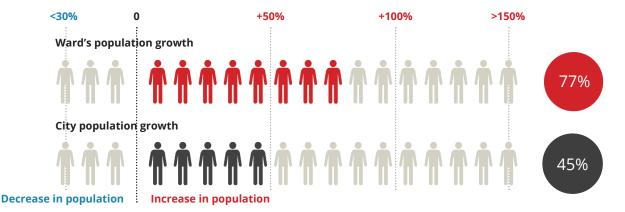




Ward and City from 2001 to 2011?

35 780 **Ward Population 2011** 20,269







What is your Ward's share in Budget 2014-15?



is your Ward's share in **Budget 2014-15** 



is the average share of a Ward in Budget 2014-15

Rs.4,463 is allocated to every citizen in your ward



Have you got enough funds for your Ward, compared to what other Wards have got?

Your WQS is above average, your population growth is high and your per capita allocation is high

#### How will you:

- Improve your Ward Quality Score
- Deal with your Ward's population growth
- Meet urgent needs of citizens in your Ward





www.ichangemycity.com/budget



















Total

Percentage (%)

20.0

Footpaths

Storm Water Drains

0.0

Garbage

Public

Amenities

16.9

Playgrounds, Parks &

Lakes

0.0

Other Infrastructure & Services

63.1

Others

0.0

Budget 2014-15	(in Rs. Crores)
3.2	0.0

0.0

0.0

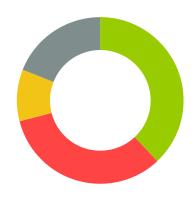
100

Revised estimates 2013-14 (in Rs. Crores)

0.0



### What is the status of work in your ward budget 2014-15?



## 6 Cr. (37.5%)

What are the new works planned for 14-15?

### 1.6 Cr. (10.0%)

### **Spillover Works**

How many projects from past years remain incomplete?

### 5.3 Cr. (33.1%)

How much of your budget will go towards paying off bills from last year?


### 3.1 Cr.<sub>(19.4%)</sub>

### **Unassigned Works**

Where's the status of work for these projects?



### What other funds are there in Budget 2014-15 to develop your Ward?



#### Funds for your Zone (8 Wards)













<sup>\*</sup> The funds for your AC are those funds which do not have the ward specified but can be assigned to any or all wards in your AC. The same applies for funds in your zone and the city. Speak to your corporator requesting for allocation from these buckets.



www.ichangemycity.com/budget

Area:

17 7 km²

\*Inner Ward / Outer Ward :

### **OUTER WARD**

WQS 2013 Rank

\*Inner Wards are mostly BMP Wards.
Outer Wards were newly added to BMP in 2009.

#129 JNANA BHARATHI WARD

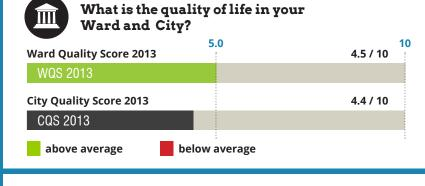
Sri. Govindaraju

Assembly Constituency (AC):

RAJARAJESHWARI NAGAR

Zone:

RR NAGARA



87/198



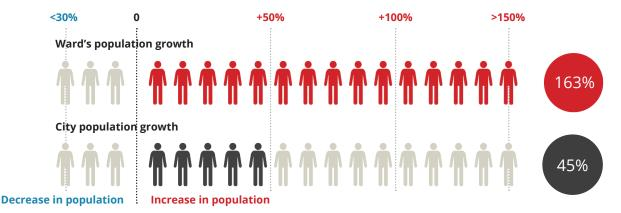
What is the population growth in your Ward and City from 2001 to 2011?

68,132 Ward Population 2011

25,889

25,889 Ward Population 2001







What is your Ward's share in Budget 2014-15?



10.2 cr.

is your Ward's share in Budget 2014-15



9 8 Cr

is the average share of a Ward in Budget 2014-15

Rs.1,509 is allocated to every citizen in your ward



Have you got enough funds for your Ward, compared to what other Wards have got?

Your WQS is above average, your population growth is high and your per capita allocation is low

#### How will you:

- Improve your Ward Quality Score
- Deal with your Ward's population growth
- Meet urgent needs of citizens in your Ward





www.ichangemycity.com/budget





















= Total

Roads

Footpaths

Storm Water Drains Garbage

Public Amenities

Playgrounds, Parks &

Other
Infrastructure
& Services

Others

			Drains			Lakes	& Services		
P	ercentage (%)								
	0.0	0.0	0.0	0.0	0.0	3.9	96.1	0.0	100
Е	Budget 2014-15	(in Rs. Crore	es)						
	0.0	0.0	0.0	0.0	0.0	0.4	9.8	0.0	10.2
R	Revised estimat	tes 2013-14 (	(in Rs. Crores	5)					
	0.0	0.0	0.0	0.0	0.0	0.0	4.4	0.0	4.4



### What is the status of work in your ward budget 2014-15?



4.4 Cr. (43.1%)

### **Current Works**

What are the new works planned for 14-15?

1.6 Cr. (15.7%)

#### **Spillover Works**

How many projects from past years remain incomplete?

3.7 Cr. (36.3%)

#### **Pending Bills**

How much of your budget will go towards paying off bills from last year?


0.5 Cr. (4.9%)

#### **Unassigned Works**

Where's the status of work for these projects?



### What other funds are there in Budget 2014-15 to develop your Ward?



### Funds for your Zone (8 Wards)













<sup>\*</sup> The funds for your AC are those funds which do not have the ward specified but can be assigned to any or all wards in your AC. The same applies for funds in your zone and the city. Speak to your corporator requesting for allocation from these buckets.



www.ichangemycity.com/budget

Area:

\*Inner Ward / Outer Ward :

### OUTFR WARD

WQS 2013 Rank

\*Inner Wards are mostly BMP Wards. Outer Wards were newly added to BMP in 2009.

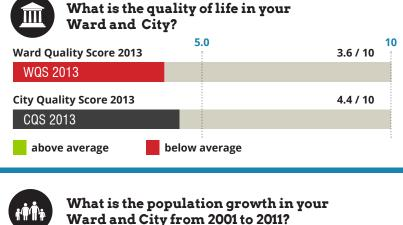
#130 ULLALU

Sri. Rajanna

Assembly Constituency (AC): YESHWANTHPUR

Zone:

**RR NAGARA** 



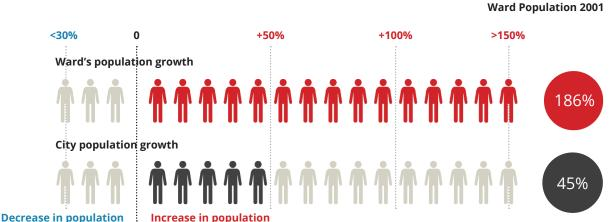
167/198



Ward and City from 2001 to 2011?

58 199 **Ward Population 2011** 

20,332





What is your Ward's share in Budget 2014-15?



is your Ward's share in **Budget 2014-15** 



is the average share of a Ward in Budget 2014-15

Rs.1,697 is allocated to every citizen in your ward



Have you got enough funds for your Ward, compared to what other Wards have got?

Your WQS is below average, your population growth is high and your per capita allocation is low

How will you:

- Improve your Ward Quality Score
- Deal with your Ward's population growth
- Meet urgent needs of citizens in your Ward





www.ichangemycity.com/budget



















= Total

Roads

Footpaths

Storm Water Drains Garbage

Public Amenities

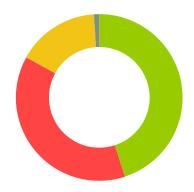
Playgrounds, Parks & Lakes

Other Infrastructure & Services Others

Per	centage (%)								
	0.0	0.0	0.0	0.0	0.0	0.0	100.0	0.0	100
Buc	lget 2014-15	(in Rs. Crore	es)						
	0.0	0.0	0.0	0.0	0.0	0.0	9.8	0.0	9.8
Rev	vised estima	tes 2013-14 (	in Rs. Crore	s)					
	0.0	0.0	0.0	0.0	0.0	0.0	4.4	0.0	4.4



## What is the status of work in your ward budget 2014-15?



4.4 Cr. (44.9%)

### **Current Works**

What are the new works planned for 14-15?

1.6 Cr. (16.3%)

#### **Spillover Works**

How many projects from past years remain incomplete?

3.7 Cr. (37.8%)

#### **Pending Bills**

How much of your budget will go towards paying off bills from last year?


0.1 Cr.<sub>(1.0%)</sub>

#### **Unassigned Works**

Where's the status of work for these projects?



### What other funds are there in Budget 2014-15 to develop your Ward?



### Funds for your Zone (8 Wards)







### Funds not assigned to any Ward/AC/Zone (all 198 Wards)





242

<sup>\*</sup> The funds for your AC are those funds which do not have the ward specified but can be assigned to any or all wards in your AC. The same applies for funds in your zone and the city. Speak to your corporator requesting for allocation from these buckets.



www.ichangemycity.com/budget

Area:

 $7.1_{\rm km^2}$ 

\*Inner Ward / Outer Ward :

### **OUTER WARD**

WQS 2013 Rank

\*Inner Wards are mostly BMP Wards.
Outer Wards were newly added to BMP in 2009.

#131 NAYANDAHALLI

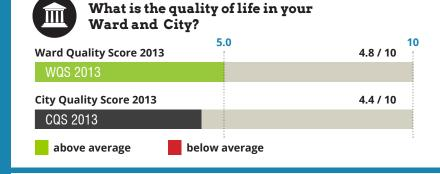
Smt. H S Rajajeshwari

Assembly Constituency (AC):

GOVINDARAJANAGAR

Zone:

RR NAGARA



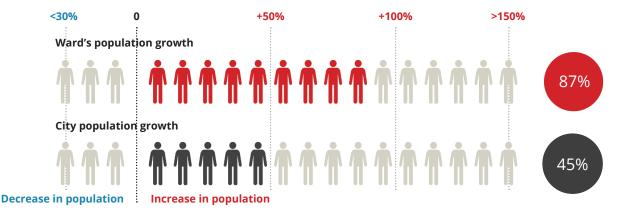
47/198



What is the population growth in your Ward and City from 2001 to 2011?

42,785 Ward Population 2011

22,878 Ward Population 2001





What is your Ward's share in Budget 2014-15?



9.9 Cr.

is your Ward's share in Budget 2014-15



9 8 Cr

is the average share of a Ward in Budget 2014-15

Rs.2,325 is allocated to every citizen in your ward



Have you got enough funds for your Ward, compared to what other Wards have got?

Your WQS is above average, your population growth is high and your per capita allocation is high

How will you:

- Improve your Ward Quality Score
- Deal with your Ward's population growth
- Meet urgent needs of citizens in your Ward





www.ichangemycity.com/budget



















= Total

Footpaths

Storm Water

Garbage

Public

Amenities

Playgrounds, Parks &

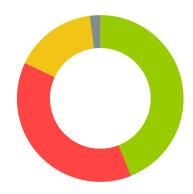
Other Infrastructure

Others

		Drains			Lakes	& Services		
Percentage (%)								
0.0	0.0	0.0	0.0	1.0	0.0	99.0	0.0	100
Budget 2014-15	(in Rs. Crore	es)						
0.0	0.0	0.0	0.0	0.1	0.0	9.8	0.0	9.9
Revised estimat	es 2013-14 (	in Rs. Crores	5)					
0.0	0.0	0.0	0.0	0.0	0.0	4.4	0.0	4.4



### What is the status of work in your ward budget 2014-15?



4.4 Cr. (44.4%)

#### **Current Works**

What are the new works planned for 14-15?

### 1.6 Cr. (16.2%)

#### **Spillover Works**

How many projects from past years remain incomplete?

3.8 Cr. (38.4%)

#### **Pending Bills**

How much of your budget will go towards paying off bills from last year?


0.1 Cr.<sub>(1.0%)</sub>

#### **Unassigned Works**

Where's the status of work for these projects?



### What other funds are there in Budget 2014-15 to develop your Ward?



### Funds for your Zone (8 Wards)





### Funds not assigned to any Ward/AC/Zone (all 198 Wards)





242

<sup>\*</sup> The funds for your AC are those funds which do not have the ward specified but can be assigned to any or all wards in your AC. The same applies for funds in your zone and the city. Speak to your corporator requesting for allocation from these buckets.



www.ichangemycity.com/budget

Area:

\*Inner Ward / Outer Ward :

### INNER WARD

WQS 2013 Rank

\*Inner Wards are mostly BMP Wards. Outer Wards were newly added to BMP in 2009.

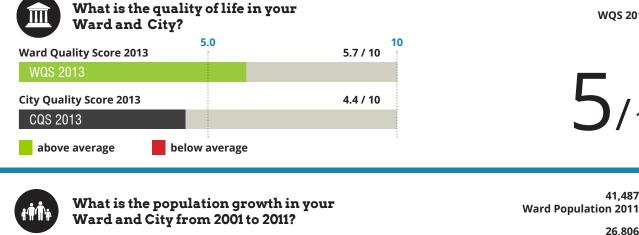
#132 ATTIGUPPE

Sri. K Doddanna

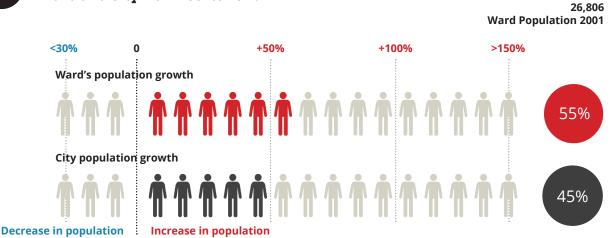
Assembly Constituency (AC): VIJAYANAGARA

Zone:

SOUTH BANGALORE



41 487





What is your Ward's share in Budget 2014-15?



is your Ward's share in **Budget 2014-15** 



is the average share of a Ward in Budget 2014-15

Rs.1,647 is allocated to every citizen in your ward



Have you got enough funds for your Ward, compared to what other Wards have got?

Your WQS is above average, your population growth is high and your per capita allocation is low

#### How will you:

- Improve your Ward Quality Score
- Deal with your Ward's population growth
- Meet urgent needs of citizens in your Ward







www.ichangemycity.com/budget



















= Total

Footpaths

Storm Water Drains

Garbage

Public Amenities

Playgrounds, Parks & Lakes

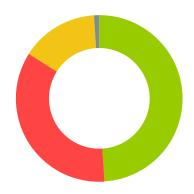
Other Infrastructure & Services

Others

							%)	Percentage (
100	0.0	100.0	0.0	0.0	0.0	0.0	0.0	0.0
						ores)	15 (in Rs. Cr	Budget 2014-
6.	0.0	6.8	0.0	0.0	0.0	0.0	0.0	0.0
					res)	4 (in Rs. Cro	nates 2013-1	Revised estin
2.	0.0	2.9	0.0	0.0	0.0	0.0	0.0	0.0



### What is the status of work in your ward budget 2014-15?



3.3 Cr. (48.5%)

#### **Current Works**

What are the new works planned for 14-15?

### 1.0 Cr. (14.7%)

#### **Spillover Works**

How many projects from past years remain incomplete?

### 2.4 Cr. (35.3%)

#### **Pending Bills**

How much of your budget will go towards paying off bills from last year?


### 0.1 Cr.<sub>(1.5%)</sub>

#### **Unassigned Works**

Where's the status of work for these projects?



### What other funds are there in Budget 2014-15 to develop your Ward?



### Funds for your Zone (53 Wards)













<sup>\*</sup> The funds for your AC are those funds which do not have the ward specified but can be assigned to any or all wards in your AC. The same applies for funds in your zone and the city. Speak to your corporator requesting for allocation from these buckets.



www.ichangemycity.com/budget

Area:

 $1.1_{\mathrm{km}^2}$ 

\*Inner Ward / Outer Ward:

### INNER WARD

WQS 2013 Rank

\*Inner Wards are mostly BMP Wards. Outer Wards were newly added to BMP in 2009.

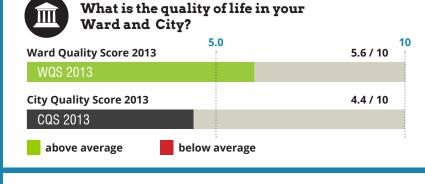


Sri. R Chandrashekarayya

Assembly Constituency (AC): VIJAYANAGARA

Zone:

**SOUTH BANGALORE** 



6/108

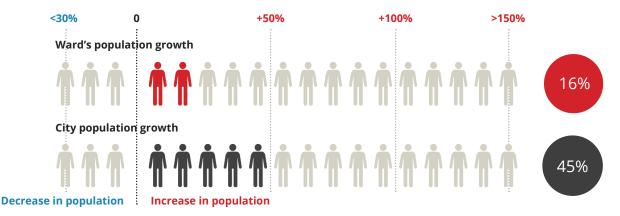
††Ť†

What is the population growth in your Ward and City from 2001 to 2011?

35,113 Ward Population 2011

30,355 Ward Population 2001

55 01





What is your Ward's share in Budget 2014-15?



14.9 Cr.

is your Ward's share in Budget 2014-15



9.8Cr

is the average share of a Ward in Budget 2014-15

Rs.4,245 is allocated to every citizen in your ward



Have you got enough funds for your Ward, compared to what other Wards have got?

Your WQS is above average, your population growth is low and your per capita allocation is high

#### How will you:

- Improve your Ward Quality Score
- Deal with your Ward's population growth
- Meet urgent needs of citizens in your Ward





www.ichangemycity.com/budget



















Total

Roads

Percentage (%)

53.7

Footpaths

0.0

Storm Water Drains Garbage

Public

Amenities

0.7

Playgrounds,

Parks &

Lakes

0.0

Other Infrastructure & Services

Others

0.0

8.0	0.0

Budget 2014-15 (in Rs. Crores)

0.0

0.0

0.0

0.0

0.1

0.0

6.8

45.6

0.0

14.9

100

Revised estimates 2013-14 (in Rs. Crores)

0.5

0.0

0.0

0.0

0.1

0.0

2.9

0.0



### What is the status of work in your ward budget 2014-15?



3.3 Cr. (22.2%)

What are the new works planned for 14-15?

(6.7%)

#### **Spillover Works**

How many projects from past years remain incomplete?

2.4 Cr. (16.1%)

#### **Pending Bills**

How much of your budget will go towards paying off bills from last year?


8.2 Cr. (55.0%)

### **Unassigned Works**

Where's the status of work for these projects?



### What other funds are there in Budget 2014-15 to develop your Ward?



### Funds for your Zone (53 Wards)













<sup>\*</sup> The funds for your AC are those funds which do not have the ward specified but can be assigned to any or all wards in your AC. The same applies for funds in your zone and the city. Speak to your corporator requesting for allocation from these buckets.



www.ichangemycity.com/budget

Area:

\*Inner Ward / Outer Ward :

### INNER WARD

WQS 2013 Rank

\*Inner Wards are mostly BMP Wards. Outer Wards were newly added to BMP in 2009.

#134 BAPUJI NAGAR

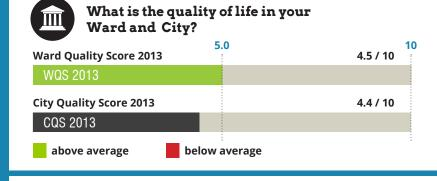
Sri. V Krishna

Assembly Constituency (AC):

VIJAYANAGARA

Zone:

SOUTH BANGALORE

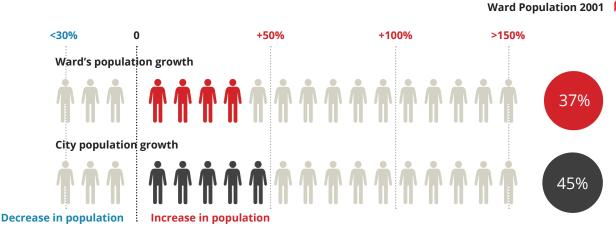




What is the population growth in your Ward and City from 2001 to 2011?

49 484 **Ward Population 2011** 

36,234





What is your Ward's share in Budget 2014-15?



is your Ward's share in **Budget 2014-15** 



is the average share of a Ward in Budget 2014-15

Rs.2,776 is allocated to every citizen in your ward



Have you got enough funds for your Ward, compared to what other Wards have got?

Your WQS is average, your population growth is low and your per capita allocation is high

#### How will you:

- Improve your Ward Quality Score
- Deal with your Ward's population growth
- Meet urgent needs of citizens in your Ward





www.ichangemycity.com/budget



















= Total

Footpaths

Storm Water Drains

Garbage

Public Amenities

Playgrounds, Parks &

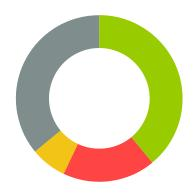
Other Infrastructure & Services

Others

		& Services	Lakes			Drains		
								Percentage (%)
100	0.0	53.3	2.9	0.0	0.0	0.0	0.0	43.8
						es)	(in Rs. Crore	Budget 2014-15
13.7	0.0	7.3	0.4	0.0	0.0	0.0	0.0	6.0
					;)	in Rs. Crores	tes 2013-14 (	Revised estima
3.4	0.0	2.9	0.0	0.0	0.0	0.0	0.0	0.5



### What is the status of work in your ward budget 2014-15?



5.3 Cr. (38.7%)

#### **Current Works**

What are the new works planned for 14-15?

1.0 Cr. (7.3%)

#### **Spillover Works**

How many projects from past years remain incomplete?

## 2.4 Cr. (17.5%)

#### **Pending Bills**

How much of your budget will go towards paying off bills from last year?


5.0 Cr. (36.5%)

#### **Unassigned Works**

Where's the status of work for these projects?



## What other funds are there in Budget 2014-15 to develop your Ward?



### Funds for your Zone (53 Wards)













<sup>\*</sup> The funds for your AC are those funds which do not have the ward specified but can be assigned to any or all wards in your AC. The same applies for funds in your zone and the city. Speak to your corporator requesting for allocation from these buckets.



www.ichangemycity.com/budget

Area:

0.3 km<sup>2</sup>

\*Inner Ward / Outer Ward :

### **INNER WARD**

\*Inner Wards are mostly BMP Wards. Outer Wards were newly added to BMP in 2009.

#135 PADARAYANAPURA

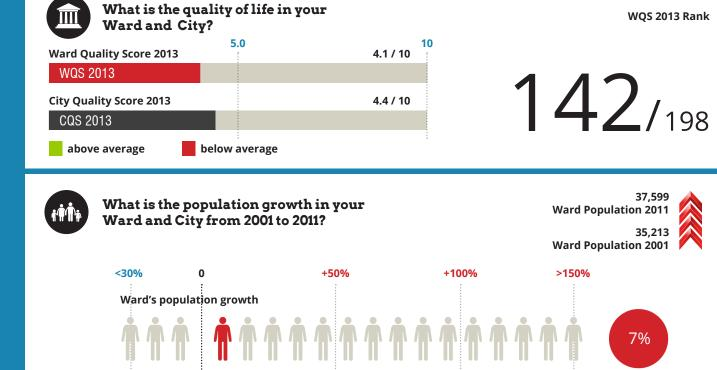
Smt. Najini Begum

Assembly Constituency (AC):

CHAMARAJPET

Zone:

**SOUTH BANGALORE** 



What is your Ward's share in Budget 2014-15?

City population growth



**Decrease in population** 

6.8 Cr.

is your Ward's share in Budget 2014-15



9.8Cr

is the average share of a Ward in Budget 2014-15

Rs.1,818 is allocated to every citizen in your ward



Have you got enough funds for your Ward, compared to what other Wards have got?

45%

Your WQS is below average, your population growth is low and your per capita allocation is low

#### How will you:

- Improve your Ward Quality Score
- Deal with your Ward's population growth
- Meet urgent needs of citizens in your Ward





www.ichangemycity.com/budget



















Total

Roads

Percentage (%)

0.0

0.0

Footpaths

Storm	
Water	
Drains	

0.0

Garbage

Public Amenities

0.0

Playgrounds, Parks & Lakes

0.0

Other Infrastructure & Services

100.0

Others

0.0

Revised estimate	oc 2012
Keviseu estiiliat	C3 20 13·
0.0	

0.0

0.0

0.0

0.0

0.0

0.0

0.0

6.8

0.0

6.8

100

-14 (in Rs. Crores)

0.0 0.0

Budget 2014-15 (in Rs. Crores)

0.0

0.0

0.0

0.0

2.9

0.0



### What is the status of work in your ward budget 2014-15?



3.3 Cr. (48.5%)

What are the new works planned for 14-15?

(14.7%)

**Spillover Works** 

How many projects from past years remain incomplete?

2.4 Cr. (35.3%)

**Pending Bills** 

How much of your budget will go towards paying off bills from last year?


0.1 Cr.<sub>(1.5%)</sub>

**Unassigned Works** 

Where's the status of work for these projects?



### What other funds are there in Budget 2014-15 to develop your Ward?



### Funds for your Zone (53 Wards)













<sup>\*</sup> The funds for your AC are those funds which do not have the ward specified but can be assigned to any or all wards in your AC. The same applies for funds in your zone and the city. Speak to your corporator requesting for allocation from these buckets.



www.ichangemycity.com/budget

Area:

\*Inner Ward / Outer Ward :

### INNER WARD

WQS 2013 Rank

\*Inner Wards are mostly BMP Wards. Outer Wards were newly added to BMP in 2009.

#136 JAGAJIVANARAMNAGAR

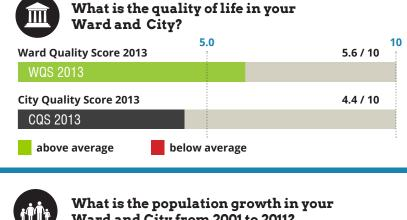
**Smt. Seema Kanum** 

Assembly Constituency (AC):

CHAMARAJPET

Zone:

**SOUTH BANGALORE** 





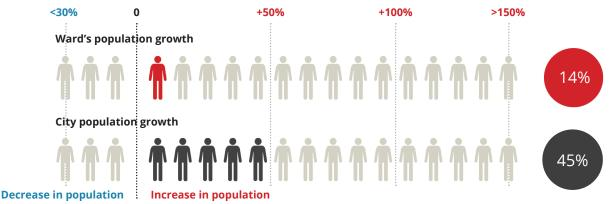
Ward and City from 2001 to 2011?

38 639 **Ward Population 2011** 

33,758

Ward Population 2001







What is your Ward's share in Budget 2014-15?



is your Ward's share in **Budget 2014-15** 



is the average share of a Ward in Budget 2014-15

Rs.1,769 is allocated to every citizen in your ward



Have you got enough funds for your Ward, compared to what other Wards have got?

Your WQS is above average, your population growth is low and your per capita allocation is low

#### How will you:

- Improve your Ward Quality Score
- Deal with your Ward's population growth
- Meet urgent needs of citizens in your Ward





www.ichangemycity.com/budget



















= Total

Roads

Footpaths

Storm	
Water	
Draine	

Garbage

Public

Amenities

Playgrounds, Parks &

Other Infrastructure & Services Others

			Drains			Lakes	& Services			
	Percentage (%)									
	0.0	0.0	0.0	0.0	0.0	0.0	100.0	0.0	100	
Budget 2014-15 (in Rs. Crores)										
	0.0	0.0	0.0	0.0	0.0	0.0	6.8	0.0	6.8	
	Revised estima	tes 2013-14 (	in Rs. Crore	s)						
	0.0	0.0	0.0	0.0	0.0	0.0	2.9	0.0	2.9	



### What is the status of work in your ward budget 2014-15?



3.3 Cr. (48.5%)

#### **Current Works**

What are the new works planned for 14-15?

1.0 Cr. (14.7%)

#### **Spillover Works**

How many projects from past years remain incomplete?

2.4 Cr. (35.3%)

#### **Pending Bills**

How much of your budget will go towards paying off bills from last year?


0.1 Cr.<sub>(1.5%)</sub>

#### **Unassigned Works**

Where's the status of work for these projects?



### What other funds are there in Budget 2014-15 to develop your Ward?



### Funds for your Zone (53 Wards)













<sup>\*</sup> The funds for your AC are those funds which do not have the ward specified but can be assigned to any or all wards in your AC. The same applies for funds in your zone and the city. Speak to your corporator requesting for allocation from these buckets.



www.ichangemycity.com/budget

Area:

0.5 km<sup>2</sup>

\*Inner Ward / Outer Ward:

### **INNER WARD**

\*Inner Wards are mostly BMP Wards.
Outer Wards were newly added to BMP in 2009.

#137 RAYAPURAM

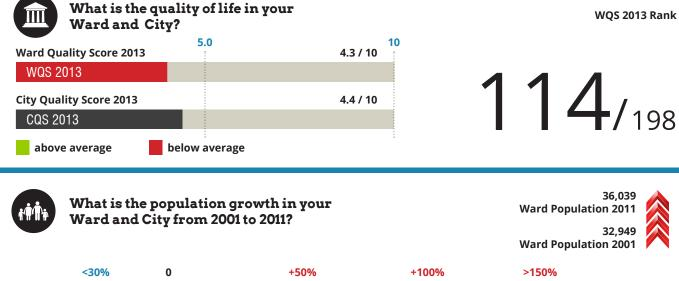
Sri. C S Radhakrishna

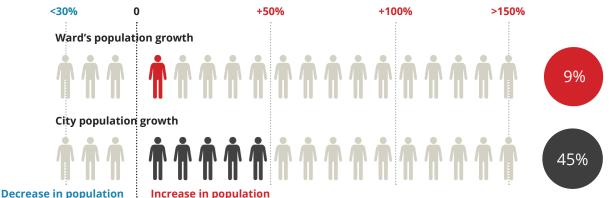
Assembly Constituency (AC):

CHAMARAJPET

Zone:

**SOUTH BANGALORE** 







What is your Ward's share in Budget 2014-15?



12.6 Cr.

is your Ward's share in Budget 2014-15



9 8 Cr

is the average share of a Ward in Budget 2014-15

Rs.3,492 is allocated to every citizen in your ward



Have you got enough funds for your Ward, compared to what other Wards have got?

Your WQS is average, your population growth is low and your per capita allocation is high

#### How will you:

- Improve your Ward Quality Score
- Deal with your Ward's population growth
- Meet urgent needs of citizens in your Ward





www.ichangemycity.com/budget



















= Total

Footpaths

Storm Water Drains

Garbage

. .

Public Play Amenities P

Playgrounds, Parks & Lakes

Other Infrastructure & Services

Others

Percentage (%)										
31.7	0.0	0.0	0.0	0.0	2.4	65.9	0.0	100		
Budget 2014-15 (in Rs. Crores)										
4.0	0.0	0.0	0.0	0.0	0.3	8.3	0.0	12.6		
Revised estimates 2013-14 (in Rs. Crores)										
0.0	0.0	0.0	0.0	0.0	0.0	2.9	0.0	2.9		



### What is the status of work in your ward budget 2014-15?



### 3.8 Cr. (30.2%)

#### Current Works

What are the new works planned for 14-15?

### 2.0 Cr. (15.9%)

#### **Spillover Works**

How many projects from past years remain incomplete?

### 2.4 Cr. (19.0%)

#### **Pending Bills**

How much of your budget will go towards paying off bills from last year?


### 4.4 Cr. (34.9%)

#### **Unassigned Works**

Where's the status of work for these projects?



### What other funds are there in Budget 2014-15 to develop your Ward?



### Funds for your Zone (53 Wards)













<sup>\*</sup> The funds for your AC are those funds which do not have the ward specified but can be assigned to any or all wards in your AC. The same applies for funds in your zone and the city. Speak to your corporator requesting for allocation from these buckets.



www.ichangemycity.com/budget

Area:

0.4<sub>km<sup>2</sup></sub>

\*Inner Ward / Outer Ward :

### INNER WARD

\*Inner Wards are mostly BMP Wards.
Outer Wards were newly added to BMP in 2009.

#138 CHALAVADIPALYA

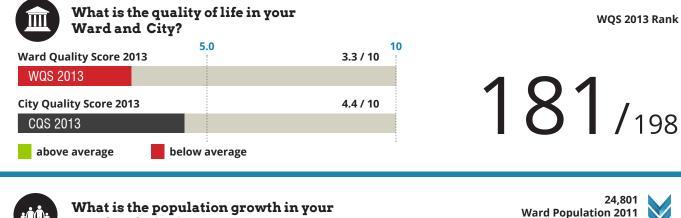
Smt. Rekha

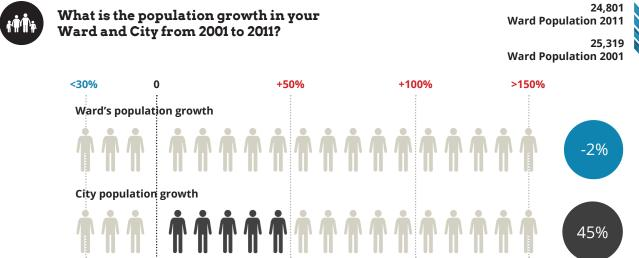
Assembly Constituency (AC):

CHAMARAJPET

Zone:

**WEST BANGALORE** 







What is your Ward's share in Budget 2014-15?



**Decrease in population** 

9.8 Cr.

is your Ward's share in Budget 2014-15



9.8Cr

is the average share of a Ward in Budget 2014-15

Rs.3,965 is allocated to every citizen in your ward



Have you got enough funds for your Ward, compared to what other Wards have got?

Your WQS is below average, your population growth is low and your per capita allocation is high

#### How will you:

- Improve your Ward Quality Score
- Deal with your Ward's population growth
- Meet urgent needs of citizens in your Ward





www.ichangemycity.com/budget









0.0











Total

Roads

Percentage (%)

30.6

Footpaths

0.0

Storm Water Drains

0.0

0.0

Garbage

Public Amenities

Playgrounds, Parks & Lakes

0.0

Other Infrastructure & Services

Others

Budget 2014-15	(in Rs. Crores)
3.0	0.0

0.0

0.0

0.0

0.0

6.8

69.4

0.0

0.0

9.8

100

Revised estimates 2013-14 (in Rs. Crores)

0.0

0.0

0.0

0.0

0.0

0.0

2.9

0.0



### What is the status of work in your ward budget 2014-15?



3.3 Cr. (33.7%)

What are the new works planned for 14-15?

(10.2%)

### **Spillover Works**

How many projects from past years remain incomplete?

2.4 Cr. (24.5%)

### **Pending Bills**

How much of your budget will go towards paying off bills from last year?


3.1 Cr.<sub>(31.6%)</sub>

### **Unassigned Works**

Where's the status of work for these projects?



### What other funds are there in Budget 2014-15 to develop your Ward?



### Funds for your Zone (48 Wards)













<sup>\*</sup> The funds for your AC are those funds which do not have the ward specified but can be assigned to any or all wards in your AC. The same applies for funds in your zone and the city. Speak to your corporator requesting for allocation from these buckets.



www.ichangemycity.com/budget

Area:

0.8 km<sup>2</sup>

\*Inner Ward / Outer Ward :

### **INNER WARD**

WQS 2013 Rank

\*Inner Wards are mostly BMP Wards.
Outer Wards were newly added to BMP in 2009.

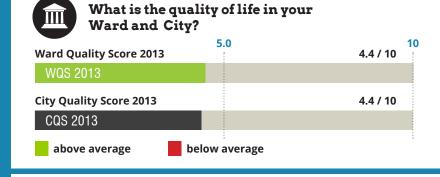
#139 K R MARKET

Sri. G A Ashwath Narayana

Assembly Constituency (AC): CHAMARAJPET

Zone:

**WEST BANGALORE** 



99/198



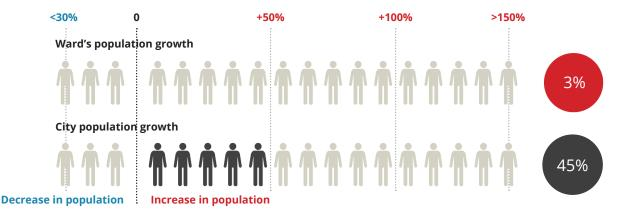
What is the population growth in your Ward and City from 2001 to 2011?

29,344 Ward Population 2011

28,514

Ward Population 2001







What is your Ward's share in Budget 2014-15?



7.8 Cr.

is your Ward's share in Budget 2014-15



9 8 Cr

is the average share of a Ward in Budget 2014-15

Rs.2,670 is allocated to every citizen in your ward



Have you got enough funds for your Ward, compared to what other Wards have got?

Your WQS is average, your population growth is low and your per capita allocation is high

#### How will you:

- Improve your Ward Quality Score
- Deal with your Ward's population growth
- Meet urgent needs of citizens in your Ward





www.ichangemycity.com/budget



















Total

Roads

Percentage (%)

0.0

0.0

Footpaths

Storm Water Drains

0.0

Garbage

Public Amenities

Playgrounds, Parks & Lakes

0.0

Other Infrastructure & Services

Others

Revised (	estimate
C	0.0

0.0

0.0

0.0

0.0

0.0

1.0

12.8

0.0

6.8

87.2

0.0

0.0

7.8

100

s 2013-14 (in Rs. Crores)

0.0

Budget 2014-15 (in Rs. Crores)

0.0

0.0

1.0

0.0

2.9

0.0



### What is the status of work in your ward budget 2014-15?



3.3 Cr. (42.3%)

What are the new works planned for 14-15?

\_ <mark>「。</mark> (12.8%)

#### **Spillover Works**

How many projects from past years remain incomplete?

2.4 Cr. (30.8%)

#### **Pending Bills**

How much of your budget will go towards paying off bills from last year?


1.1 Cr. (14.1%)

#### **Unassigned Works**

Where's the status of work for these projects?



### What other funds are there in Budget 2014-15 to develop your Ward?



### Funds for your Zone (48 Wards)













<sup>\*</sup> The funds for your AC are those funds which do not have the ward specified but can be assigned to any or all wards in your AC. The same applies for funds in your zone and the city. Speak to your corporator requesting for allocation from these buckets.



www.ichangemycity.com/budget

Area:

\*Inner Ward / Outer Ward :

### INNER WARD

WQS 2013 Rank

\*Inner Wards are mostly BMP Wards. Outer Wards were newly added to BMP in 2009.

#140 CHAMRAJAPET

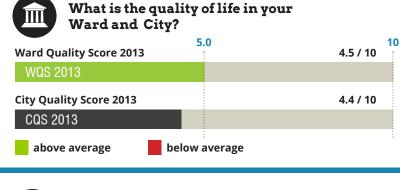
Sri. B V Ganesh

Assembly Constituency (AC):

CHAMARAJPET

Zone:

**SOUTH BANGALORE** 



83/198

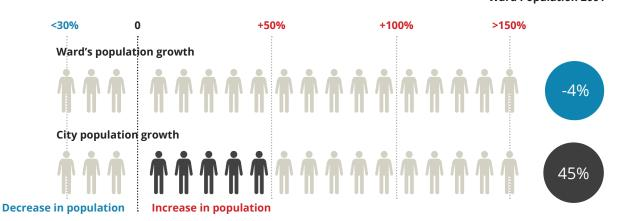


What is the population growth in your Ward and City from 2001 to 2011?

32 213 **Ward Population 2011** 

33,398

Ward Population 2001





What is your Ward's share in Budget 2014-15?



is your Ward's share in **Budget 2014-15** 



is the average share of a Ward in Budget 2014-15

Rs.2,898 is allocated to every citizen in your ward



Have you got enough funds for your Ward, compared to what other Wards have got?

Your WQS is above average, your population growth is low and your per capita allocation is high

#### How will you:

- Improve your Ward Quality Score
- Deal with your Ward's population growth
- Meet urgent needs of citizens in your Ward





www.ichangemycity.com/budget



















= Total

Roads

Footpaths

Storm Water Drains Garbage

Public Amenities

Playgrounds, Parks & Lakes

Other Infrastructure & Services Others

P	ercentage (%)										
	26.9	0.0	0.0	0.0	0.0	0.0	73.1	0.0	100		
В	udget 2014-15	(in Rs. Crore	es)								
	2.5	0.0	0.0	0.0	0.0	0.0	6.8	0.0	9.3		
Revised estimates 2013-14 (in Rs. Crores)											
	0.0	0.0	0.0	0.0	0.7	0.0	2.9	0.0	3.6		



### What is the status of work in your ward budget 2014-15?



3.3 Cr. (35.5%)

#### **Current Works**

What are the new works planned for 14-15?

### 1.0 Cr. (10.7%)

#### **Spillover Works**

How many projects from past years remain incomplete?

### 2.4 Cr. (25.8%)

#### **Pending Bills**

How much of your budget will go towards paying off bills from last year?


### 2.6 Cr. (28.0%)

#### **Unassigned Works**

Where's the status of work for these projects?



### What other funds are there in Budget 2014-15 to develop your Ward?



### Funds for your Zone (53 Wards)







### Funds not assigned to any Ward/AC/Zone (all 198 Wards)





242

<sup>\*</sup> The funds for your AC are those funds which do not have the ward specified but can be assigned to any or all wards in your AC. The same applies for funds in your zone and the city. Speak to your corporator requesting for allocation from these buckets.



www.ichangemycity.com/budget

Area:

0.7<sub>km<sup>2</sup></sub>

\*Inner Ward / Outer Ward :

### **INNER WARD**

\*Inner Wards are mostly BMP Wards.
Outer Wards were newly added to BMP in 2009.

#141 AZAD NAGAR

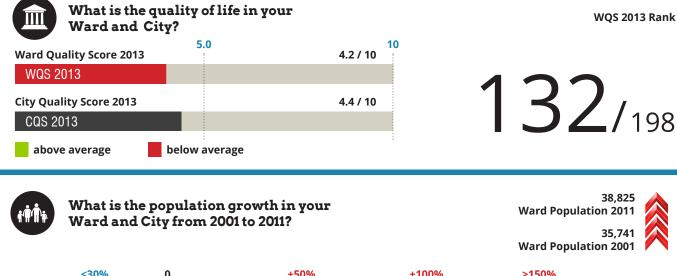
**Smt. Gowramma** 

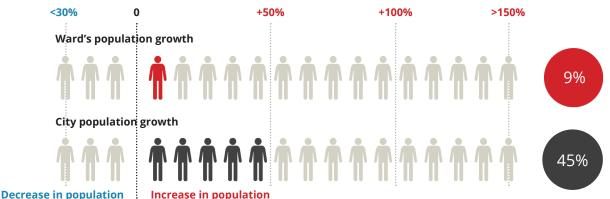
Assembly Constituency (AC):

**CHAMARAJPET** 

Zone:

**SOUTH BANGALORE** 







What is your Ward's share in Budget 2014-15?



6.8Cr

is your Ward's share in Budget 2014-15



9 8 Cr

is the average share of a Ward in Budget 2014-15

Rs.1,760 is allocated to every citizen in your ward



Have you got enough funds for your Ward, compared to what other Wards have got?

Your WQS is below average, your population growth is low and your per capita allocation is low

#### How will you:

- Improve your Ward Quality Score
- Deal with your Ward's population growth
- Meet urgent needs of citizens in your Ward





www.ichangemycity.com/budget



















= Total

Roads

Percentage (%)

Footpaths

Storm	
Water	
Drains	

Garbage

Public Amenities Playgrounds, Parks & Lakes

Other Infrastructure & Services Others

	0.0	0.0	0.0	0.0	0.0	0.0	100.0	0.0	100
udg	get 2014-15 (ir	n Rs. Crores)							
	0.0	0.0	0.0	0.0	0.0	0.0	6.8	0.0	6.8
evis	sed estimates	s 2013-14 (in	Rs. Crores)						
	0.0	0.0	0.0	0.0	0.0	0.0	2.9	0.0	2.9



### What is the status of work in your ward budget 2014-15?



3.3 Cr. (48.5%)

#### **Current Works**

What are the new works planned for 14-15?

1.0 Cr. (14.7%)

#### **Spillover Works**

How many projects from past years remain incomplete?

2.4 Cr. (35.3%)

#### **Pending Bills**

How much of your budget will go towards paying off bills from last year?


0.1 Cr.<sub>(1.5%)</sub>

#### **Unassigned Works**

Where's the status of work for these projects?



### What other funds are there in Budget 2014-15 to develop your Ward?



### Funds for your Zone (53 Wards)













<sup>\*</sup> The funds for your AC are those funds which do not have the ward specified but can be assigned to any or all wards in your AC. The same applies for funds in your zone and the city. Speak to your corporator requesting for allocation from these buckets.



www.ichangemycity.com/budget

Area:

15 km²

\*Inner Ward / Outer Ward:

### INNER WARD

WQS 2013 Rank

\*Inner Wards are mostly BMP Wards. Outer Wards were newly added to BMP in 2009.

#142 SUNKENAHALLI

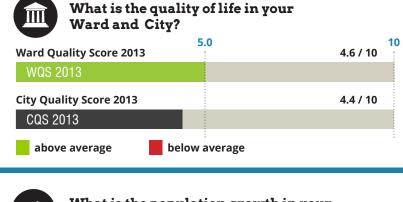
Sri. P N Sadashiva

**Assembly Constituency (AC):** 

CHIKPET

Zone:

**SOUTH BANGALORE** 



81/198

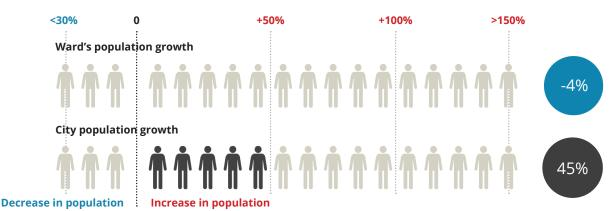


What is the population growth in your Ward and City from 2001 to 2011?

34,666 Ward Population 2011

36,158 Ward Population 2001

1 8 1





What is your Ward's share in Budget 2014-15?



11.2 Cr

is your Ward's share in Budget 2014-15



9 8 Cr

is the average share of a Ward in Budget 2014-15

Rs.3,255 is allocated to every citizen in your ward



Have you got enough funds for your Ward, compared to what other Wards have got?

Your WQS is above average, your population growth is low and your per capita allocation is high

#### How will you:

- Improve your Ward Quality Score
- Deal with your Ward's population growth
- Meet urgent needs of citizens in your Ward







www.ichangemycity.com/budget



















= Total

Footpaths

Storm Water

Garbage

Public Amenities

Playgrounds, Parks &

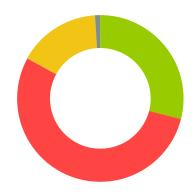
Other Infrastructure & Services

Others

			Drains		Amemiles	Lakes	& Services				
	Percentage (%)										
	7.1	0.0	27.7	0.0	0.0	0.9	64.3	0.0	100		
Budget 2014-15 (in Rs. Crores)											
	0.8	0.0	3.1	0.0	0.0	0.1	7.2	0.0	11.2		
Revised estimates 2013-14 (in Rs. Crores)											
	0.0	0.0	5.4	0.0	0.0	0.1	3.7	0.0	9.2		



### What is the status of work in your ward budget 2014-15?



### 3.2 Cr. (28.5%)

#### **Current Works**

What are the new works planned for 14-15?

## 1.8 Cr. (16.1%)

#### **Spillover Works**

How many projects from past years remain incomplete?

### 6.0 Cr. (53.6%)

#### **Pending Bills**

How much of your budget will go towards paying off bills from last year?


### 0.2 Cr.<sub>(1.8%)</sub>

#### **Unassigned Works**

Where's the status of work for these projects?



## What other funds are there in Budget 2014-15 to develop your Ward?



### Funds for your Zone (53 Wards)













<sup>\*</sup> The funds for your AC are those funds which do not have the ward specified but can be assigned to any or all wards in your AC. The same applies for funds in your zone and the city. Speak to your corporator requesting for allocation from these buckets.



www.ichangemycity.com/budget

Area:

 $2.5_{\mathrm{km}^2}$ 

\*Inner Ward / Outer Ward :

### **INNER WARD**

WQS 2013 Rank

\*Inner Wards are mostly BMP Wards.
Outer Wards were newly added to BMP in 2009.

#143 VISHVESHWARA PURAM

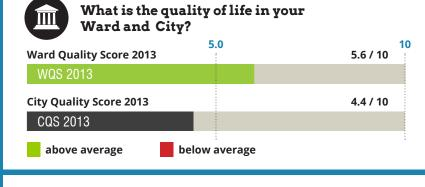
Sri. S Anil Kumar

Assembly Constituency (AC):

**CHIKPET** 

Zone:

**SOUTH BANGALORE** 



7/198

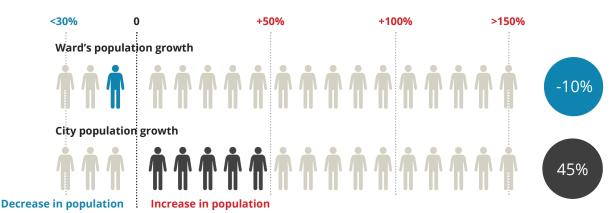


What is the population growth in your Ward and City from 2001 to 2011?

32,462 Ward Population 2011

36,093 Ward Population 2001







What is your Ward's share in Budget 2014-15?



6.8 Cr

is your Ward's share in Budget 2014-15



9 8 Cr

is the average share of a Ward in Budget 2014-15

Rs.2,114 is allocated to every citizen in your ward



Have you got enough funds for your Ward, compared to what other Wards have got?

Your WQS is above average, your population growth is low and your per capita allocation is low

#### How will you:

- Improve your Ward Quality Score
- Deal with your Ward's population growth
- Meet urgent needs of citizens in your Ward





www.ichangemycity.com/budget



















= Total

Roads

Footpaths

Storm Water Drains Garbage

Public Amenities

Playgrounds, Parks & Lakes

Other Infrastructure & Services Others

							)	Percentage (%)		
100	0.0	100.0	0.0	0.0	0.0	0.0	0.0	0.0		
Budget 2014-15 (in Rs. Crores)										
6.8	0.0	6.8	0.0	0.0	0.0	0.0	0.0	0.0		
Revised estimates 2013-14 (in Rs. Crores)										
2.9	0.0	2.9	0.0	0.0	0.0	0.0	0.0	0.0		



## What is the status of work in your ward budget 2014-15?



3.2 Cr. (47.0%)

#### **Current Works**

What are the new works planned for 14-15?

1.0 Cr. (14.7%)

#### **Spillover Works**

How many projects from past years remain incomplete?

2.5 Cr. (36.8%)

#### Pending Bills

How much of your budget will go towards paying off bills from last year?


0.1 Cr.<sub>(1.5%)</sub>

#### **Unassigned Works**

Where's the status of work for these projects?



## What other funds are there in Budget 2014-15 to develop your Ward?



### Funds for your Zone (53 Wards)













<sup>\*</sup> The funds for your AC are those funds which do not have the ward specified but can be assigned to any or all wards in your AC. The same applies for funds in your zone and the city. Speak to your corporator requesting for allocation from these buckets.



www.ichangemycity.com/budget

Area:

\*Inner Ward / Outer Ward :

### INNER WARD

\*Inner Wards are mostly BMP Wards. Outer Wards were newly added to BMP in 2009.

### #144 SIDDAPURA

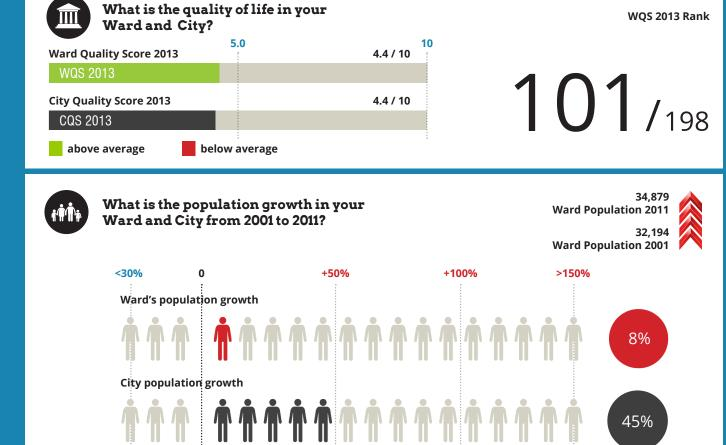
Sri. M Udayshankar

Assembly Constituency (AC):

CHIKPET

Zone:

**SOUTH BANGALORE** 





What is your Ward's share in Budget 2014-15?



**Decrease in population** 

is your Ward's share in **Budget 2014-15** 



is the average share of a Ward in Budget 2014-15

Rs.1,959 is allocated to every citizen in your ward



Have you got enough funds for your Ward, compared to what other Wards have got?

45%

Your WQS is average, your population growth is low and your per capita allocation is low

#### How will you:

- Improve your Ward Quality Score
- Deal with your Ward's population growth
- Meet urgent needs of citizens in your Ward







www.ichangemycity.com/budget



















= Total

Footpaths

Storm Water Drains

Garbage

Public

Amenities

Playgrounds, Parks & Lakes

Other Infrastructure & Services

Others

							Percentage (%)
0.0	100.0	0.0	0.0	0.0	0.0	0.0	0.0
					s)	(in Rs. Crore	Budget 2014-15
0.0	6.8	0.0	0.0	0.0	0.0	0.0	0.0
				)	in Rs. Crores	tes 2013-14 (	Revised estima
0.0	2.9	0.0	0.0	0.0	0.0	0.0	0.0



## What is the status of work in your ward budget 2014-15?



## 3.3 Cr. (48.5%)

### **Current Works**

What are the new works planned for 14-15?

### 1.0 Cr. (14.7%)

#### **Spillover Works**

How many projects from past years remain incomplete?

### 2.4 Cr. (35.3%)

#### **Pending Bills**

How much of your budget will go towards paying off bills from last year?


### 0.1 Cr.<sub>(1.5%)</sub>

#### **Unassigned Works**

Where's the status of work for these projects?



### What other funds are there in Budget 2014-15 to develop your Ward?



### Funds for your Zone (53 Wards)







### Funds not assigned to any Ward/AC/Zone (all 198 Wards)





242

<sup>\*</sup> The funds for your AC are those funds which do not have the ward specified but can be assigned to any or all wards in your AC. The same applies for funds in your zone and the city. Speak to your corporator requesting for allocation from these buckets.



www.ichangemycity.com/budget

Area:

 $1.4_{\rm km^2}$ 

\*Inner Ward / Outer Ward :

# **INNER WARD**

\*Inner Wards are mostly BMP Wards.
Outer Wards were newly added to BMP in 2009.

#145 HOMBEGOWDA NAGARA

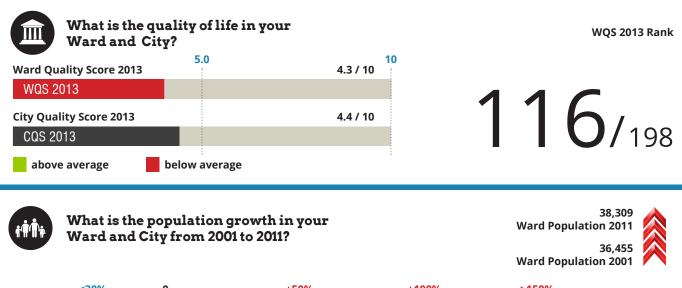
Sri. D Chandrappa

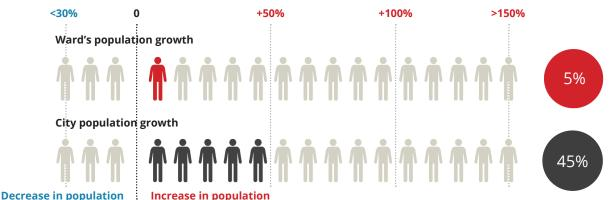
Assembly Constituency (AC):

**CHIKPET** 

Zone:

**SOUTH BANGALORE** 







What is your Ward's share in Budget 2014-15?



6.8 Cr

is your Ward's share in Budget 2014-15



9.8Cr

is the average share of a Ward in Budget 2014-15

 $Rs.1,784 {\it is allocated to every citizen in your ward}\\$ 



Have you got enough funds for your Ward, compared to what other Wards have got?

Your WQS is average, your population growth is low and your per capita allocation is low

#### How will you:

- Improve your Ward Quality Score
- Deal with your Ward's population growth
- Meet urgent needs of citizens in your Ward





www.ichangemycity.com/budget



















= Total

Footpaths

Storm Water

Garbage

Public Amenities

Playgrounds, Parks &


Other Infrastructure & Services

Others

		Drains		Amemilies	Lakes	& Services		
Percentage (%)								
0.0	0.0	0.0	0.0	0.0	0.0	100.0	0.0	100
Budget 2014-15 (	in Rs. Crore	es)						
0.0	0.0	0.0	0.0	0.0	0.0	6.8	0.0	6.8
Revised estimate	es 2013-14 (	in Rs. Crores	)					
0.0	0.0	0.0	0.0	0.0	0.0	2.9	0.0	2.9



# What is the status of work in your ward budget 2014-15?



# 3.3 Cr. (48.5%)

## **Current Works**

What are the new works planned for 14-15?

# 1.0 Cr. (14.7%)

## **Spillover Works**

How many projects from past years remain incomplete?

# 2.4 Cr. (35.3%)

## **Pending Bills**

How much of your budget will go towards paying off bills from last year?


# 0.1 Cr.<sub>(1.5%)</sub>

## **Unassigned Works**

Where's the status of work for these projects?



# What other funds are there in Budget 2014-15 to develop your Ward?



## Funds for your Zone (53 Wards)







# Funds not assigned to any Ward/AC/Zone (all 198 Wards)







<sup>\*</sup> The funds for your AC are those funds which do not have the ward specified but can be assigned to any or all wards in your AC. The same applies for funds in your zone and the city. Speak to your corporator requesting for allocation from these buckets.



www.ichangemycity.com/budget

Area:

\*Inner Ward / Outer Ward :

30 667

## INNER WARD

\*Inner Wards are mostly BMP Wards. Outer Wards were newly added to BMP in 2009.

#146 LAKKASANDRA

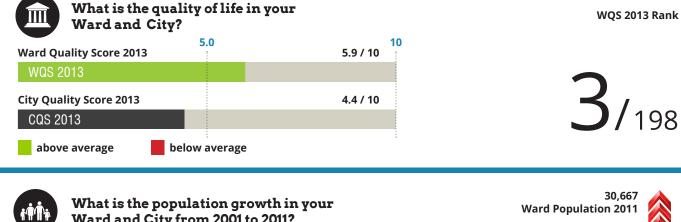
Sri. K Mahesh Babu

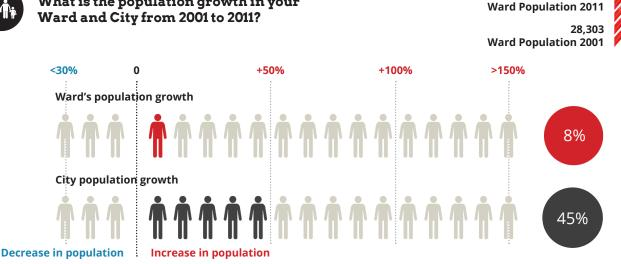
Assembly Constituency (AC):

BTM LAYOUT

Zone:

SOUTH BANGALORE







What is your Ward's share in Budget 2014-15?



is your Ward's share in **Budget 2014-15** 



is the average share of a Ward in Budget 2014-15

Rs.2,542 is allocated to every citizen in your ward



Have you got enough funds for your Ward, compared to what other Wards have got?

Your WQS is above average, your population growth is low and your per capita allocation is high

#### How will you:

- Improve your Ward Quality Score
- Deal with your Ward's population growth
- Meet urgent needs of citizens in your Ward







www.ichangemycity.com/budget



















Total

Roads

Footpaths

Storm
Water
Draine

Garbage

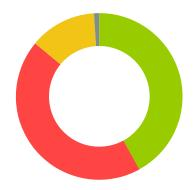
Public Amenities Playgrounds, Parks &

Other Infrastructure & Services Others

		Drains			Lakes	& Services		
Percentage (%)								
12.8	0.0	0.0	0.0	0.0	0.0	87.2	0.0	100
Budget 2014-15 (i	n Rs. Crore	s)						
1.0	0.0	0.0	0.0	0.0	0.0	6.8	0.0	7.8
Revised estimate	s 2013-14 (i	n Rs. Crores	)					
0.6	0.0	0.0	0.0	0.0	0.0	2.9	0.0	3.5



# What is the status of work in your ward budget 2014-15?



3.3 Cr. (42.3%)

#### **Current Works**

What are the new works planned for 14-15?

# 1.0 Cr. (12.8%)

## **Spillover Works**

How many projects from past years remain incomplete?

# 3.4 Cr. (43.6%)

## **Pending Bills**

How much of your budget will go towards paying off bills from last year?


# 0.1 Cr.<sub>(1.3%)</sub>

## **Unassigned Works**

Where's the status of work for these projects?



# What other funds are there in Budget 2014-15 to develop your Ward?



# Funds for your Zone (53 Wards)







# Funds not assigned to any Ward/AC/Zone (all 198 Wards)







<sup>\*</sup> The funds for your AC are those funds which do not have the ward specified but can be assigned to any or all wards in your AC. The same applies for funds in your zone and the city. Speak to your corporator requesting for allocation from these buckets.



www.ichangemycity.com/budget

Area:

6 km²

\*Inner Ward / Outer Ward:

## **INNER WARD**

WQS 2013 Rank

\*Inner Wards are mostly BMP Wards.
Outer Wards were newly added to BMP in 2009.

#147 ADUGODI

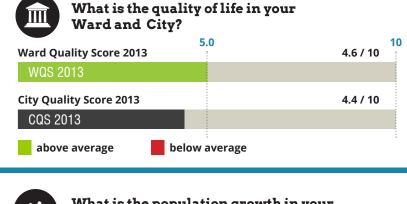
Sri. S N Murugesh Modaliyaar

Assembly Constituency (AC):

BTM LAYOUT

Zone:

SOUTH BANGALORE



67/198

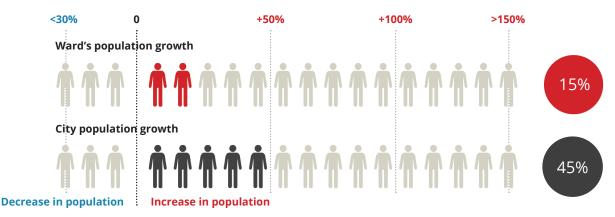


What is the population growth in your Ward and City from 2001 to 2011?

34,299 Ward Population 2011

29,945 Ward Population 2001







What is your Ward's share in Budget 2014-15?



8.8 Cr.

is your Ward's share in Budget 2014-15



9.8Cr

is the average share of a Ward in Budget 2014-15

Rs.2,580 is allocated to every citizen in your ward



Have you got enough funds for your Ward, compared to what other Wards have got?

Your WQS is above average, your population growth is low and your per capita allocation is high

#### How will you:

- Improve your Ward Quality Score
- Deal with your Ward's population growth
- Meet urgent needs of citizens in your Ward





www.ichangemycity.com/budget





















= Total

Roads

Footpaths

Storm Water Drains Garbage

Public Amenities

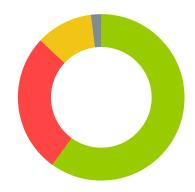
Playgrounds, Parks & Lakes

Other Infrastructure & Services Others

Pe	rcentage (%)								
	0.0	0.0	0.0	0.0	0.0	0.0	100.0	0.0	100
Budget 2014-15 (in Rs. Crores)									
	0.0	0.0	0.0	0.0	0.0	0.0	8.8	0.0	8.8
Re	vised estima	tes 2013-14 (	in Rs. Crore	s)					
	0.2	0.0	0.0	0.0	0.0	0.0	2.9	0.0	3.1



# What is the status of work in your ward budget 2014-15?



5.3 Cr. (60.2%)

#### **Current Works**

What are the new works planned for 14-15?

1.0 Cr. (11.4%)

## **Spillover Works**

How many projects from past years remain incomplete?

2.4 Cr. (27.3%)

## **Pending Bills**

How much of your budget will go towards paying off bills from last year?


0.1 Cr.<sub>(1.1%)</sub>

## **Unassigned Works**

Where's the status of work for these projects?



# What other funds are there in Budget 2014-15 to develop your Ward?



# Funds for your Zone (53 Wards)







# Funds not assigned to any Ward/AC/Zone (all 198 Wards)





242

<sup>\*</sup> The funds for your AC are those funds which do not have the ward specified but can be assigned to any or all wards in your AC. The same applies for funds in your zone and the city. Speak to your corporator requesting for allocation from these buckets.



www.ichangemycity.com/budget

Area:

1.6 km²

\*Inner Ward / Outer Ward:

## **INNER WARD**

\*Inner Wards are mostly BMP Wards.
Outer Wards were newly added to BMP in 2009.

#148 EJIPURA

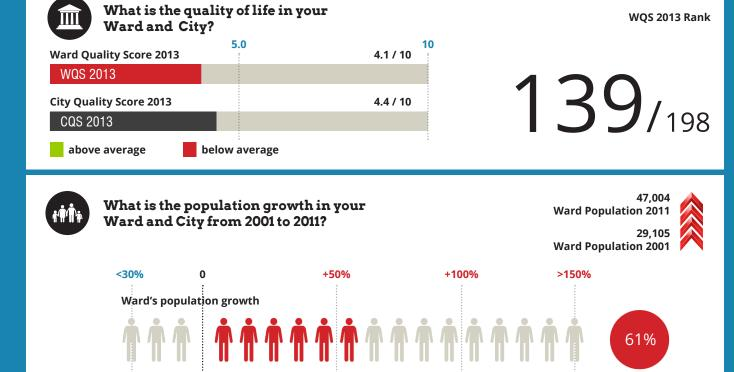
Smt. P M Saroja

Assembly Constituency (AC):

BTM LAYOUT

Zone:

EAST BANGALORE



What is your Ward's share in Budget 2014-15?

City population growth



**Decrease in population** 

9.3 Cr.

is your Ward's share in Budget 2014-15



9.8Cr

is the average share of a Ward in Budget 2014-15

Rs.1,986 is allocated to every citizen in your ward



T Ť Ť Ť Ť Ť Ť Ť Ť Ť Ť Ť Ť Ť Ť Ť Ť

Have you got enough funds for your Ward, compared to what other Wards have got?

45%

Your WQS is below average, your population growth is high and your per capita allocation is low

#### How will you:

- Improve your Ward Quality Score
- Deal with your Ward's population growth
- Meet urgent needs of citizens in your Ward





www.ichangemycity.com/budget











Amenities









= Total

Footpaths

Storm Water Drains

Garbage

+

Public P

Playgrounds, Parks & Lakes

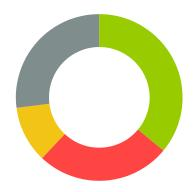
Other Infrastructure & Services

Others

0.0 73.1 0.0	0.0	0.0	0.0	0.0	0.0	Percentage (%) 26.9
0.0 6.8 0.0	0.0	0.0	0.0	0.0	in Rs. Crores	<b>Budget 2014-15</b> (2.5
0.0 2.9 0.0	0.0	0.0	0.0	Rs. Crores)	es <b>2013-14 (i</b> i 0.0	Revised estimat



# What is the status of work in your ward budget 2014-15?



3.3 Cr. (35.5%)

## **Current Works**

What are the new works planned for 14-15?

# 1.0 Cr. (10.7%)

## **Spillover Works**

How many projects from past years remain incomplete?

# 2.4 Cr. (25.8%)

## **Pending Bills**

How much of your budget will go towards paying off bills from last year?


# 2.6 Cr. (28.0%)

## **Unassigned Works**

Where's the status of work for these projects?



# What other funds are there in Budget 2014-15 to develop your Ward?



## Funds for your Zone (35 Wards)







# Funds not assigned to any Ward/AC/Zone (all 198 Wards)







<sup>\*</sup> The funds for your AC are those funds which do not have the ward specified but can be assigned to any or all wards in your AC. The same applies for funds in your zone and the city. Speak to your corporator requesting for allocation from these buckets.



www.ichangemycity.com/budget

Area:

\*Inner Ward / Outer Ward :

## OUTFR WARD

WQS 2013 Rank

54,625

\*Inner Wards are mostly BMP Wards. Outer Wards were newly added to BMP in 2009.

#149 VARTHURU

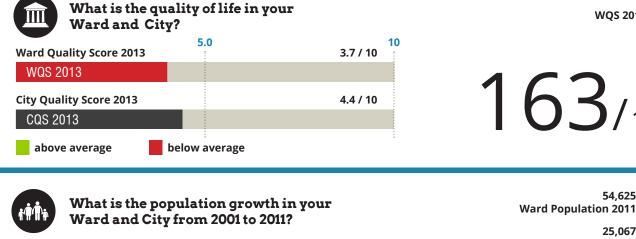
Sri. S UdayKumar

Assembly Constituency (AC):

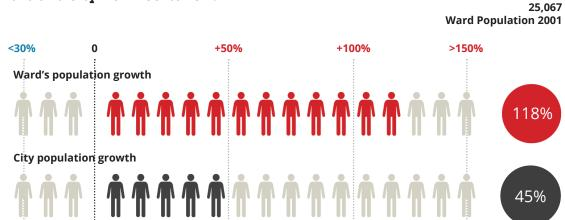
MAHADEVAPURA

Zone:

**MAHADEVAPURA** 



163/198





What is your Ward's share in Budget 2014-15?



**Decrease in population** 

is your Ward's share in **Budget 2014-15** 



is the average share of a Ward in Budget 2014-15

Rs.1,808 is allocated to every citizen in your ward



Have you got enough funds for your Ward, compared to what other Wards have got?

Your WQS is below average, your population growth is high and your per capita allocation is low

#### How will you:

- Improve your Ward Quality Score
- Deal with your Ward's population growth
- Meet urgent needs of citizens in your Ward





www.ichangemycity.com/budget



















Total

Roads

Percentage (%)

0.0

0.0

Footpaths

0.0

Storm Water Drains

0.0

Garbage

Public Amenities

0.0

Playgrounds, Parks & Lakes

0.0

Other Infrastructure & Services

100.0

Others

0.0

Revised estimat	es 201
0.0	0.0

0.0

0.0

0.0

0.0

0.0

0.0

9.8

9.8 0.0

3-14 (in Rs. Crores)

Budget 2014-15 (in Rs. Crores)

0.0

0.0

0.0

0.0

0.0


4.4

0.0

100



## What is the status of work in your ward budget 2014-15?



4.4 Cr. (44.9%)

## **Current Works**

What are the new works planned for 14-15?

1.6 Cr. (16.3%)

## **Spillover Works**

How many projects from past years remain incomplete?

3.7 Cr. (37.8%)

## **Pending Bills**

How much of your budget will go towards paying off bills from last year?


0.1 Cr.<sub>(1.0%)</sub>

## **Unassigned Works**

Where's the status of work for these projects?



## What other funds are there in Budget 2014-15 to develop your Ward?



## Funds for your Zone (15 Wards)







## Funds not assigned to any Ward/AC/Zone (all 198 Wards)







<sup>\*</sup> The funds for your AC are those funds which do not have the ward specified but can be assigned to any or all wards in your AC. The same applies for funds in your zone and the city. Speak to your corporator requesting for allocation from these buckets.



www.ichangemycity.com/budget

Area:

\*Inner Ward / Outer Ward :

## OUTFR WARD

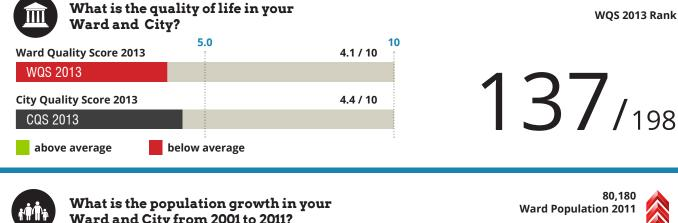
\*Inner Wards are mostly BMP Wards. Outer Wards were newly added to BMP in 2009.

#150 BELLANDURU

Sri. B P Babu Reddy

Assembly Constituency (AC): MAHADEVAPURA

**BOMMANAHALLI** 



137/198

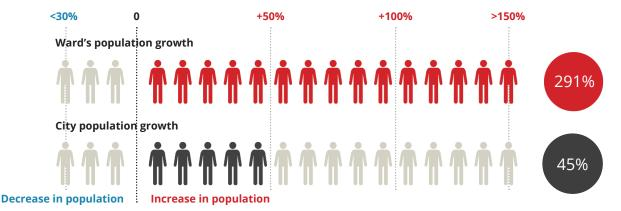


Ward and City from 2001 to 2011?

80 180 **Ward Population 2011** 

20,526 Ward Population 2001







What is your Ward's share in Budget 2014-15?



is your Ward's share in **Budget 2014-15** 



is the average share of a Ward in Budget 2014-15

Rs.1,606 is allocated to every citizen in your ward



Have you got enough funds for your Ward, compared to what other Wards have got?

Your WQS is below average, your population growth is high and your per capita allocation is low

#### How will you:

- Improve your Ward Quality Score
- Deal with your Ward's population growth
- Meet urgent needs of citizens in your Ward





www.ichangemycity.com/budget



















= Total

Roads

Footpaths

Storm Water Drains Garbage

Public Amenities

Playgrounds, Parks &

Other Infrastructure & Services Others

			Drains			Lakes	& Services		
	Percentage (%)								
	0.0	0.0	0.0	0.0	0.0	23.4	76.6	0.0	100
	Budget 2014-15	(in Rs. Crore	es)						
	0.0	0.0	0.0	0.0	0.0	3.0	9.8	0.0	12.8
Revised estimates 2013-14 (in Rs. Crores)									
	0.0	0.0	0.0	0.0	0.0	2.7	4.4	0.0	7.1



# What is the status of work in your ward budget 2014-15?



4.4 Cr. (34.4%)

## **Current Works**

What are the new works planned for 14-15?

1.6 Cr. (12.5%)

## **Spillover Works**

How many projects from past years remain incomplete?

3.7 Cr. (28.9%)

## **Pending Bills**

How much of your budget will go towards paying off bills from last year?


3.1 Cr. (24.2%)

## **Unassigned Works**

Where's the status of work for these projects?



## What other funds are there in Budget 2014-15 to develop your Ward?



# Funds for your Zone (15 Wards)







# Funds not assigned to any Ward/AC/Zone (all 198 Wards)





242

<sup>\*</sup> The funds for your AC are those funds which do not have the ward specified but can be assigned to any or all wards in your AC. The same applies for funds in your zone and the city. Speak to your corporator requesting for allocation from these buckets.



www.ichangemycity.com/budget

Area:

\*Inner Ward / Outer Ward :

## INNFR WARD

WQS 2013 Rank

\*Inner Wards are mostly BMP Wards. Outer Wards were newly added to BMP in 2009.

#151 KORAMANGALA

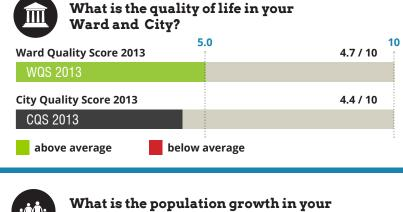
Smt. B N Kokila

Assembly Constituency (AC):

BTM LAYOUT

Zone:

**SOUTH BANGALORE** 



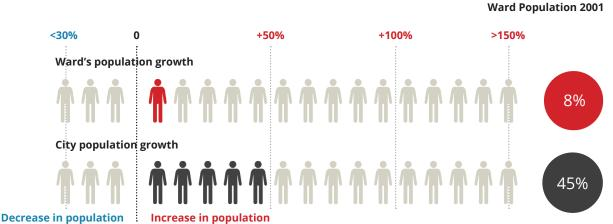
58/198



Ward and City from 2001 to 2011?

38 316 **Ward Population 2011** 

35,359





What is your Ward's share in Budget 2014-15?



is your Ward's share in **Budget 2014-15** 



is the average share of a Ward in Budget 2014-15

Rs.2,559 is allocated to every citizen in your ward



Have you got enough funds for your Ward, compared to what other Wards have got?

Your WQS is above average, your population growth is low and your per capita allocation is high

#### How will you:

- Improve your Ward Quality Score
- Deal with your Ward's population growth
- Meet urgent needs of citizens in your Ward







www.ichangemycity.com/budget





















Total

Roads

Percentage (%)

30.6

Footpaths

0.0

Storm
Water
Drains

0.0

0.0

Garbage

Public Amenities

Playgrounds, Parks & Lakes

0.0

Other Infrastructure & Services

69.4

Others

0.0

Budget 2014-15	(in Rs. Crores)
3.0	0.0

0.0

0.0

0.0

0.0

0.0

0.0

0.0

6.8

0.0

9.8

100

Revised estimates 2013-14 (in Rs. Crores)

0.2

0.0

0.0

0.0

2.9

0.0



## What is the status of work in your ward budget 2014-15?



3.2 Cr. (32.7%)

What are the new works planned for 14-15?

(10.2<sup>%</sup>)

## **Spillover Works**

How many projects from past years remain incomplete?

2.9 Cr. (29.6%)

How much of your budget will go towards paying off bills from last year?


2.7 Cr. (27.5%)

## **Unassigned Works**

Where's the status of work for these projects?



## What other funds are there in Budget 2014-15 to develop your Ward?



## Funds for your Zone (53 Wards)







## Funds not assigned to any Ward/AC/Zone (all 198 Wards)







<sup>\*</sup> The funds for your AC are those funds which do not have the ward specified but can be assigned to any or all wards in your AC. The same applies for funds in your zone and the city. Speak to your corporator requesting for allocation from these buckets.



www.ichangemycity.com/budget

Area:

 $1.7_{\mathrm{km}^2}$ 

\*Inner Ward / Outer Ward :

# **INNER WARD**

WQS 2013 Rank

\*Inner Wards are mostly BMP Wards. Outer Wards were newly added to BMP in 2009.

#152 SUDDAGUNTE PALYA


Sri. G Manjunath

Assembly Constituency (AC):

BTM LAYOUT

Zone:

**SOUTH BANGALORE** 



48/198

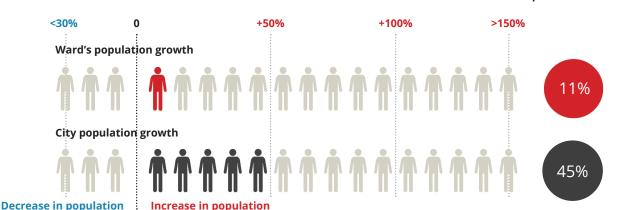


What is the population growth in your Ward and City from 2001 to 2011?

39,997 Ward Population 2011

35,910

35,910 Ward Population 2001





What is your Ward's share in Budget 2014-15?



8.5 Cr.

is your Ward's share in Budget 2014-15



9.8Cr

is the average share of a Ward in Budget 2014-15

Rs.2,137 is allocated to every citizen in your ward



Have you got enough funds for your Ward, compared to what other Wards have got?

Your WQS is above average, your population growth is low and your per capita allocation is low

#### How will you:

- Improve your Ward Quality Score
- Deal with your Ward's population growth
- Meet urgent needs of citizens in your Ward





www.ichangemycity.com/budget





















= Total

100

8.5

Roads

Percentage (%)

0.0

0.0

0.2

Budget 2014-15 (in Rs. Crores)

Footpaths

0.0

0.0

Revised estimates 2013-14 (in Rs. Crores)

0.0

Storm Water Drains

0.0

0.0

0.0

Garbage

0.0

0.0

0.0

Public Amenities

0.0

0.0

0.0

Playgrounds, Parks & Lakes

0.0

0.0

0.0

Other Infrastructure & Services

100.0

8.5

3.1

Others

0.0

0.0

0.0

# What is the status of work in your ward budget 2014-15?



3.3 Cr. (38.8%)

#### Current Works

What are the new works planned for 14-15?

# 1.0 Cr. (11.8%)

## **Spillover Works**

How many projects from past years remain incomplete?

# 4.1 Cr. (48.2%)

## **Pending Bills**

How much of your budget will go towards paying off bills from last year?


# 0.1 Cr.<sub>(1.2%)</sub>

## **Unassigned Works**

Where's the status of work for these projects?



# What other funds are there in Budget 2014-15 to develop your Ward?



# Funds for your Zone (53 Wards)







# Funds not assigned to any Ward/AC/Zone (all 198 Wards)





242

<sup>\*</sup> The funds for your AC are those funds which do not have the ward specified but can be assigned to any or all wards in your AC. The same applies for funds in your zone and the city. Speak to your corporator requesting for allocation from these buckets.



www.ichangemycity.com/budget

Area:

2.5 km<sup>2</sup>

\*Inner Ward / Outer Ward :

## **INNER WARD**

\*Inner Wards are mostly BMP Wards.
Outer Wards were newly added to BMP in 2009.

#153 JAYANAGAR

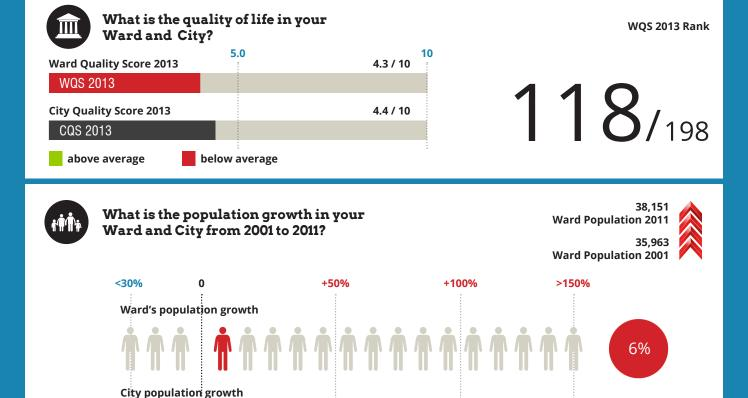
Smt. Gangambika

**Assembly Constituency (AC):** 

**CHIKPET** 

Zone:

**SOUTH BANGALORE** 





What is your Ward's share in Budget 2014-15?



**Decrease in population** 

12.8 Cr

is your Ward's share in Budget 2014-15



9.8Cr

is the average share of a Ward in Budget 2014-15

Rs.3,372 is allocated to every citizen in your ward



Have you got enough funds for your Ward, compared to what other Wards have got?

45%

Your WQS is below average, your population growth is low and your per capita allocation is high

#### How will you:

- Improve your Ward Quality Score
- Deal with your Ward's population growth
- Meet urgent needs of citizens in your Ward





www.ichangemycity.com/budget



















Total

Roads

Footpaths

Storm
Water
Drains

Garbage

Public

Playgrounds,

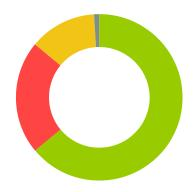
Other

Others

		-	Water Drains		Amenities	Parks & Lakes	Infrastructure & Services		
P	ercentage (%)								
	6.2	0.0	0.0	0.0	0.0	0.0	93.8	0.0	100
Е	Budget 2014-15	(in Rs. Crore	es)						
	0.8	0.0	0.0	0.0	0.0	0.0	12.0	0.0	12.8
F	Revised estimat	es 2013-14 (	in Rs. Crore	5)					
	0.1	0.0	0.0	0.0	0.0	0.0	3.4	0.0	3.5



## What is the status of work in your ward budget 2014-15?



8.2 Cr. (64.0%)

## **Current Works**

What are the new works planned for 14-15?

1.7 Cr. (13.3%)

## **Spillover Works**

How many projects from past years remain incomplete?

2.8 Cr. (21.9%)

How much of your budget will go towards paying off bills from last year?


0.1 Cr. (0.8%)

## **Unassigned Works**

Where's the status of work for these projects?



## What other funds are there in Budget 2014-15 to develop your Ward?



## Funds for your Zone (53 Wards)







## Funds not assigned to any Ward/AC/Zone (all 198 Wards)





<sup>\*</sup> The funds for your AC are those funds which do not have the ward specified but can be assigned to any or all wards in your AC. The same applies for funds in your zone and the city. Speak to your corporator requesting for allocation from these buckets.



www.ichangemycity.com/budget

Area:

\*Inner Ward / Outer Ward :

## INNER WARD

WQS 2013 Rank

\*Inner Wards are mostly BMP Wards. Outer Wards were newly added to BMP in 2009.

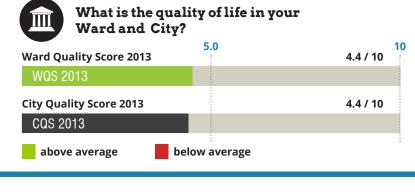
#154 BASAVANAGUDI

Sri. B S Sathyanarayana

Assembly Constituency (AC): BASAVANAGUDI

Zone:

SOUTH BANGALORE



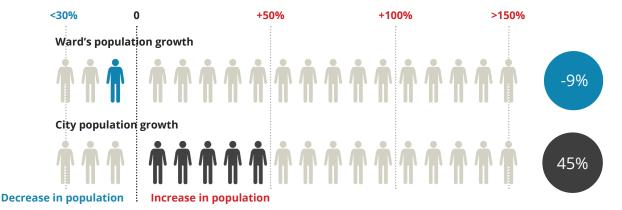
 $105/_{198}$ 



What is the population growth in your Ward and City from 2001 to 2011?

32 640 **Ward Population 2011** 

36,015 **Ward Population 2001** 





What is your Ward's share in Budget 2014-15?



is your Ward's share in **Budget 2014-15** 



is the average share of a Ward in Budget 2014-15

Rs.2,431 is allocated to every citizen in your ward



Have you got enough funds for your Ward, compared to what other Wards have got?

Your WQS is average, your population growth is low and your per capita allocation is high

#### How will you:

- Improve your Ward Quality Score
- Deal with your Ward's population growth
- Meet urgent needs of citizens in your Ward







www.ichangemycity.com/budget





















= Total

Footpaths

Storm
Water
Drains

Garbage

Public Amenities

Playgrounds, Parks & Lakes

Other Infrastructure & Services

Others

Per	centage (%)								
	11.4	0.0	0.0	0.0	0.0	0.0	88.6	0.0	100
Buc	dget 2014-15	(in Rs. Crore	es)						
	0.9	0.0	0.0	0.0	0.0	0.0	7.0	0.0	7.9
Rev	vised estimat	es 2013-14 (	in Rs. Crores	s)					
	0.2	0.0	0.0	0.0	0.0	0.0	3.4	0.0	3.6



# What is the status of work in your ward budget 2014-15?



3.2 Cr. (40.5%)

#### **Current Works**

What are the new works planned for 14-15?

1.8 Cr. (22.8%)

## **Spillover Works**

How many projects from past years remain incomplete?

2.8 Cr. (35.4%)

#### **Pending Bills**

How much of your budget will go towards paying off bills from last year?


0.1 Cr.<sub>(1.3%)</sub>

## **Unassigned Works**

Where's the status of work for these projects?



# What other funds are there in Budget 2014-15 to develop your Ward?



# Funds for your Zone (53 Wards)







# Funds not assigned to any Ward/AC/Zone (all 198 Wards)







<sup>\*</sup> The funds for your AC are those funds which do not have the ward specified but can be assigned to any or all wards in your AC. The same applies for funds in your zone and the city. Speak to your corporator requesting for allocation from these buckets.



www.ichangemycity.com/budget

Area:

\*Inner Ward / Outer Ward :

## INNER WARD

WQS 2013 Rank

\*Inner Wards are mostly BMP Wards. Outer Wards were newly added to BMP in 2009.

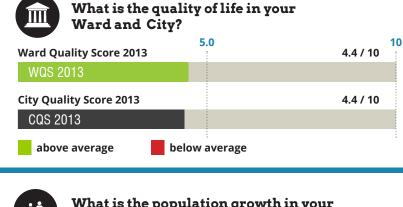
#155 HANUMANTHANAGAR

Sri. K Chandrashekar

**Assembly Constituency (AC):** 

BASAVANAGUDI

**SOUTH BANGALORE** 



104/198



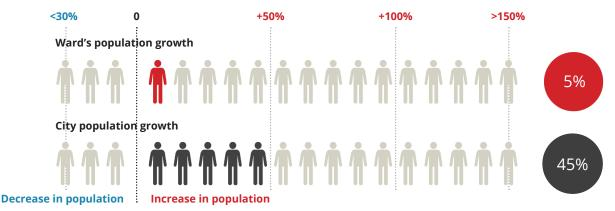
What is the population growth in your Ward and City from 2001 to 2011?

36 982 **Ward Population 2011** 

35,065

**Ward Population 2001** 







What is your Ward's share in Budget 2014-15?



is your Ward's share in **Budget 2014-15** 



is the average share of a Ward in Budget 2014-15

Rs.2,871 is allocated to every citizen in your ward



Have you got enough funds for your Ward, compared to what other Wards have got?

Your WQS is average, your population growth is low and your per capita allocation is high

#### How will you:

- Improve your Ward Quality Score
- Deal with your Ward's population growth
- Meet urgent needs of citizens in your Ward





www.ichangemycity.com/budget





















Road

Footpaths

Storm

Garbage

Public

Playgrounds, Parks &

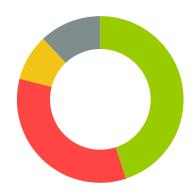
Other

Others

noud	rootpatiio	Water Drains	Garbage	Amenities	Parks & Lakes	Infrastructure & Services	Cinero	
Percentage (%)								
0.9	0.0	0.0	0.0	7.6	25.5	66.0	0.0	100
Budget 2014-15	(in Rs. Crore	s)						
0.1	0.0	0.0	0.0	8.0	2.7	7.0	0.0	10.6
Revised estimat	es 2013-14 (i	in Rs. Crores	)					
0.2	0.0	0.0	0.0	0.0	0.1	3.2	0.0	3.5



## What is the status of work in your ward budget 2014-15?



4.8 Cr. (45.3%)

## **Current Works**

What are the new works planned for 14-15?

(9.4%)

## **Spillover Works**

How many projects from past years remain incomplete?

3.6 Cr. (34.0%)

## **Pending Bills**

How much of your budget will go towards paying off bills from last year?


1.2 Cr. (11.3%)

## **Unassigned Works**

Where's the status of work for these projects?



## What other funds are there in Budget 2014-15 to develop your Ward?



## Funds for your Zone (53 Wards)







## Funds not assigned to any Ward/AC/Zone (all 198 Wards)







<sup>\*</sup> The funds for your AC are those funds which do not have the ward specified but can be assigned to any or all wards in your AC. The same applies for funds in your zone and the city. Speak to your corporator requesting for allocation from these buckets.



www.ichangemycity.com/budget

Area:

0.8 km<sup>2</sup>

\*Inner Ward / Outer Ward:

## **INNER WARD**

\*Inner Wards are mostly BMP Wards.
Outer Wards were newly added to BMP in 2009.

#156 SRINAGAR

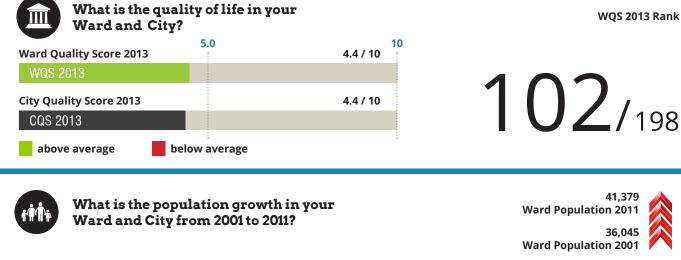
Sri. T Thimmegowda

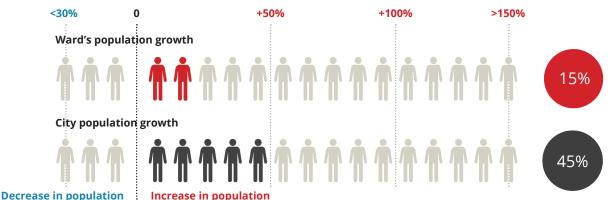
Assembly Constituency (AC):

BASAVANAGUDI

Zone:

**SOUTH BANGALORE** 







What is your Ward's share in Budget 2014-15?



6.9 Cr

is your Ward's share in Budget 2014-15



9.8Cr

is the average share of a Ward in Budget 2014-15

Rs.1,662 is allocated to every citizen in your ward



Have you got enough funds for your Ward, compared to what other Wards have got?

Your WQS is average, your population growth is low and your per capita allocation is low

#### How will you:

- Improve your Ward Quality Score
- Deal with your Ward's population growth
- Meet urgent needs of citizens in your Ward





www.ichangemycity.com/budget



















= Total

Road
------

Percentage (%)

1.4

Footpaths

0.0

Storm Water Drains

0.0

Garbage

Public Amenities

0.0

Playgrounds, Parks & Lakes

0.0

Other Infrastructure & Services

98.6

Others

0.0

Budget 2014-15	(in Rs. Crores)
0.1	0.0

0.0

100

Revised estimates 2013-14 (in Rs. Crores)

0.0



# What is the status of work in your ward budget 2014-15?



3.3 Cr. (47.8%)

#### Current Works

What are the new works planned for 14-15?

# 1.0 Cr. (14.5%)

## Spillover Works

How many projects from past years remain incomplete?

# 2.5 Cr. (36.2%)

#### Pending Bills

How much of your budget will go towards paying off bills from last year?


# 0.1 Cr.<sub>(1.5%)</sub>

## **Unassigned Works**

Where's the status of work for these projects?



# What other funds are there in Budget 2014-15 to develop your Ward?



## Funds for your Zone (53 Wards)







# Funds not assigned to any Ward/AC/Zone (all 198 Wards)







<sup>\*</sup> The funds for your AC are those funds which do not have the ward specified but can be assigned to any or all wards in your AC. The same applies for funds in your zone and the city. Speak to your corporator requesting for allocation from these buckets.



www.ichangemycity.com/budget

Area:

km<sup>2</sup>

\*Inner Ward / Outer Ward :

## **INNER WARD**

WQS 2013 Rank

\*Inner Wards are mostly BMP Wards. Outer Wards were newly added to BMP in 2009.

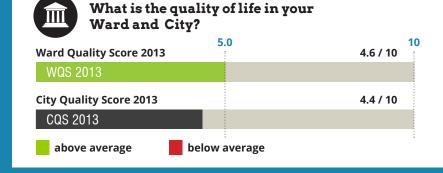
#157 GALI ANJANEYA TEMPLE WARD

Sri. B S Anand

Assembly Constituency (AC): VIJAYANAGARA

Zone:

**SOUTH BANGALORE** 



74/198

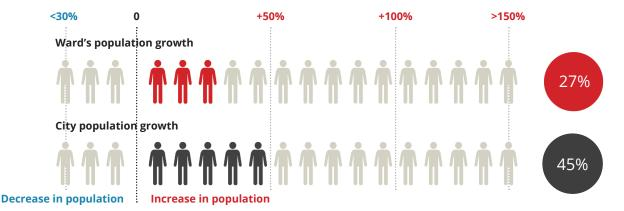


What is the population growth in your Ward and City from 2001 to 2011?

34,653 Ward Population 2011

27,264 Ward Population 2001

64 01





What is your Ward's share in Budget 2014-15?



11.1 Cr

is your Ward's share in Budget 2014-15



9.8Cr

is the average share of a Ward in Budget 2014-15

Rs.3,213 is allocated to every citizen in your ward



Have you got enough funds for your Ward, compared to what other Wards have got?

Your WQS is above average, your population growth is low and your per capita allocation is high

#### How will you:

- Improve your Ward Quality Score
- Deal with your Ward's population growth
- Meet urgent needs of citizens in your Ward





www.ichangemycity.com/budget



















= Total

Roads

Footpaths

Storm
Water
Drains

Garbage

Public

Amenities

Playgrounds, Parks & Lakes

Other Infrastructure & Services Others

Per	centage (%)								
	36.0	0.0	0.0	0.0	0.0	2.7	61.3	0.0	100
Buc	lget 2014-15 (	in Rs. Crore	es)						
	4.0	0.0	0.0	0.0	0.0	0.3	6.8	0.0	11.1
Rev	ised estimate	es 2013-14 (	in Rs. Crores	i)					
	0.0	0.0	0.0	0.0	0.0	0.0	2.9	0.0	2.9



# What is the status of work in your ward budget 2014-15?



3.3 Cr. (29.7%)

## **Current Works**

What are the new works planned for 14-15?

# 1.0 Cr. (9.0%)

## **Spillover Works**

How many projects from past years remain incomplete?

# 2.4 Cr. (21.6%)

## **Pending Bills**

How much of your budget will go towards paying off bills from last year?


4.4 Cr. (39.7%)

## **Unassigned Works**

Where's the status of work for these projects?



# What other funds are there in Budget 2014-15 to develop your Ward?



# Funds for your Zone (53 Wards)







# Funds not assigned to any Ward/AC/Zone (all 198 Wards)





242

<sup>\*</sup> The funds for your AC are those funds which do not have the ward specified but can be assigned to any or all wards in your AC. The same applies for funds in your zone and the city. Speak to your corporator requesting for allocation from these buckets.



www.ichangemycity.com/budget

Area:

 $2.1_{\mathrm{km}^2}$ 

\*Inner Ward / Outer Ward :

# **INNER WARD**

WQS 2013 Rank

\*Inner Wards are mostly BMP Wards. Outer Wards were newly added to BMP in 2009.

#158 DEEPANJALI NAGAR

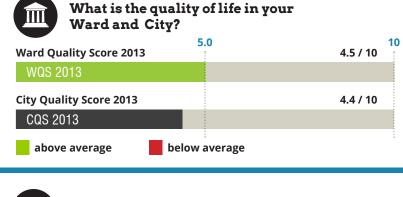
Smt. Malathi

Assembly Constituency (AC):

VIJAYANAGARA

Zone:

SOUTH BANGALORE



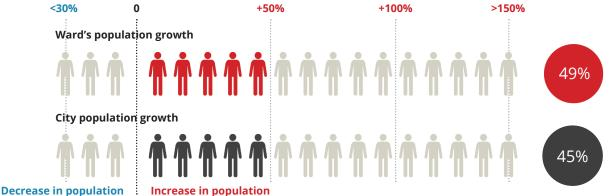
96/198



What is the population growth in your Ward and City from 2001 to 2011?

45,928 Ward Population 2011

Ward Population 2011 30,924 Ward Population 2001





What is your Ward's share in Budget 2014-15?



7.7 Cr.

is your Ward's share in Budget 2014-15



9.8Cr

is the average share of a Ward in Budget 2014-15

Rs.1,684 is allocated to every citizen in your ward



Have you got enough funds for your Ward, compared to what other Wards have got?

Your WQS is average, your population growth is high and your per capita allocation is low

#### How will you:

- Improve your Ward Quality Score
- Deal with your Ward's population growth
- Meet urgent needs of citizens in your Ward





www.ichangemycity.com/budget



















= Total

Roads

Footpaths

Storm Water Garbage

Public

Amenities

Playgrounds, Parks &

Other Infrastructure & Services Others

			Drains			Lakes	& Services		
Pe	ercentage (%)								
	0.0	0.0	0.0	0.0	0.0	5.2	94.8	0.0	100
В	udget 2014-15	(in Rs. Crore	es)						
	0.0	0.0	0.0	0.0	0.0	0.4	7.3	0.0	7.7
Re	evised estima	tes 2013-14 (	in Rs. Crores	5)					
	0.0	0.0	0.0	0.0	0.0	0.0	2.9	0.0	2.9



# What is the status of work in your ward budget 2014-15?



3.3 Cr. (42.8%)

## **Current Works**

What are the new works planned for 14-15?

1.0 Cr. (13.0%)

## **Spillover Works**

How many projects from past years remain incomplete?

2.4 Cr. (31.2%)

## **Pending Bills**

How much of your budget will go towards paying off bills from last year?


1.0 Cr. (13.0%)

## **Unassigned Works**

Where's the status of work for these projects?



# What other funds are there in Budget 2014-15 to develop your Ward?



# Funds for your Zone (53 Wards)







# Funds not assigned to any Ward/AC/Zone (all 198 Wards)





242

<sup>\*</sup> The funds for your AC are those funds which do not have the ward specified but can be assigned to any or all wards in your AC. The same applies for funds in your zone and the city. Speak to your corporator requesting for allocation from these buckets.



www.ichangemycity.com/budget

Area:

4.8 km<sup>2</sup>

\*Inner Ward / Outer Ward:

## **OUTER WARD**

WQS 2013 Rank

\*Inner Wards are mostly BMP Wards.
Outer Wards were newly added to BMP in 2009.

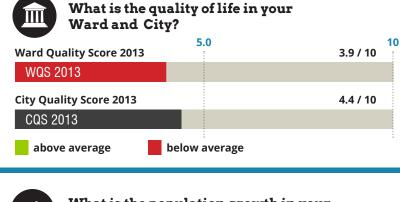
#159 KENGERI

Sri. R Anjanappa

Assembly Constituency (AC): YESHWANTHPUR

Zone :

RR NAGARA



152/198

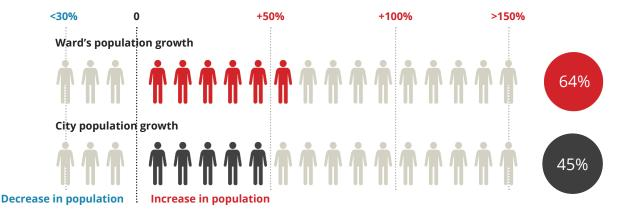


What is the population growth in your Ward and City from 2001 to 2011?

40,771 Ward Population 2011

24,870 Ward Population 2001







What is your Ward's share in Budget 2014-15?



10.8 cr.

is your Ward's share in Budget 2014-15



9.8Cr

is the average share of a Ward in Budget 2014-15

Rs.2,655 is allocated to every citizen in your ward



Have you got enough funds for your Ward, compared to what other Wards have got?

Your WQS is below average, your population growth is high and your per capita allocation is high

#### How will you:

- Improve your Ward Quality Score
- Deal with your Ward's population growth
- Meet urgent needs of citizens in your Ward





www.ichangemycity.com/budget











Amenities

0.0









Total

Roads

Percentage (%)

9.3

Footpaths

0.0

Storm Water Drains Garbage

Public

Playgrounds, Parks & Lakes

Other Infrastructure & Services

90.7

9.8

Others

0.0

Budget 2014-15	(in Rs. Crores)
1.0	0.0

0.0

0.0

0.0

0.0

0.0

0.0

0.0

0.0

10.8

100

Revised estimates 2013-14 (in Rs. Crores)

0.4

0.0

0.0

0.0

0.0

0.0

4.4

0.0

4.8



## What is the status of work in your ward budget 2014-15?



# 4.4 Cr. (40.8%)

#### **Current Works**

What are the new works planned for 14-15?

# 1.6 Cr. (14.8%)

## **Spillover Works**

How many projects from past years remain incomplete?

# 4.7 Cr. (43.5%)

## **Pending Bills**

How much of your budget will go towards paying off bills from last year?


# 0.1 Cr. (0.9%)

## **Unassigned Works**

Where's the status of work for these projects?



## What other funds are there in Budget 2014-15 to develop your Ward?



## Funds for your Zone (8 Wards)







## Funds not assigned to any Ward/AC/Zone (all 198 Wards)







<sup>\*</sup> The funds for your AC are those funds which do not have the ward specified but can be assigned to any or all wards in your AC. The same applies for funds in your zone and the city. Speak to your corporator requesting for allocation from these buckets.



www.ichangemycity.com/budget

Area:

 $11.4_{\rm km^2}$ 

\*Inner Ward / Outer Ward :

## OUTER WARD

\*Inner Wards are mostly BMP Wards.
Outer Wards were newly added to BMP in 2009.

#160 RAJARAJESHWARI NAGAR

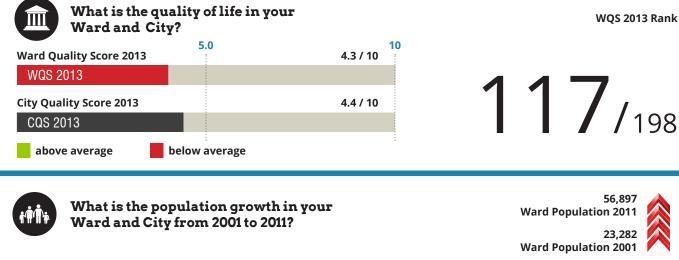
Sri. G H Ramachandra

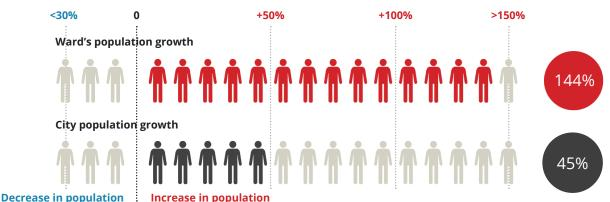
Assembly Constituency (AC):

RAJARAJESHWARI NAGAR

Zone:

RR NAGARA







Rs.2,053 is allocated to every citizen in your ward

Ward in Budget 2014-15



# Have you got enough funds for your Ward, compared to what other Wards have got?

Your WQS is average, your population growth is high and your per capita allocation is low

#### How will you:

- Improve your Ward Quality Score
- Deal with your Ward's population growth
- Meet urgent needs of citizens in your Ward

"Consult your Ward Committee and speak in the Council about your Ward's share in Budget 2014-15. Meet and discuss with BBMP officials about the projects in your Ward."

**Budget 2014-15** 





www.ichangemycity.com/budget



















Total

Roads

Footpaths

0.	
Storm	
Water	
D	

Garbage

Public

Playgrounds,

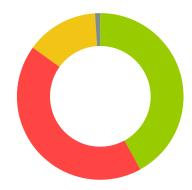
Other

Others

		•	Water Drains	J	Amenities	Parks & Lakes	Infrastructure & Services		
Pe	rcentage (%)								
	8.6	0.0	0.0	0.0	2.6	4.3	84.5	0.0	100
Budget 2014-15 (in Rs. Crores)									
	1.0	0.0	0.0	0.0	0.3	0.5	9.8	0.0	11.6
Revised estimates 2013-14 (in Rs. Crores)									
	0.4	0.0	0.0	0.0	0.0	0.5	4.4	0.0	5.3



## What is the status of work in your ward budget 2014-15?



4.9 Cr. (42.2%)

What are the new works planned for 14-15?

1.6 Cr. (13.8%)

## **Spillover Works**

How many projects from past years remain incomplete?

5.0 Cr. (43.1%)

How much of your budget will go towards paying off bills from last year?

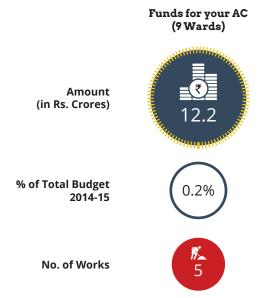
0.1 Cr. (0.9%)

## **Unassigned Works**

Where's the status of work for these projects?



## What other funds are there in Budget 2014-15 to develop your Ward?



## Funds for your Zone (8 Wards)





## Funds not assigned to any Ward/AC/Zone (all 198 Wards)





<sup>\*</sup> The funds for your AC are those funds which do not have the ward specified but can be assigned to any or all wards in your AC. The same applies for funds in your zone and the city. Speak to your corporator requesting for allocation from these buckets.



www.ichangemycity.com/budget

Area:

 $1.3_{\rm km^2}$ 

\*Inner Ward / Outer Ward :

# **INNER WARD**

\*Inner Wards are mostly BMP Wards. Outer Wards were newly added to BMP in 2009.

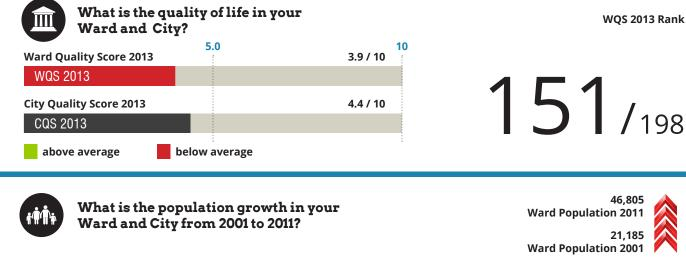
#161 HOSAKEREHALLI

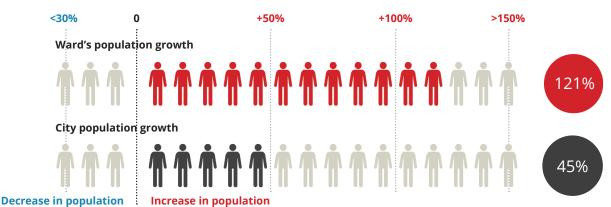
Sri. H Narayana

Assembly Constituency (AC):
PADMANABHANAGAR

Zone:

**SOUTH BANGALORE** 







What is your Ward's share in Budget 2014-15?



6.8Cr

is your Ward's share in Budget 2014-15



9.8Cr

is the average share of a Ward in Budget 2014-15

Rs.1,460 is allocated to every citizen in your ward



Have you got enough funds for your Ward, compared to what other Wards have got?

Your WQS is below average, your population growth is high and your per capita allocation is low

#### How will you:

- Improve your Ward Quality Score
- Deal with your Ward's population growth
- Meet urgent needs of citizens in your Ward





www.ichangemycity.com/budget



















= Total

100

6.8

Percentage (%)

0.0

0.0

0.0

Budget 2014-15 (in Rs. Crores)

Footpaths

0.0

0.0

Revised estimates 2013-14 (in Rs. Crores)

0.0

Storm Water Drains

0.0

0.0

0.0

Garbage

0.0

0.0

0.0

Public

Amenities

0.0

0.0

0.0

Playgrounds, Parks & Lakes

0.0

0.0

0.0

Other Infrastructure & Services

100.0

6.8

2.9

Others

0.0

0.0

0.0

# What is the status of work in your ward budget 2014-15?



3.3 Cr. (48.5%)

#### Current Works

What are the new works planned for 14-15?

# 1.0 Cr. (14.7%)

## **Spillover Works**

How many projects from past years remain incomplete?

# 2.4 Cr. (35.3%)

## **Pending Bills**

How much of your budget will go towards paying off bills from last year?


# 0.1 Cr.<sub>(1.5%)</sub>

## **Unassigned Works**

Where's the status of work for these projects?



# What other funds are there in Budget 2014-15 to develop your Ward?



# Funds for your Zone (53 Wards)







# Funds not assigned to any Ward/AC/Zone (all 198 Wards)







<sup>\*</sup> The funds for your AC are those funds which do not have the ward specified but can be assigned to any or all wards in your AC. The same applies for funds in your zone and the city. Speak to your corporator requesting for allocation from these buckets.



www.ichangemycity.com/budget

Area:

1.8  $_{\mathrm{km}^{2}}$ 

\*Inner Ward / Outer Ward:

## **INNER WARD**

WQS 2013 Rank

\*Inner Wards are mostly BMP Wards. Outer Wards were newly added to BMP in 2009.

#162 GIRINAGARA

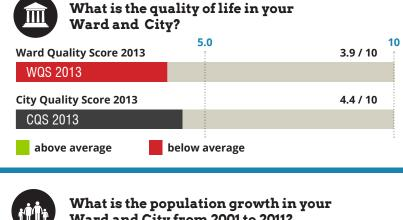
**Smt. H S Lalitha** 

Assembly Constituency (AC):

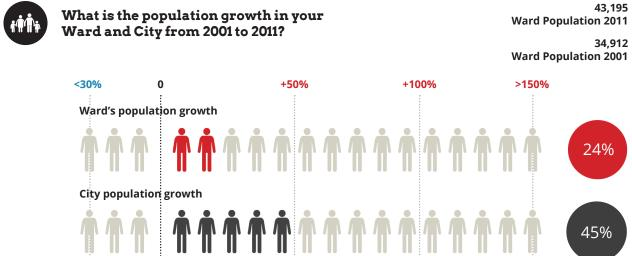
BASAVANAGUDI

Zone:

SOUTH BANGALORE



150/198



What is your Ward's share in Budget 2014-15?



**Decrease in population** 

6.9 Cr

is your Ward's share in Budget 2014-15



9 8 Cr

is the average share of a Ward in Budget 2014-15

Rs.1,592 is allocated to every citizen in your ward



Have you got enough funds for your Ward, compared to what other Wards have got?

Your WQS is below average, your population growth is low and your per capita allocation is low

#### How will you:

- Improve your Ward Quality Score
- Deal with your Ward's population growth
- Meet urgent needs of citizens in your Ward





www.ichangemycity.com/budget



















Total

Road	d
------	---

Footpaths

Storm

Garbage

Public

Playgrounds,

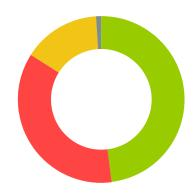
Other

Others

			Water Drains		Amenities	Parks & Lakes	Infrastructure & Services		
F	Percentage (%)								
	1.4	0.0	0.0	0.0	0.0	0.0	98.6	0.0	100
Budget 2014-15 (in Rs. Crores)									
	0.1	0.0	0.0	0.0	0.0	0.0	6.8	0.0	6.9
Revised estimates 2013-14 (in Rs. Crores)									
	0.2	0.0	0.0	0.0	0.0	0.0	2.9	0.0	3.1



## What is the status of work in your ward budget 2014-15?



3.3 Cr. (47.8%)

## **Current Works**

What are the new works planned for 14-15?

# Cr. (14.5%)

## **Spillover Works**

How many projects from past years remain incomplete?

# 2.5 Cr. (36.2%)

How much of your budget will go towards paying off bills from last year?


# 0.1 Cr.<sub>(1.5%)</sub>

## **Unassigned Works**

Where's the status of work for these projects?



## What other funds are there in Budget 2014-15 to develop your Ward?



## Funds for your Zone (53 Wards)







## Funds not assigned to any Ward/AC/Zone (all 198 Wards)







<sup>\*</sup> The funds for your AC are those funds which do not have the ward specified but can be assigned to any or all wards in your AC. The same applies for funds in your zone and the city. Speak to your corporator requesting for allocation from these buckets.



www.ichangemycity.com/budget

Area:

\*Inner Ward / Outer Ward :

## INNER WARD

WQS 2013 Rank

\*Inner Wards are mostly BMP Wards. Outer Wards were newly added to BMP in 2009.

#163 KATRIGUPPE

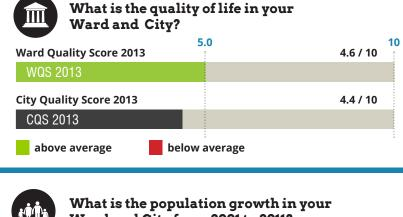
Sri. D Venkatesha Murthy

Assembly Constituency (AC):

BASAVANAGUDI

Zone:

**SOUTH BANGALORE** 



 $78/_{198}$ 

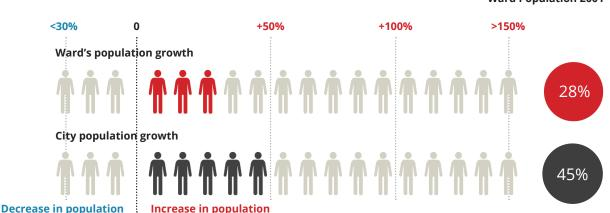


Ward and City from 2001 to 2011?

45,572 **Ward Population 2011** 

35,736

Ward Population 2001





What is your Ward's share in Budget 2014-15?



is your Ward's share in **Budget 2014-15** 



is the average share of a Ward in Budget 2014-15

Rs.1,721 is allocated to every citizen in your ward



Have you got enough funds for your Ward, compared to what other Wards have got?

Your WQS is above average, your population growth is low and your per capita allocation is low

#### How will you:

- Improve your Ward Quality Score
- Deal with your Ward's population growth
- Meet urgent needs of citizens in your Ward







www.ichangemycity.com/budget























100

7.8

3.6

Percentage (%)

6.4

0.5

0.2

Budget 2014-15 (in Rs. Crores)

Footpaths

0.0

0.0

Revised estimates 2013-14 (in Rs. Crores)

0.0

Storm Water Drains

0.0

0.0

0.0

Garbage

0.0

0.0

0.0

Public Amenities

3.9

0.3

0.0

Playgrounds, Parks & Lakes

0.0

0.0

0.0

Other Infrastructure & Services

89.7

7.0

3.4

Others

0.0

0.0

0.0

_	_	

# What is the status of work in your ward budget 2014-15?



# 3.5 Cr. (44.9%)

#### Current Works

What are the new works planned for 14-15?

# 1.4 Cr. (17.9%)

### **Spillover Works**

How many projects from past years remain incomplete?

# 2.8 Cr. (35.9%)

#### Pending Bills

How much of your budget will go towards paying off bills from last year?


## 0.1 Cr.<sub>(1.3%)</sub>

## **Unassigned Works**

Where's the status of work for these projects?



# What other funds are there in Budget 2014-15 to develop your Ward?



# Funds for your Zone (53 Wards)













<sup>\*</sup> The funds for your AC are those funds which do not have the ward specified but can be assigned to any or all wards in your AC. The same applies for funds in your zone and the city. Speak to your corporator requesting for allocation from these buckets.



www.ichangemycity.com/budget

Area:

\*Inner Ward / Outer Ward :

## INNER WARD

WQS 2013 Rank

\*Inner Wards are mostly BMP Wards. Outer Wards were newly added to BMP in 2009.

#164 VIDYAPEETA WARD

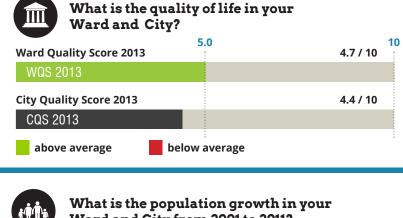
Sri. M Venkatesh

**Assembly Constituency (AC):** 

BASAVANAGUDI

Zone:

**SOUTH BANGALORE** 

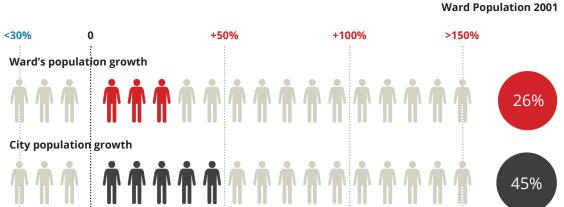




Ward and City from 2001 to 2011?

43 483 **Ward Population 2011** 

34,535



What is your Ward's share in Budget 2014-15?



**Decrease in population** 

is your Ward's share in **Budget 2014-15** 



is the average share of a Ward in Budget 2014-15

Rs.1,582 is allocated to every citizen in your ward



Have you got enough funds for your Ward, compared to what other Wards have got?

Your WQS is above average, your population growth is low and your per capita allocation is low

#### How will you:

- Improve your Ward Quality Score
- Deal with your Ward's population growth
- Meet urgent needs of citizens in your Ward







www.ichangemycity.com/budget



















= Total

Road
------

Percentage (%)

1.4

Footpaths

0.0

Storm Water Drains

0.0

Garbage

Public Amenities

0.0

Playgrounds, Parks & Lakes

0.0

Other Infrastructure & Services

98.6

Others

0.0

Budget 2014-15	(in Rs. Crores)
0.1	0.0

0.0

0.0

100

Revised estimates 2013-14 (in Rs. Crores)

0.0

3 1



# What is the status of work in your ward budget 2014-15?



3.3 Cr. (47.8%)

#### Current Works

What are the new works planned for 14-15?

# 1.0 Cr. (14.5%)

## Spillover Works

How many projects from past years remain incomplete?

# 2.5 Cr. (36.2%)

#### Pending Bills

How much of your budget will go towards paying off bills from last year?


## 0.1 Cr.<sub>(1.5%)</sub>

## **Unassigned Works**

Where's the status of work for these projects?



# What other funds are there in Budget 2014-15 to develop your Ward?



# Funds for your Zone (53 Wards)













<sup>\*</sup> The funds for your AC are those funds which do not have the ward specified but can be assigned to any or all wards in your AC. The same applies for funds in your zone and the city. Speak to your corporator requesting for allocation from these buckets.



www.ichangemycity.com/budget

Area:

\*Inner Ward / Outer Ward :

## INNER WARD

WQS 2013 Rank

\*Inner Wards are mostly BMP Wards. Outer Wards were newly added to BMP in 2009.

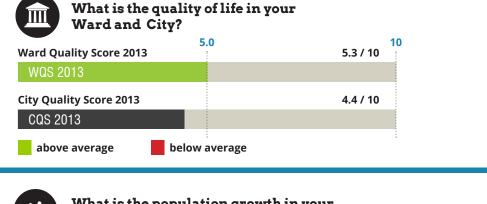
#165 GANESH MANDIR WARD

Sri. L Govindraj

Assembly Constituency (AC): PADMANABHANAGAR

Zone:

SOUTH BANGALORE

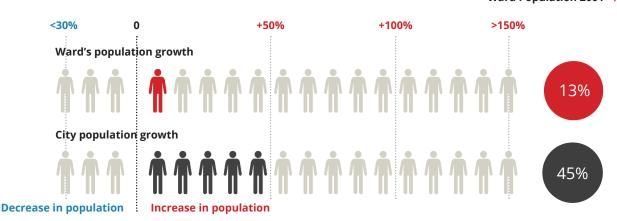




What is the population growth in your Ward and City from 2001 to 2011?

25 998 **Ward Population 2011** 

23,101 Ward Population 2001





What is your Ward's share in Budget 2014-15?



is your Ward's share in **Budget 2014-15** 



is the average share of a Ward in Budget 2014-15

Rs.2,821 is allocated to every citizen in your ward



Have you got enough funds for your Ward, compared to what other Wards have got?

Your WQS is above average, your population growth is low and your per capita allocation is high

#### How will you:

- Improve your Ward Quality Score
- Deal with your Ward's population growth
- Meet urgent needs of citizens in your Ward







www.ichangemycity.com/budget























Roads

Footpaths

Storm	
Water	
Drains	

Garbage

Public Amenities Playgrounds, Parks &

Other Infrastructure & Services Others

			Drains			Lakes	& Services		
	Percentage (%)								
	6.8	0.0	0.0	0.0	0.0	0.0	93.2	0.0	100
Budget 2014-15 (in Rs. Crores)									
	0.5	0.0	0.0	0.0	0.0	0.0	6.8	0.0	7.3
	Revised estimat	es 2013-14 (	in Rs. Crores	5)					
	0.0	0.0	0.0	0.0	0.0	0.0	2.9	0.0	2.9



# What is the status of work in your ward budget 2014-15?



3.8 Cr. (52.0%)

#### Current Works

What are the new works planned for 14-15?

# 1.0 Cr. (13.7%)

### **Spillover Works**

How many projects from past years remain incomplete?

# 2.4 Cr. (32.9%)

### **Pending Bills**

How much of your budget will go towards paying off bills from last year?


# 0.1 Cr.<sub>(1.4%)</sub>

### **Unassigned Works**

Where's the status of work for these projects?



# What other funds are there in Budget 2014-15 to develop your Ward?



# Funds for your Zone (53 Wards)













<sup>\*</sup> The funds for your AC are those funds which do not have the ward specified but can be assigned to any or all wards in your AC. The same applies for funds in your zone and the city. Speak to your corporator requesting for allocation from these buckets.



www.ichangemycity.com/budget

Area:

 $1.1_{\mathrm{km}^2}$ 

\*Inner Ward / Outer Ward:

## **INNER WARD**

\*Inner Wards are mostly BMP Wards. Outer Wards were newly added to BMP in 2009.

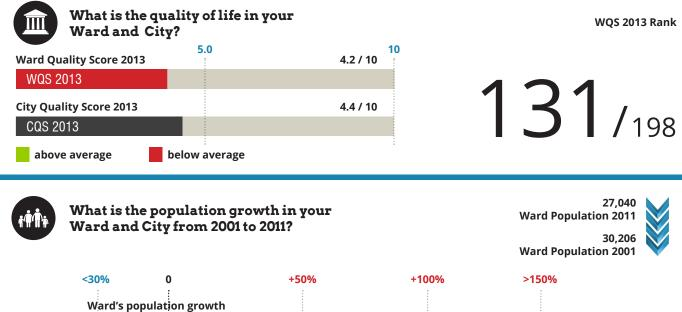
#166 KARISANDRA

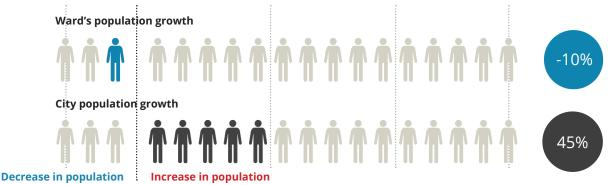
Smt. Jyothisri Hari Reddy

Assembly Constituency (AC): PADMANABHANAGAR

Zone:

SOUTH BANGALORE







What is your Ward's share in Budget 2014-15?



6.8Cr

is your Ward's share in Budget 2014-15



9 8 Cr

is the average share of a Ward in Budget 2014-15

Rs.2,528 is allocated to every citizen in your ward



Have you got enough funds for your Ward, compared to what other Wards have got?

Your WQS is below average, your population growth is low and your per capita allocation is high

#### How will you:

- Improve your Ward Quality Score
- Deal with your Ward's population growth
- Meet urgent needs of citizens in your Ward





www.ichangemycity.com/budget



















= Total

Footpaths

Storm Water Drains

Garbage

Public Amenities

Playgrounds, Parks & Lakes


Other Infrastructure & Services

Others

							%)	Percentage (	
100	0.0	100.0	0.0	0.0	0.0	0.0	0.0	0.0	
Budget 2014-15 (in Rs. Crores)									
6.	0.0	6.8	0.0	0.0	0.0	0.0	0.0	0.0	
Revised estimates 2013-14 (in Rs. Crores)									
2.	0.0	2.9	0.0	0.0	0.0	0.0	0.0	0.0	



# What is the status of work in your ward budget 2014-15?



3.3 Cr. (48.5%)

### **Current Works**

What are the new works planned for 14-15?

# 1.0 Cr. (14.7%)

### **Spillover Works**

How many projects from past years remain incomplete?

# 2.4 Cr. (35.3%)

### **Pending Bills**

How much of your budget will go towards paying off bills from last year?


# 0.1 Cr.<sub>(1.5%)</sub>

### **Unassigned Works**

Where's the status of work for these projects?



# What other funds are there in Budget 2014-15 to develop your Ward?



## Funds for your Zone (53 Wards)













<sup>\*</sup> The funds for your AC are those funds which do not have the ward specified but can be assigned to any or all wards in your AC. The same applies for funds in your zone and the city. Speak to your corporator requesting for allocation from these buckets.



www.ichangemycity.com/budget

Area:

 $1.2_{\mathrm{km}^2}$ 

\*Inner Ward / Outer Ward :

## INNER WARD

WQS 2013 Rank

\*Inner Wards are mostly BMP Wards. Outer Wards were newly added to BMP in 2009.

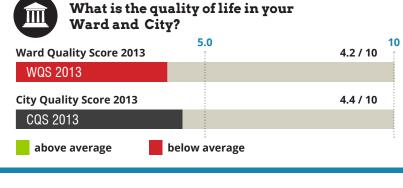
#167 YEDIYUR

Sri. N R Ramesh

Assembly Constituency (AC): PADMANABHANAGAR

Zone:

SOUTH BANGALORE



129/198

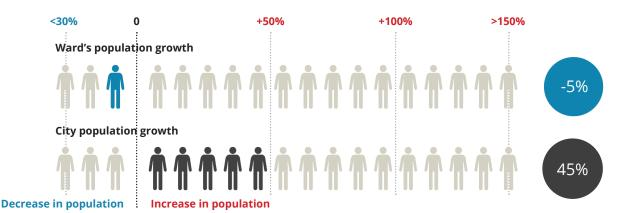


What is the population growth in your Ward and City from 2001 to 2011?

32,756 Ward Population 2011

34,591 Ward Population 2001







What is your Ward's share in Budget 2014-15?



9.8 Cr.

is your Ward's share in Budget 2014-15



9 8 Cr

is the average share of a Ward in Budget 2014-15

Rs.3,002 is allocated to every citizen in your ward



Have you got enough funds for your Ward, compared to what other Wards have got?

Your WQS is below average, your population growth is low and your per capita allocation is high

### How will you:

- Improve your Ward Quality Score
- Deal with your Ward's population growth
- Meet urgent needs of citizens in your Ward





www.ichangemycity.com/budget





















Total

Roads

Footpaths

Storm Water Drains Garbage

Public

Amenities

Playgrounds, Parks & Lakes

Other Infrastructure & Services Others

Percentage (%)									
100	0.0	69.4	30.6	0.0	0.0	0.0	0.0	0.0	
	Budget 2014-15 (in Rs. Crores)								
9.8	0.0	6.8	3.0	0.0	0.0	0.0	0.0	0.0	
Revised estimates 2013-14 (in Rs. Crores)									
2.9	0.0	2.9	0.0	0.0	0.0	0.0	0.0	0.0	



# What is the status of work in your ward budget 2014-15?



3.3 Cr. (33.7%)

#### **Current Works**

What are the new works planned for 14-15?

1.0 Cr. (10.2%)

## Spillover Works

How many projects from past years remain incomplete?

2.4 Cr. (24.5%)

### **Pending Bills**

How much of your budget will go towards paying off bills from last year?


3.1 Cr. (31.6%)

## **Unassigned Works**

Where's the status of work for these projects?



# What other funds are there in Budget 2014-15 to develop your Ward?



# Funds for your Zone (53 Wards)







# Funds not assigned to any Ward/AC/Zone (all 198 Wards)





242

<sup>\*</sup> The funds for your AC are those funds which do not have the ward specified but can be assigned to any or all wards in your AC. The same applies for funds in your zone and the city. Speak to your corporator requesting for allocation from these buckets.



www.ichangemycity.com/budget

Area:

 $\frac{1}{2}$ 

\*Inner Ward / Outer Ward :

## **INNER WARD**

WQS 2013 Rank

\*Inner Wards are mostly BMP Wards. Outer Wards were newly added to BMP in 2009.

#168 PATTABHIRAM NAGAR

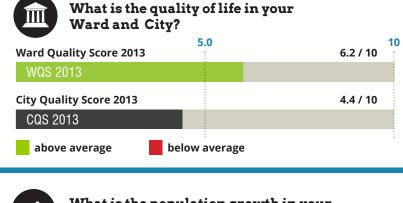
Sri. C K Ramamurthy

Assembly Constituency (AC):

**JAYANAGAR** 

Zone:

**SOUTH BANGALORE** 



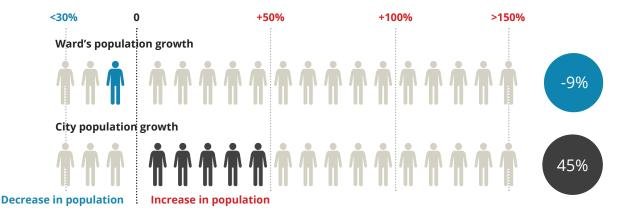
1/198



What is the population growth in your Ward and City from 2001 to 2011?

28,353 Ward Population 2011

30,989 Ward Population 2001





What is your Ward's share in Budget 2014-15?



9.3 Cr.

is your Ward's share in Budget 2014-15



9.8Cr

is the average share of a Ward in Budget 2014-15

Rs.3,299 is allocated to every citizen in your ward



Have you got enough funds for your Ward, compared to what other Wards have got?

Your WQS is above average, your population growth is low and your per capita allocation is high

#### How will you:

- Improve your Ward Quality Score
- Deal with your Ward's population growth
- Meet urgent needs of citizens in your Ward





www.ichangemycity.com/budget











Public











Roads

Footpaths

Storm Water Garbage

Playgrounds, Other Parks & Infrastructure

Others

			Water Drains		Amenities	Parks & Lakes	Infrastructure & Services		
	Percentage (%)								
	16.1	0.0	0.0	0.0	0.0	10.8	73.1	0.0	100
Budget 2014-15 (in Rs. Crores)									
	1.5	0.0	0.0	0.0	0.0	1.0	6.8	0.0	9.3
	Revised estimat	es 2013-14 (i	n Rs. Crores	)					
	0.5	0.0	0.0	0.0	0.0	0.0	2.9	0.0	3.4



## What is the status of work in your ward budget 2014-15?



3.2 Cr. (34.4%)

#### **Current Works**

What are the new works planned for 14-15?

Cr. (10.8%)

### **Spillover Works**

How many projects from past years remain incomplete?

4.0 Cr. (43.0%)

### **Pending Bills**

How much of your budget will go towards paying off bills from last year?


1.1 Cr. (11.8%)

## **Unassigned Works**

Where's the status of work for these projects?



## What other funds are there in Budget 2014-15 to develop your Ward?



## Funds for your Zone (53 Wards)













<sup>\*</sup> The funds for your AC are those funds which do not have the ward specified but can be assigned to any or all wards in your AC. The same applies for funds in your zone and the city. Speak to your corporator requesting for allocation from these buckets.



www.ichangemycity.com/budget

Area:

\*Inner Ward / Outer Ward :

## INNER WARD

WQS 2013 Rank

\*Inner Wards are mostly BMP Wards. Outer Wards were newly added to BMP in 2009.

#169 BYRASANDRA

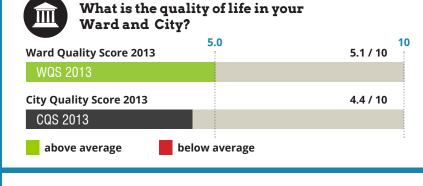
Sri. N Nagaraju

Assembly Constituency (AC):

JAYANAGAR

Zone:

**SOUTH BANGALORE** 



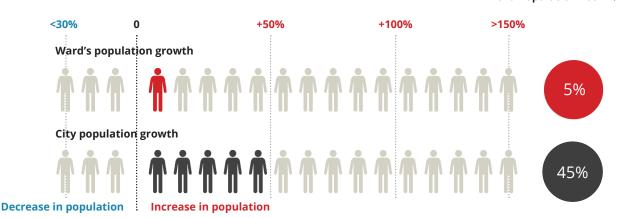
23/198



What is the population growth in your Ward and City from 2001 to 2011?

32 066 **Ward Population 2011** 

30,638 Ward Population 2001





What is your Ward's share in Budget 2014-15?



is your Ward's share in **Budget 2014-15** 



is the average share of a Ward in Budget 2014-15

Rs.3,823 is allocated to every citizen in your ward



Have you got enough funds for your Ward, compared to what other Wards have got?

Your WQS is above average, your population growth is low and your per capita allocation is high

#### How will you:

- Improve your Ward Quality Score
- Deal with your Ward's population growth
- Meet urgent needs of citizens in your Ward







www.ichangemycity.com/budget











Amenities

43.5









Total

Percentage (%)

8.0

0.1

Footpaths

0.0

0.0

Storm Water Drains

0.0

Garbage

Public

Playgrounds, Parks &

Lakes

0.0

Other Infrastructure & Services

Others

0.0

Keviseu est	•
0.1	

0.0

0.0

0.0

0.0

5.3

0.0

6.8

55.7

0.0

12.2

100

Revised estimates 2013-14 (in Rs. Crores)

Budget 2014-15 (in Rs. Crores)

0.0

0.0

0.0

0.0

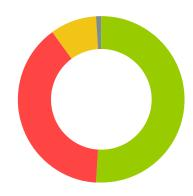
2.9

0.0

3.0



## What is the status of work in your ward budget 2014-15?



# 6.3 Cr. (51.7%)

#### **Current Works**

What are the new works planned for 14-15?

# .1 Cr. (9.0%)

## **Spillover Works**

How many projects from past years remain incomplete?

# 4.7 Cr. (38.5%)

### **Pending Bills**

How much of your budget will go towards paying off bills from last year?

# 0.1 Cr. (0.8%)

### **Unassigned Works**

Where's the status of work for these projects?



## What other funds are there in Budget 2014-15 to develop your Ward?

# Funds for your AC (7 Wards) **Amount** (in Rs. Crores) % of Total Budget 2014-15 No. of Works

## Funds for your Zone (53 Wards)













<sup>\*</sup> The funds for your AC are those funds which do not have the ward specified but can be assigned to any or all wards in your AC. The same applies for funds in your zone and the city. Speak to your corporator requesting for allocation from these buckets.



www.ichangemycity.com/budget

Area:

 $\left( 1, \left( \right)_{km^2} \right)$ 

\*Inner Ward / Outer Ward:

## **INNER WARD**

WQS 2013 Rank

\*Inner Wards are mostly BMP Wards.
Outer Wards were newly added to BMP in 2009.

#170 JAYANAGAR EAST

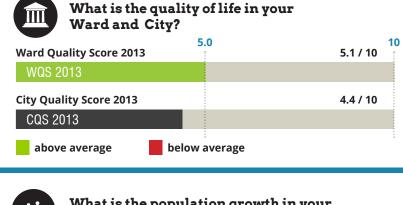
Sri. Muni Sanjeevayya

Assembly Constituency (AC):

**JAYANAGAR** 

Zone:

SOUTH BANGALORE



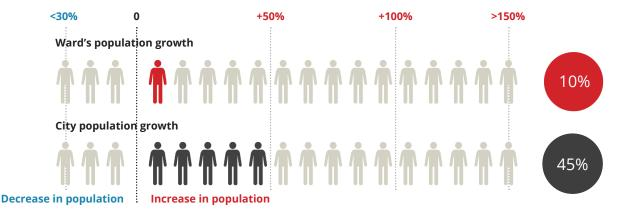
27/198



What is the population growth in your Ward and City from 2001 to 2011?

33,927 Ward Population 2011

30,846 Ward Population 2001





What is your Ward's share in Budget 2014-15?



6.8 Cr.

is your Ward's share in Budget 2014-15



9.8Cr

is the average share of a Ward in Budget 2014-15

Rs.2,014 is allocated to every citizen in your ward



Have you got enough funds for your Ward, compared to what other Wards have got?

Your WQS is above average, your population growth is low and your per capita allocation is low

#### How will you:

- Improve your Ward Quality Score
- Deal with your Ward's population growth
- Meet urgent needs of citizens in your Ward





www.ichangemycity.com/budget



















Total

Percentage (%)

0.0

Footpaths

0.0

Storm Water Drains

0.0

Garbage

Public Amenities

Playgrounds, Parks & Lakes

0.0

Other Infrastructure & Services

100.0

Others

0.0

0.0	0.0

Budget 2014-15 (in Rs. Crores)

0.0

0.0

100

Revised estimates 2013-14 (in Rs. Crores)


١	1.1			$\cap$	).(	1
J	١. ا			U		l

0.0

3.0



## What is the status of work in your ward budget 2014-15?



# 3.3 Cr. (48.5%)

What are the new works planned for 14-15?

# (14.7%)

### **Spillover Works**

How many projects from past years remain incomplete?

# 2.4 Cr. (35.3%)

## **Pending Bills**

How much of your budget will go towards paying off bills from last year?


## 0.1 Cr.<sub>(1.5%)</sub>

## **Unassigned Works**

Where's the status of work for these projects?



## What other funds are there in Budget 2014-15 to develop your Ward?



## Funds for your Zone (53 Wards)













<sup>\*</sup> The funds for your AC are those funds which do not have the ward specified but can be assigned to any or all wards in your AC. The same applies for funds in your zone and the city. Speak to your corporator requesting for allocation from these buckets.



www.ichangemycity.com/budget

Area:

\*Inner Ward / Outer Ward :

## INNFR WARD

WQS 2013 Rank

\*Inner Wards are mostly BMP Wards. Outer Wards were newly added to BMP in 2009.

## #171 GURAPPANAPALYA

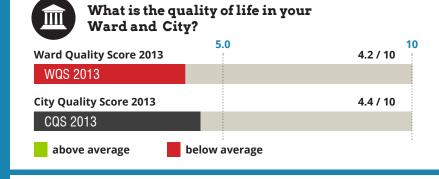
Sri. Mohammad Rizwan Navab

Assembly Constituency (AC):

JAYANAGAR

Zone:

SOUTH BANGALORE



133/198



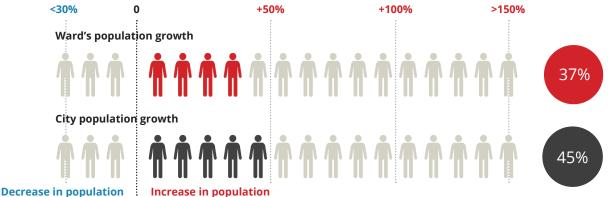
What is the population growth in your Ward and City from 2001 to 2011?

48 991 **Ward Population 2011** 

35,828

**Ward Population 2001** 







What is your Ward's share in Budget 2014-15?



is your Ward's share in **Budget 2014-15** 



is the average share of a Ward in Budget 2014-15

Rs.1,395 is allocated to every citizen in your ward



Have you got enough funds for your Ward, compared to what other Wards have got?

Your WQS is below average, your population growth is low and your per capita allocation is low

#### How will you:

- Improve your Ward Quality Score
- Deal with your Ward's population growth
- Meet urgent needs of citizens in your Ward





www.ichangemycity.com/budget



















= Total

Footpaths

Storm Water

Garbage

Public

Playgrounds, Parks &

Other Infrastructure & Services

Others

		Drains		Amemilies	Lakes	& Services		
Percentage (%)								
0.0	0.0	0.0	0.0	0.0	0.0	100.0	0.0	100
Budget 2014-15 (	in Rs. Crore	es)						
0.0	0.0	0.0	0.0	0.0	0.0	6.8	0.0	6.8
Revised estimate	es 2013-14 (	in Rs. Crores	;)					
0.0	0.0	0.0	0.0	0.0	0.0	2.9	0.0	2.9



# What is the status of work in your ward budget 2014-15?



3.3 Cr. (48.5%)

#### **Current Works**

What are the new works planned for 14-15?

## 1.0 Cr. (14.7%)

### **Spillover Works**

How many projects from past years remain incomplete?

# 2.4 Cr. (35.3%)

### **Pending Bills**

How much of your budget will go towards paying off bills from last year?

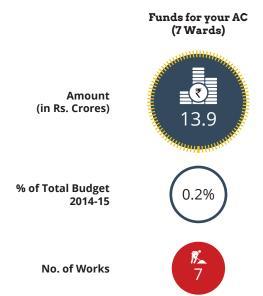
# 0.1 Cr.<sub>(1.5%)</sub>

### **Unassigned Works**

Where's the status of work for these projects?



# What other funds are there in Budget 2014-15 to develop your Ward?



# Funds for your Zone (53 Wards)













<sup>\*</sup> The funds for your AC are those funds which do not have the ward specified but can be assigned to any or all wards in your AC. The same applies for funds in your zone and the city. Speak to your corporator requesting for allocation from these buckets.



www.ichangemycity.com/budget

Area:

\*Inner Ward / Outer Ward :

## INNER WARD

WQS 2013 Rank

\*Inner Wards are mostly BMP Wards. Outer Wards were newly added to BMP in 2009.

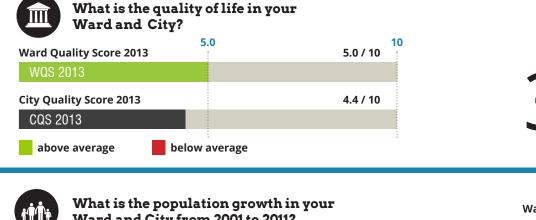
#172 MADIVALA

Sri. B N Manjunath Reddy Assembly Constituency (AC):

BTM LAYOUT

Zone:

SOUTH BANGALORE



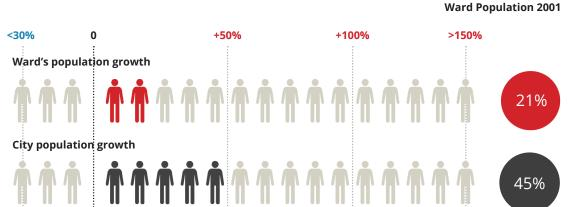
33/198



Ward and City from 2001 to 2011?

42 624 **Ward Population 2011** 

35,155





What is your Ward's share in Budget 2014-15?



**Decrease in population** 

is your Ward's share in

**Budget 2014-15** 

is the average share of a Ward in Budget 2014-15

Rs.2,615 is allocated to every citizen in your ward



Have you got enough funds for your Ward, compared to what other Wards have got?

Your WQS is above average, your population growth is low and your per capita allocation is high

#### How will you:

- Improve your Ward Quality Score
- Deal with your Ward's population growth
- Meet urgent needs of citizens in your Ward







www.ichangemycity.com/budget



















Total

Roads

Percentage (%)

27.9

Footpaths

Storm Water Drains

0.0

Garbage

Public Amenities

Playgrounds, Parks & Lakes

9.0

Other Infrastructure & Services

63.1

Others

0.0

Budget 2014-15	(in Rs. Crores)
3.1	0.0

0.0

0.0

0.0

0.0

0.0

0.0

1.0

7.0

0.0

11.1

100

Revised estimates 2013-14 (in Rs. Crores)

0.2

0.0

0.0

0.0

0.0

0.0

2.9

0.0



## What is the status of work in your ward budget 2014-15?



4.3 Cr. (38.8%)

#### **Current Works**

What are the new works planned for 14-15?

\_ <mark>[. (9.0%)</mark>

## **Spillover Works**

How many projects from past years remain incomplete?

2.4 Cr. (21.6%)

### **Pending Bills**

How much of your budget will go towards paying off bills from last year?


3.4 Cr. (30.6%)

### **Unassigned Works**

Where's the status of work for these projects?



## What other funds are there in Budget 2014-15 to develop your Ward?



## Funds for your Zone (53 Wards)













<sup>\*</sup> The funds for your AC are those funds which do not have the ward specified but can be assigned to any or all wards in your AC. The same applies for funds in your zone and the city. Speak to your corporator requesting for allocation from these buckets.



www.ichangemycity.com/budget

Area:

\*Inner Ward / Outer Ward :

## OUTFR WARD

WQS 2013 Rank

\*Inner Wards are mostly BMP Wards. Outer Wards were newly added to BMP in 2009.



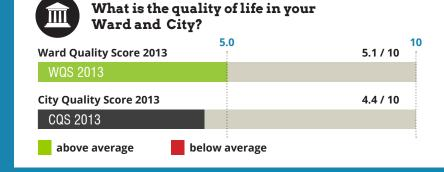
**Smt. Saraswathamma** 

Assembly Constituency (AC):

BTM LAYOUT

Zone:

BOMMANAHALLI



28/198



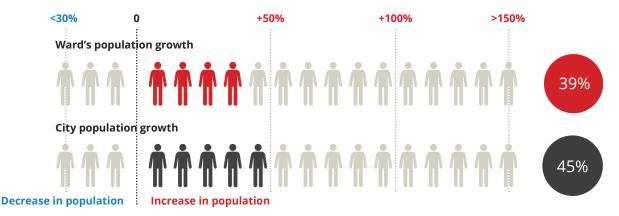
What is the population growth in your Ward and City from 2001 to 2011?

33 521 **Ward Population 2011** 

24,088

Ward Population 2001







What is your Ward's share in Budget 2014-15?



is your Ward's share in **Budget 2014-15** 



is the average share of a Ward in Budget 2014-15

Rs.3,697 is allocated to every citizen in your ward



Have you got enough funds for your Ward, compared to what other Wards have got?

Your WQS is above average, your population growth is low and your per capita allocation is high

#### How will you:

- Improve your Ward Quality Score
- Deal with your Ward's population growth
- Meet urgent needs of citizens in your Ward







www.ichangemycity.com/budget











Amenities

0.0









Total

Roads

Percentage (%)

20.3

2.5

Footpaths

Storm
Water
Drains

0.0

Garbage

Public

Playgrounds, Parks & Lakes

Other Infrastructure & Services

79.7

Others

0.0

Revised estimat	es 201
0.2	Ο

0.0

0.0

0.0

0.0

0.0

0.0

0.0

0.0

9.8

0.0

12.3

100

13-14 (in Rs. Crores)

0.0 U.Z

Budget 2014-15 (in Rs. Crores)

0.0

0.0

0.0

0.0

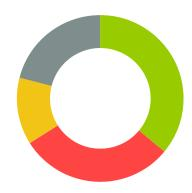
4.4

0.0

4.6



## What is the status of work in your ward budget 2014-15?



4.4 Cr. (35.8%)

### **Current Works**

What are the new works planned for 14-15?

1.6 Cr. (13.0%)

## **Spillover Works**

How many projects from past years remain incomplete?

3.7 Cr. (30.1%)

### **Pending Bills**

How much of your budget will go towards paying off bills from last year?


2.6 Cr. (21.1%)

## **Unassigned Works**

Where's the status of work for these projects?



## What other funds are there in Budget 2014-15 to develop your Ward?



## Funds for your Zone (15 Wards)













<sup>\*</sup> The funds for your AC are those funds which do not have the ward specified but can be assigned to any or all wards in your AC. The same applies for funds in your zone and the city. Speak to your corporator requesting for allocation from these buckets.



www.ichangemycity.com/budget

Area:

\*Inner Ward / Outer Ward :

## OUTFR WARD

WQS 2013 Rank

\*Inner Wards are mostly BMP Wards. Outer Wards were newly added to BMP in 2009.

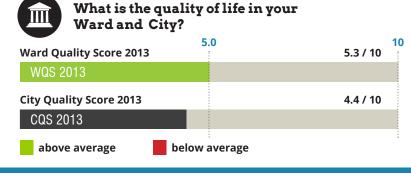
#174 HSR LAYOUT

**Smt. K Latha** 

Assembly Constituency (AC): BOMMANAHALLI

Zone:

**BOMMANAHALLI** 





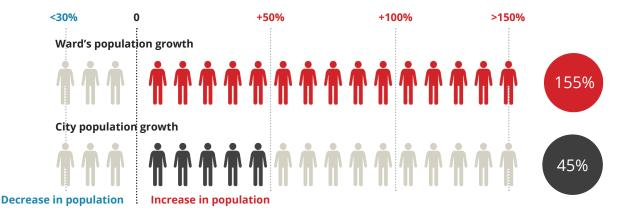
What is the population growth in your Ward and City from 2001 to 2011?

63 033 **Ward Population 2011** 

24,749

Ward Population 2001







What is your Ward's share in Budget 2014-15?



is your Ward's share in **Budget 2014-15** 



is the average share of a Ward in Budget 2014-15

Rs.1,844 is allocated to every citizen in your ward



Have you got enough funds for your Ward, compared to what other Wards have got?

Your WQS is above average, your population growth is high and your per capita allocation is low

How will you:

- Improve your Ward Quality Score
- Deal with your Ward's population growth
- Meet urgent needs of citizens in your Ward





www.ichangemycity.com/budget



















Total

Footpaths

Storm

Garbage

Public

Playgrounds, Parks &

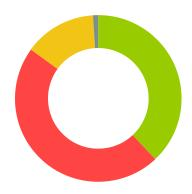
Other

Others

	nouds	rootpatiio	Water Drains	Garbage	Amenities	Parks & Lakes	Infrastructure & Services	omers	
Per	centage (%)								
	0.9	0.0	0.0	0.0	0.0	0.0	99.1	0.0	100
Bu	dget 2014-15	(in Rs. Crore	s)						
	0.1	0.0	0.0	0.0	0.0	0.0	11.5	0.0	11.6
Rev	vised estima	tes 2013-14 (i	n Rs. Crores	;)					
	0.0	0.0	0.0	0.0	0.0	0.0	4.7	0.0	4.7



## What is the status of work in your ward budget 2014-15?



# 4.4 Cr. (37.9%)

## **Current Works**

What are the new works planned for 14-15?

# 1.6 Cr. (13.8%)

### **Spillover Works**

How many projects from past years remain incomplete?

# 5.4 Cr. (46.6%)

### **Pending Bills**

How much of your budget will go towards paying off bills from last year?


# 0.2 Cr.<sub>(1.7%)</sub>

### **Unassigned Works**

Where's the status of work for these projects?



## What other funds are there in Budget 2014-15 to develop your Ward?



## Funds for your Zone (15 Wards)













<sup>\*</sup> The funds for your AC are those funds which do not have the ward specified but can be assigned to any or all wards in your AC. The same applies for funds in your zone and the city. Speak to your corporator requesting for allocation from these buckets.



www.ichangemycity.com/budget

Area:

\*Inner Ward / Outer Ward :

## OUTFR WARD

WQS 2013 Rank

\*Inner Wards are mostly BMP Wards. Outer Wards were newly added to BMP in 2009.

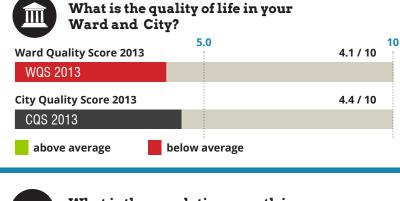
#175 BOMMANAHALLI

Sri. B S Manjunath Reddy

**Assembly Constituency (AC):** BOMMANAHALLI

Zone:

BOMMANAHALLI



141/198

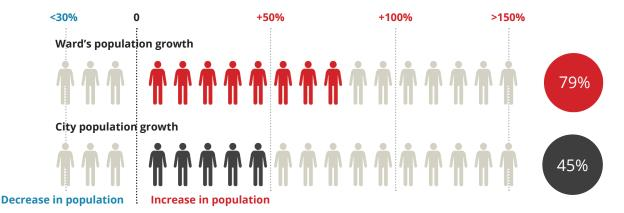


What is the population growth in your Ward and City from 2001 to 2011?

43 585 **Ward Population 2011** 

24,307

Ward Population 2001





What is your Ward's share in Budget 2014-15?



is your Ward's share in **Budget 2014-15** 



is the average share of a Ward in Budget 2014-15

Rs.2,404 is allocated to every citizen in your ward



Have you got enough funds for your Ward, compared to what other Wards have got?

Your WQS is below average, your population growth is high and your per capita allocation is high

How will you:

- Improve your Ward Quality Score
- Deal with your Ward's population growth
- Meet urgent needs of citizens in your Ward





www.ichangemycity.com/budget





















Roads

Percentage (%)

0.0

Footpaths

0.0

Storm Water Drains Garbage

Public Amenities

Playgrounds, Parks & Lakes

0.0

Other Infrastructure & Services

100.0

Others

0.0

0.0

Budget 2014-15	(in Rs. Crores)
0.0	0.0

0.0

0.0

0.0

0.0

0.0

0.0

0.0

10.4

10.4

Revised estimates 2013-14 (in Rs. Crores)

0.0 0.0

0.0 0.0

0.0

0.0

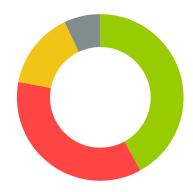
4.4

0.0

100



## What is the status of work in your ward budget 2014-15?



4.4 Cr. (42.3%)

#### **Current Works**

What are the new works planned for 14-15?

1.6 Cr. (15.4%)

## **Spillover Works**

How many projects from past years remain incomplete?

3.7 Cr. (35.6%)

### **Pending Bills**

How much of your budget will go towards paying off bills from last year?


0.7 Cr. (6.7%)

## **Unassigned Works**

Where's the status of work for these projects?



## What other funds are there in Budget 2014-15 to develop your Ward?



## Funds for your Zone (15 Wards)













<sup>\*</sup> The funds for your AC are those funds which do not have the ward specified but can be assigned to any or all wards in your AC. The same applies for funds in your zone and the city. Speak to your corporator requesting for allocation from these buckets.



www.ichangemycity.com/budget

Area:

\*Inner Ward / Outer Ward :

## INNER WARD

WQS 2013 Rank

\*Inner Wards are mostly BMP Wards. Outer Wards were newly added to BMP in 2009.

#176 BTM LAYOUT

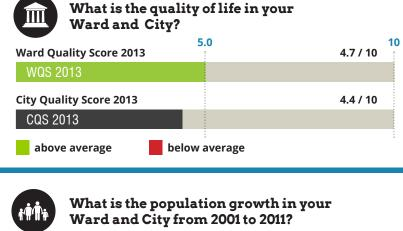
Sri. G N R Babu

Assembly Constituency (AC):

BTM LAYOUT

Zone:

SOUTH BANGALORE



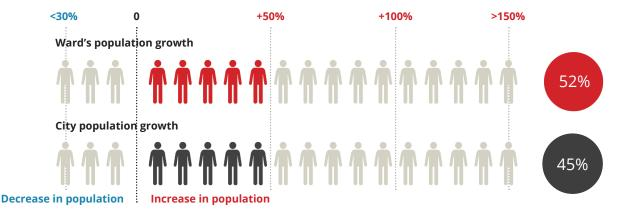
59/198



52 250 **Ward Population 2011** 

34,436 Ward Population 2001







What is your Ward's share in Budget 2014-15?



is your Ward's share in **Budget 2014-15** 



is the average share of a Ward in Budget 2014-15

Rs.1,882 is allocated to every citizen in your ward



Have you got enough funds for your Ward, compared to what other Wards have got?

Your WQS is above average, your population growth is high and your per capita allocation is low

#### How will you:

- Improve your Ward Quality Score
- Deal with your Ward's population growth
- Meet urgent needs of citizens in your Ward





www.ichangemycity.com/budget



















Total

Percentage (%)

0.0

0.0

Footpaths

0.0

0.0

Storm Water Drains

0.0

Garbage

0.0

Public Amenities

0.0

Playgrounds, Parks & Lakes

30.6

Other Infrastructure & Services

Others

		C

0.0

0.0

0.0

0.0

3.0

6.8

69.4

0.0

0.0

9.8

100

Revised estimates 2013-14 (in Rs. Crores)

0.0

Budget 2014-15 (in Rs. Crores)

0.0

0.0

0.0

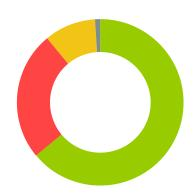
0.0

2.9

0.0



## What is the status of work in your ward budget 2014-15?



# 6.3 Cr. (64.3%)

#### **Current Works**

What are the new works planned for 14-15?

# \_\_\_\_\_(10.2%)

### **Spillover Works**

How many projects from past years remain incomplete?

# 2.4 Cr. (24.5%)

### **Pending Bills**

How much of your budget will go towards paying off bills from last year?


## 0.1 Cr.<sub>(1.0%)</sub>

## **Unassigned Works**

Where's the status of work for these projects?



## What other funds are there in Budget 2014-15 to develop your Ward?



## Funds for your Zone (53 Wards)













<sup>\*</sup> The funds for your AC are those funds which do not have the ward specified but can be assigned to any or all wards in your AC. The same applies for funds in your zone and the city. Speak to your corporator requesting for allocation from these buckets.



www.ichangemycity.com/budget

Area:

\*Inner Ward / Outer Ward :

## INNER WARD

WQS 2013 Rank

\*Inner Wards are mostly BMP Wards. Outer Wards were newly added to BMP in 2009.

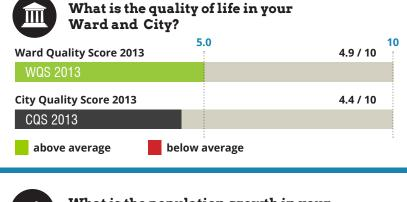
#177 J P NAGAR Sri. N Chandrashekar Raju

Assembly Constituency (AC):

JAYANAGAR

Zone:

SOUTH BANGALORE



38/198



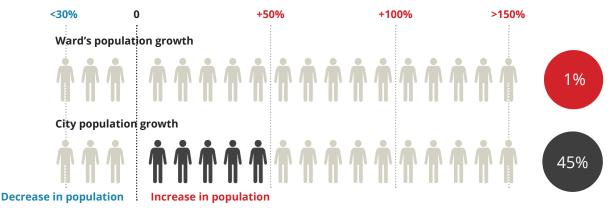
What is the population growth in your Ward and City from 2001 to 2011?

28 846 **Ward Population 2011** 

28,508

Ward Population 2001







What is your Ward's share in Budget 2014-15?



is your Ward's share in **Budget 2014-15** 



is the average share of a Ward in Budget 2014-15

Rs.2,811 is allocated to every citizen in your ward



Have you got enough funds for your Ward, compared to what other Wards have got?

Your WQS is above average, your population growth is low and your per capita allocation is high

### How will you:

- Improve your Ward Quality Score
- Deal with your Ward's population growth
- Meet urgent needs of citizens in your Ward







www.ichangemycity.com/budget











Amenities









Total

Roads

Percentage (%)

2.5

Footpaths

1.2

Storm
Water
Drains

Garbage

Public

Playgrounds, Parks &

Other Infrastructure Lakes & Services

Others

Budget 2014-15	(in Rs. Crores)
0.2	0.1

0.0

0.0

0.0

0.0

0.4

4.9

0.6

7.4

6.8

84.0

0.0

0.0

0.0

8.1

100

Revised estimates 2013-14 (in Rs. Crores)

1.3

0.2

0.0

0.0

0.0

0.2

2.9

4.6



## What is the status of work in your ward budget 2014-15?



# 3.5 Cr. (43.2%)

What are the new works planned for 14-15?

# \_ <mark>「。</mark> (12.4%)

### **Spillover Works**

How many projects from past years remain incomplete?

# 3.5 Cr. (43.2%)

How much of your budget will go towards paying off bills from last year?


## 0.1 Cr.<sub>(1.2%)</sub>

## **Unassigned Works**

Where's the status of work for these projects?



## What other funds are there in Budget 2014-15 to develop your Ward?



## Funds for your Zone (53 Wards)













<sup>\*</sup> The funds for your AC are those funds which do not have the ward specified but can be assigned to any or all wards in your AC. The same applies for funds in your zone and the city. Speak to your corporator requesting for allocation from these buckets.



www.ichangemycity.com/budget

Area:

\*Inner Ward / Outer Ward :

## INNER WARD

WQS 2013 Rank

\*Inner Wards are mostly BMP Wards. Outer Wards were newly added to BMP in 2009.

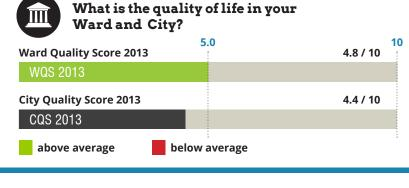
#178 SARAKKI Sri. S K Nataraj

Assembly Constituency (AC):

JAYANAGAR

Zone:

SOUTH BANGALORE





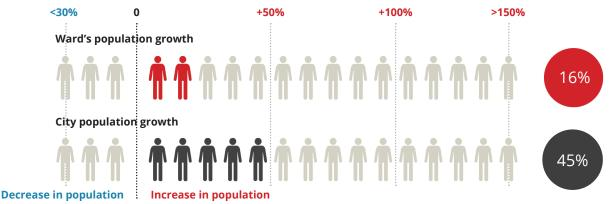
What is the population growth in your Ward and City from 2001 to 2011?

31,034 **Ward Population 2011** 

26,707

Ward Population 2001







What is your Ward's share in Budget 2014-15?



is your Ward's share in **Budget 2014-15** 



is the average share of a Ward in Budget 2014-15

Rs.2,811 is allocated to every citizen in your ward



Have you got enough funds for your Ward, compared to what other Wards have got?

Your WQS is above average, your population growth is low and your per capita allocation is high

#### How will you:

- Improve your Ward Quality Score
- Deal with your Ward's population growth
- Meet urgent needs of citizens in your Ward





www.ichangemycity.com/budget



















= Total

Roads

Footpaths

Storm Water Drains

Garbage

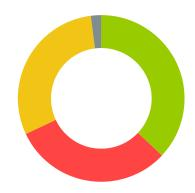
Public Amenities Playgrounds, Parks & Lakes

Other Infrastructure & Services Others

Percentage (%)									
	18.6	0.0	0.0	0.0	0.0	0.0	81.4	0.0	100
Budget 2014-15 (in Rs. Crores)									
	1.6	0.0	0.0	0.0	0.0	0.0	7.0	0.0	8.6
Revised estimates 2013-14 (in Rs. Crores)									
	0.0	0.7	0.0	0.0	0.0	0.0	3.4	0.0	4.1



# What is the status of work in your ward budget 2014-15?



3.2 Cr. (37.2%)

#### **Current Works**

What are the new works planned for 14-15?

2.6 Cr. (30.2%)

### **Spillover Works**

How many projects from past years remain incomplete?

2.7 Cr. (31.4%)

### **Pending Bills**

How much of your budget will go towards paying off bills from last year?

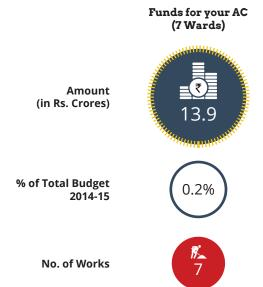
0.1 Cr.<sub>(1.2%)</sub>

### **Unassigned Works**

Where's the status of work for these projects?



# What other funds are there in Budget 2014-15 to develop your Ward?



# Funds for your Zone (53 Wards)







# Funds not assigned to any Ward/AC/Zone (all 198 Wards)





242

<sup>\*</sup> The funds for your AC are those funds which do not have the ward specified but can be assigned to any or all wards in your AC. The same applies for funds in your zone and the city. Speak to your corporator requesting for allocation from these buckets.



www.ichangemycity.com/budget

Area:

\*Inner Ward / Outer Ward :

## INNER WARD

WQS 2013 Rank

\*Inner Wards are mostly BMP Wards. Outer Wards were newly added to BMP in 2009.

## #179 SHAKAMBARI NAGAR

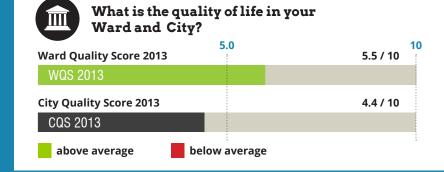
Sri. B Somashekar

Assembly Constituency (AC):

JAYANAGAR

Zone:

**SOUTH BANGALORE** 





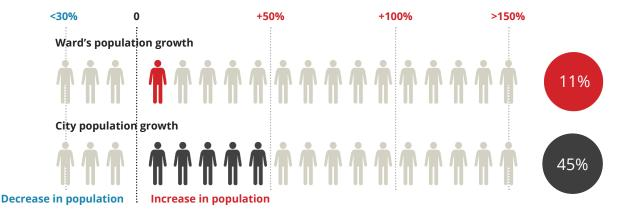
What is the population growth in your Ward and City from 2001 to 2011?

25 871 **Ward Population 2011** 

23,239

**Ward Population 2001** 







What is your Ward's share in Budget 2014-15?



is your Ward's share in **Budget 2014-15** 



is the average share of a Ward in Budget 2014-15

Rs.3,904 is allocated to every citizen in your ward



Have you got enough funds for your Ward, compared to what other Wards have got?

Your WQS is above average, your population growth is low and your per capita allocation is high

#### How will you:

- Improve your Ward Quality Score
- Deal with your Ward's population growth
- Meet urgent needs of citizens in your Ward







www.ichangemycity.com/budget



















= Total

Roads

Footpaths

Storm	
Water	
Drains	

Garbage

Public Amenities Playgrounds, Parks &

Other Infrastructure & Services Others

			Drains			Lakes	& Services		
	Percentage (%)								
	30.0	0.0	0.0	0.0	0.0	0.0	70.0	0.0	100
Budget 2014-15 (in Rs. Crores)									
	3.0	0.0	0.0	0.0	0.0	0.0	7.0	0.0	10.0
Revised estimates 2013-14 (in Rs. Crores)									
	0.0	0.0	0.0	0.0	0.0	0.0	3.4	0.0	3.4



# What is the status of work in your ward budget 2014-15?



3.2 Cr. (32.0%)

#### **Current Works**

What are the new works planned for 14-15?

1.0 Cr. (10.0%)

### **Spillover Works**

How many projects from past years remain incomplete?

2.7 Cr. (27.0%)

### **Pending Bills**

How much of your budget will go towards paying off bills from last year?


3.1 Cr. (31.0%)

### **Unassigned Works**

Where's the status of work for these projects?



# What other funds are there in Budget 2014-15 to develop your Ward?



# Funds for your Zone (53 Wards)













<sup>\*</sup> The funds for your AC are those funds which do not have the ward specified but can be assigned to any or all wards in your AC. The same applies for funds in your zone and the city. Speak to your corporator requesting for allocation from these buckets.



www.ichangemycity.com/budget

Area:

\*Inner Ward / Outer Ward :

## INNER WARD

WQS 2013 Rank

\*Inner Wards are mostly BMP Wards. Outer Wards were newly added to BMP in 2009.

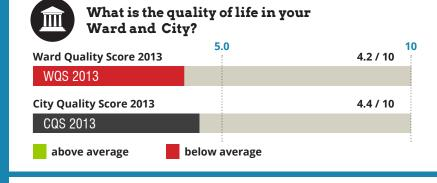
#180 BANASHANKARI TEMPLE WARD

Sri. A H Basavaraj

Assembly Constituency (AC): PADMANABHANAGAR

Zone:

SOUTH BANGALORE



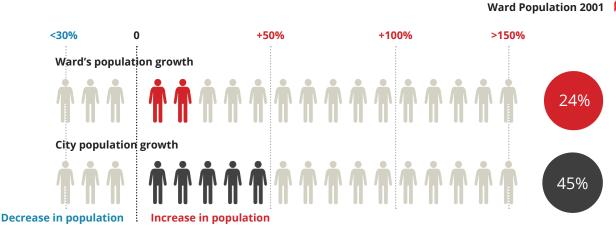
122/198



What is the population growth in your Ward and City from 2001 to 2011?

42 171 **Ward Population 2011** 

34,022





What is your Ward's share in Budget 2014-15?



is your Ward's share in **Budget 2014-15** 



is the average share of a Ward in Budget 2014-15

Rs.2,451 is allocated to every citizen in your ward



Have you got enough funds for your Ward, compared to what other Wards have got?

Your WQS is below average, your population growth is low and your per capita allocation is high

#### How will you:

- Improve your Ward Quality Score
- Deal with your Ward's population growth
- Meet urgent needs of citizens in your Ward





www.ichangemycity.com/budget



















Total

Roads

Footpaths

Storm Water Drains Garbage

Public Amenitie Playgrounds, Parks &

Other Infrastructure & Services Others

			Drains		Amemilies	Lakes	& Services		
	Percentage (%)								
	34.0	0.0	0.0	0.0	0.0	0.0	66.0	0.0	100
Budget 2014-15 (in Rs. Crores)									
	3.5	0.0	0.0	0.0	0.0	0.0	6.8	0.0	10.3
Revised estimates 2013-14 (in Rs. Crores)									
	0.0	0.0	0.0	0.0	0.0	0.0	2.9	0.0	2.9



# What is the status of work in your ward budget 2014-15?



3.3 Cr. (32.0%)

#### **Current Works**

What are the new works planned for 14-15?

# 1.5 Cr. (14.6%)

### **Spillover Works**

How many projects from past years remain incomplete?

# 2.4 Cr. (23.3%)

### **Pending Bills**

How much of your budget will go towards paying off bills from last year?


# 3.1 Cr. (30.1%)

### **Unassigned Works**

Where's the status of work for these projects?



# What other funds are there in Budget 2014-15 to develop your Ward?



# Funds for your Zone (53 Wards)







# Funds not assigned to any Ward/AC/Zone (all 198 Wards)





242

<sup>\*</sup> The funds for your AC are those funds which do not have the ward specified but can be assigned to any or all wards in your AC. The same applies for funds in your zone and the city. Speak to your corporator requesting for allocation from these buckets.



www.ichangemycity.com/budget

Area:

\*Inner Ward / Outer Ward :

### INNER WARD

WQS 2013 Rank

\*Inner Wards are mostly BMP Wards. Outer Wards were newly added to BMP in 2009.

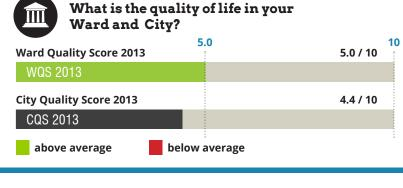
#181 KUMARASWAMY LAYOUT

Sri. H Suresh

Assembly Constituency (AC): PADMANABHANAGAR

Zone:

SOUTH BANGALORE



31/198



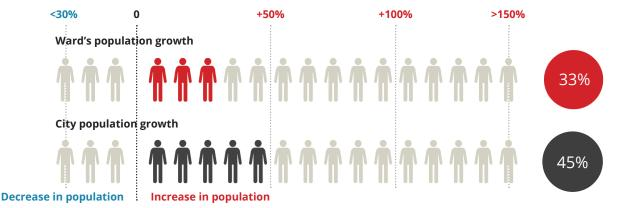
What is the population growth in your Ward and City from 2001 to 2011?

47,182 **Ward Population 2011** 

35,384

**Ward Population 2001** 







What is your Ward's share in Budget 2014-15?



is your Ward's share in **Budget 2014-15** 



is the average share of a Ward in Budget 2014-15

Rs.1,681 is allocated to every citizen in your ward



Have you got enough funds for your Ward, compared to what other Wards have got?

Your WQS is above average, your population growth is low and your per capita allocation is low

#### How will you:

- Improve your Ward Quality Score
- Deal with your Ward's population growth
- Meet urgent needs of citizens in your Ward





www.ichangemycity.com/budget



















Total

Roads

Footpaths

Storm Water Drains Garbage

Public Amenities

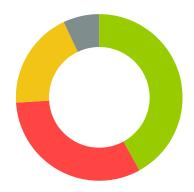
Playgrounds, Parks &

Other Infrastructure & Services Others

			Drains			Lakes	& Services		
P	ercentage (%)								
	7.6	0.0	0.0	0.0	6.3	0.0	86.1	0.0	100
В	Budget 2014-15	(in Rs. Crore	es)						
	0.6	0.0	0.0	0.0	0.5	0.0	6.8	0.0	7.9
R	Revised estimat	tes 2013-14 (	in Rs. Crores	5)					
	0.0	0.0	0.0	0.0	0.0	0.0	2.9	0.0	2.9



### What is the status of work in your ward budget 2014-15?



3.3 Cr. (41.8%)

#### **Current Works**

What are the new works planned for 14-15?

1.5 Cr. (19.0%)

#### **Spillover Works**

How many projects from past years remain incomplete?

2.5 Cr. (31.6%)

#### Pending Bills

How much of your budget will go towards paying off bills from last year?


0.6 Cr. (7.6%)

#### **Unassigned Works**

Where's the status of work for these projects?



### What other funds are there in Budget 2014-15 to develop your Ward?



### Funds for your Zone (53 Wards)







### Funds not assigned to any Ward/AC/Zone (all 198 Wards)





<sup>\*</sup> The funds for your AC are those funds which do not have the ward specified but can be assigned to any or all wards in your AC. The same applies for funds in your zone and the city. Speak to your corporator requesting for allocation from these buckets.



www.ichangemycity.com/budget

Area:

\*Inner Ward / Outer Ward :

### INNER WARD

WQS 2013 Rank

\*Inner Wards are mostly BMP Wards. Outer Wards were newly added to BMP in 2009.

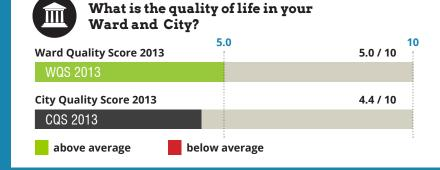
#182 PADMANABHA NAGAR

Sri. L Srinivas

Assembly Constituency (AC): PADMANABHANAGAR

Zone:

SOUTH BANGALORE



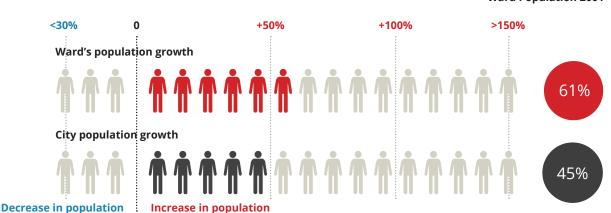


What is the population growth in your Ward and City from 2001 to 2011?

41,037 **Ward Population 2011** 

25,454

**Ward Population 2001** 





What is your Ward's share in Budget 2014-15?



is your Ward's share in **Budget 2014-15** 



is the average share of a Ward in Budget 2014-15

Rs.2,127 is allocated to every citizen in your ward



Have you got enough funds for your Ward, compared to what other Wards have got?

Your WQS is above average, your population growth is high and your per capita allocation is low

#### How will you:

- Improve your Ward Quality Score
- Deal with your Ward's population growth
- Meet urgent needs of citizens in your Ward





www.ichangemycity.com/budget



















= Total

Percentage (%)

Footpaths

Storm Water Drains

Garbage

Public Amenities

Playgrounds, Parks & Lakes

Other Infrastructure & Services

Others

reite	iitage (70)								
	5.7	0.0	0.0	0.0	4.6	11.5	78.2	0.0	100
Budg	et 2014-15 (in	Rs. Crores)							
	0.5	0.0	0.0	0.0	0.4	1.0	6.8	0.0	8.7
Revis	ed estimates	2013-14 (in	Rs. Crores)						
	0.0	0.0	0.0	0.0	0.0	1.0	2.9	0.0	3.9



### What is the status of work in your ward budget 2014-15?



### 3.8 Cr. (43.7%)

#### Current Works

What are the new works planned for 14-15?

### 1.0 Cr. (11.5%)

#### **Spillover Works**

How many projects from past years remain incomplete?

### 2.8 Cr. (32.2%)

#### **Pending Bills**

How much of your budget will go towards paying off bills from last year?


### 1.1 Cr. (12.6%)

#### **Unassigned Works**

Where's the status of work for these projects?



### What other funds are there in Budget 2014-15 to develop your Ward?



### Funds for your Zone (53 Wards)







### Funds not assigned to any Ward/AC/Zone (all 198 Wards)





<sup>\*</sup> The funds for your AC are those funds which do not have the ward specified but can be assigned to any or all wards in your AC. The same applies for funds in your zone and the city. Speak to your corporator requesting for allocation from these buckets.



www.ichangemycity.com/budget

Area:

 $1.1_{\mathrm{km}^2}$ 

\*Inner Ward / Outer Ward :

### **INNER WARD**

WQS 2013 Rank

\*Inner Wards are mostly BMP Wards. Outer Wards were newly added to BMP in 2009.

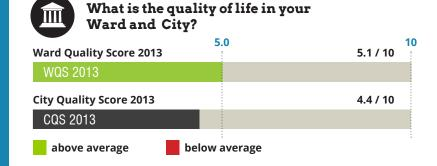


Sri. B S Venkataswamy Naidu

Assembly Constituency (AC): PADMANABHANAGAR

Zone:

SOUTH BANGALORE



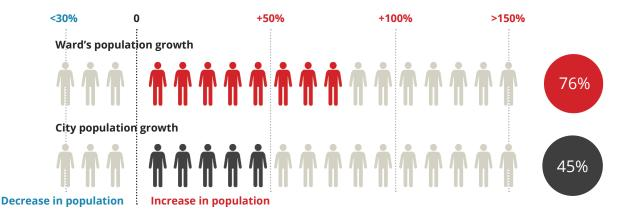
26/198

**###** 

What is the population growth in your Ward and City from 2001 to 2011?

43,364 Ward Population 2011

24,677 Ward Population 2001





What is your Ward's share in Budget 2014-15?



6.8 Cr.

is your Ward's share in Budget 2014-15



9.8Cr

is the average share of a Ward in Budget 2014-15

Rs.1,576 is allocated to every citizen in your ward



Have you got enough funds for your Ward, compared to what other Wards have got?

Your WQS is above average, your population growth is high and your per capita allocation is low

#### How will you:

- Improve your Ward Quality Score
- Deal with your Ward's population growth
- Meet urgent needs of citizens in your Ward





www.ichangemycity.com/budget



















= Total

Footpaths

Storm Water Drains

Garbage

Public Amenities

Playgrounds, Parks & Lakes


Other Infrastructure & Services

Others

							%)	Percentage (
100	0.0	100.0	0.0	0.0	0.0	0.0	0.0	0.0
						ores)	15 (in Rs. Cr	Budget 2014-
6.	0.0	6.8	0.0	0.0	0.0	0.0	0.0	0.0
					res)	4 (in Rs. Cro	nates 2013-1	Revised estin
2.	0.0	2.9	0.0	0.0	0.0	0.0	0.0	0.0



### What is the status of work in your ward budget 2014-15?



3.3 Cr. (48.5%)

#### **Current Works**

What are the new works planned for 14-15?

### 1.0 Cr. (14.7%)

#### **Spillover Works**

How many projects from past years remain incomplete?

### 2.4 Cr. (35.3%)

#### **Pending Bills**

How much of your budget will go towards paying off bills from last year?


### 0.1 Cr.<sub>(1.5%)</sub>

#### **Unassigned Works**

Where's the status of work for these projects?



### What other funds are there in Budget 2014-15 to develop your Ward?



#### Funds for your Zone (53 Wards)







### Funds not assigned to any Ward/AC/Zone (all 198 Wards)







<sup>\*</sup> The funds for your AC are those funds which do not have the ward specified but can be assigned to any or all wards in your AC. The same applies for funds in your zone and the city. Speak to your corporator requesting for allocation from these buckets.



www.ichangemycity.com/budget

Area:

\*Inner Ward / Outer Ward :

### OUTFR WARD

WQS 2013 Rank

\*Inner Wards are mostly BMP Wards. Outer Wards were newly added to BMP in 2009.

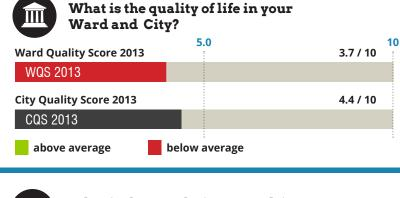
#184 UTTARAHALLI

Sri. K Ramesh Raju

**Assembly Constituency (AC):** BANGALORE SOUTH

Zone:

**RR NAGARA** 



162/198

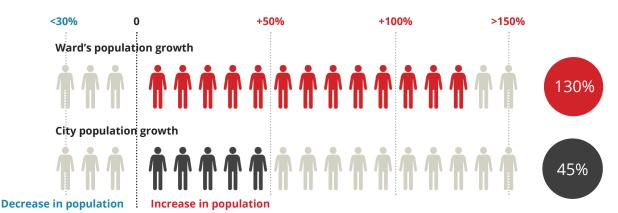


What is the population growth in your Ward and City from 2001 to 2011?

57,209 **Ward Population 2011** 

24,845

**Ward Population 2001** 





What is your Ward's share in Budget 2014-15?



is your Ward's share in **Budget 2014-15** 



is the average share of a Ward in Budget 2014-15

Rs.2,995 is allocated to every citizen in your ward



Have you got enough funds for your Ward, compared to what other Wards have got?

Your WQS is below average, your population growth is high and your per capita allocation is high

How will you:

- Improve your Ward Quality Score
- Deal with your Ward's population growth
- Meet urgent needs of citizens in your Ward





www.ichangemycity.com/budget



















Total

Garhage

Public

Playarounde

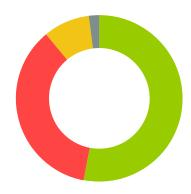
Other

Others

ROAGS	rootpatns	Water Drains	Garbage	Amenities	Parks & Lakes	Infrastructure & Services	Others	
Percentage (%)								
8.2	0.0	11.7	0.0	0.0	21.6	58.5	0.0	100
Budget 2014-15	(in Rs. Crore	s)						
1.4	0.0	2.0	0.0	0.0	3.7	10.0	0.0	17.1
Revised estimat	es 2013-14 (i	in Rs. Crores	5)					
0.6	0.0	0.0	0.0	0.0	2.3	4.4	0.0	7.3



### What is the status of work in your ward budget 2014-15?



### 9.1 Cr. (53.2%)

What are the new works planned for 14-15?

### 1.6 Cr. (9.4%)

#### **Spillover Works**

How many projects from past years remain incomplete?

### 6.1 Cr. (35.7%)

### **Pending Bills**

How much of your budget will go towards paying off bills from last year?


### 0.3 Cr.<sub>(1.7%)</sub>

#### **Unassigned Works**

Where's the status of work for these projects?



### What other funds are there in Budget 2014-15 to develop your Ward?



#### Funds for your Zone (8 Wards)







#### Funds not assigned to any Ward/AC/Zone (all 198 Wards)







<sup>\*</sup> The funds for your AC are those funds which do not have the ward specified but can be assigned to any or all wards in your AC. The same applies for funds in your zone and the city. Speak to your corporator requesting for allocation from these buckets.

What is the quality of life in your



www.ichangemycity.com/budget

Area:

\*Inner Ward / Outer Ward :

### INNER WARD

WQS 2013 Rank

46 943

28,000

\*Inner Wards are mostly BMP Wards. Outer Wards were newly added to BMP in 2009.

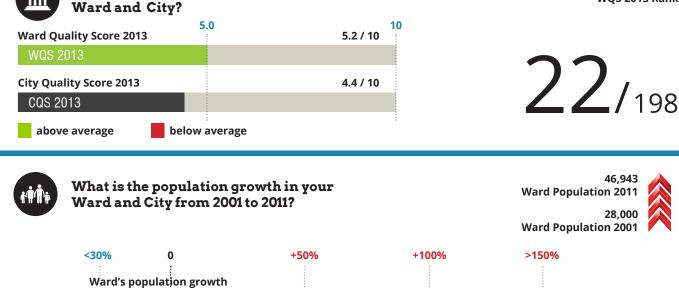
#185 YELCHENAHALLI

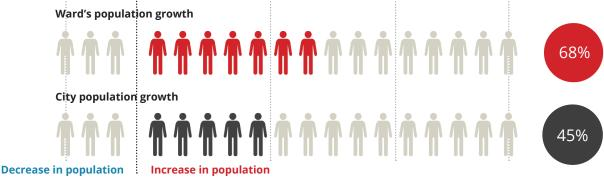
Sri. O Manjunath

**Assembly Constituency (AC): BANGALORE SOUTH** 

Zone:

**SOUTH BANGALORE** 







What is your Ward's share in Budget 2014-15?



is your Ward's share in **Budget 2014-15** 



is the average share of a Ward in Budget 2014-15

Rs.1,456 is allocated to every citizen in your ward



Have you got enough funds for your Ward, compared to what other Wards have got?

Your WQS is above average, your population growth is high and your per capita allocation is low

#### How will you:

- Improve your Ward Quality Score
- Deal with your Ward's population growth
- Meet urgent needs of citizens in your Ward





www.ichangemycity.com/budget



















= Total

Footpaths

Storm Water Drains

Garbage

Public Amenities

Playgrounds, Parks &

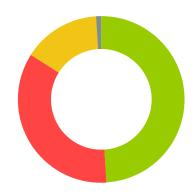
Other
Infrastructure
& Services

Others

			Drains			Lakes	& Services		
P	ercentage (%)								
	0.0	0.0	0.0	0.0	0.0	0.0	100.0	0.0	100
В	udget 2014-15	(in Rs. Crore	es)						
	0.0	0.0	0.0	0.0	0.0	0.0	6.8	0.0	6.8
R	evised estima	tes 2013-14 (	in Rs. Crores	5)					
	0.0	0.0	0.0	0.0	0.0	0.0	2.9	0.0	2.9



### What is the status of work in your ward budget 2014-15?



3.3 Cr. (48.5%)

#### **Current Works**

What are the new works planned for 14-15?

### 1.0 Cr. (14.7%)

#### **Spillover Works**

How many projects from past years remain incomplete?

### 2.4 Cr. (35.3%)

#### **Pending Bills**

How much of your budget will go towards paying off bills from last year?


### 0.1 Cr.<sub>(1.5%)</sub>

#### **Unassigned Works**

Where's the status of work for these projects?



### What other funds are there in Budget 2014-15 to develop your Ward?



#### Funds for your Zone (53 Wards)







### Funds not assigned to any Ward/AC/Zone (all 198 Wards)





<sup>\*</sup> The funds for your AC are those funds which do not have the ward specified but can be assigned to any or all wards in your AC. The same applies for funds in your zone and the city. Speak to your corporator requesting for allocation from these buckets.



www.ichangemycity.com/budget

Area:

 $1.3_{\mathrm{km}^2}$ 

\*Inner Ward / Outer Ward:

### **INNER WARD**

\*Inner Wards are mostly BMP Wards. Outer Wards were newly added to BMP in 2009.

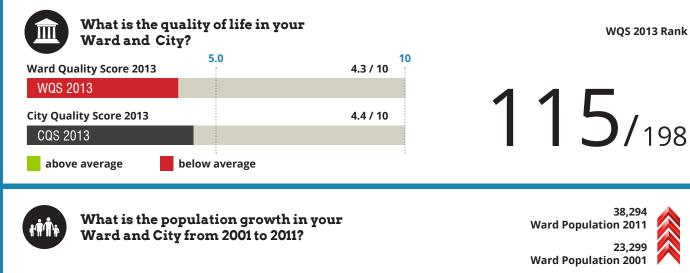
#186 JARAGANAHALLI

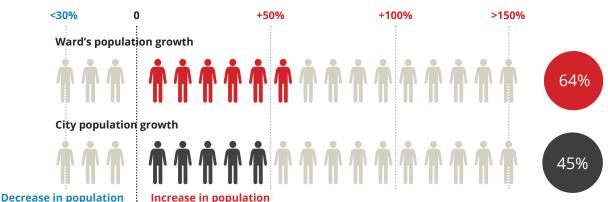
Smt. Suguna Balakrishna

Assembly Constituency (AC): BOMMANAHALLI

Zone :

**SOUTH BANGALORE** 







What is your Ward's share in Budget 2014-15?



6.8 Cr.

is your Ward's share in Budget 2014-15



9 8 Cr

is the average share of a Ward in Budget 2014-15

Rs.1,785 is allocated to every citizen in your ward



Have you got enough funds for your Ward, compared to what other Wards have got?

Your WQS is average, your population growth is high and your per capita allocation is low

#### How will you:

- Improve your Ward Quality Score
- Deal with your Ward's population growth
- Meet urgent needs of citizens in your Ward





www.ichangemycity.com/budget











0.0

0.0

0.0













100

6.8

Percentage (%)

0.0

0.0

0.0

Budget 2014-15 (in Rs. Crores)

Footpaths

0.0

0.0

Revised estimates 2013-14 (in Rs. Crores)

0.0

Storm Water Drains

0.0

0.0

0.0

Garbage

Public Amenities

0.0

0.0

0.0

Playgrounds, Parks & Lakes

0.0

0.0

0.0

Other Infrastructure & Services

100.0

6.8

2.9

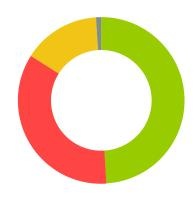
Others

0.0

0.0

0.0

### What is the status of work in your ward budget 2014-15?



### 3.3 Cr. (48.5%)

#### Current Works

What are the new works planned for 14-15?

### 1.0 Cr. (14.7%)

#### **Spillover Works**

How many projects from past years remain incomplete?

### 2.4 Cr. (35.3%)

#### **Pending Bills**

How much of your budget will go towards paying off bills from last year?

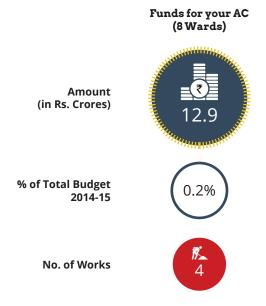
### 0.1 Cr.<sub>(1.5%)</sub>

#### **Unassigned Works**

Where's the status of work for these projects?



### What other funds are there in Budget 2014-15 to develop your Ward?



### Funds for your Zone (53 Wards)







### Funds not assigned to any Ward/AC/Zone (all 198 Wards)







<sup>\*</sup> The funds for your AC are those funds which do not have the ward specified but can be assigned to any or all wards in your AC. The same applies for funds in your zone and the city. Speak to your corporator requesting for allocation from these buckets.



www.ichangemycity.com/budget

Area:

\*Inner Ward / Outer Ward :

### OUTFR WARD

WQS 2013 Rank

\*Inner Wards are mostly BMP Wards. Outer Wards were newly added to BMP in 2009.

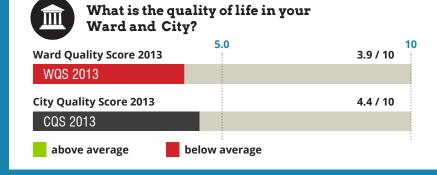
#187 PUTTENAHALLI

Sri. L Ramesh

Assembly Constituency (AC): BOMMANAHALLI

Zone:

BOMMANAHALLI



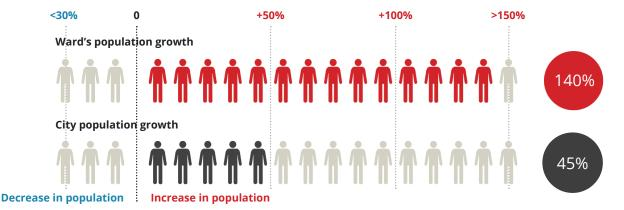
156/198



What is the population growth in your Ward and City from 2001 to 2011?

49 207 **Ward Population 2011** 20,544







What is your Ward's share in Budget 2014-15?



is your Ward's share in **Budget 2014-15** 



is the average share of a Ward in Budget 2014-15

Rs.2,098 is allocated to every citizen in your ward



Have you got enough funds for your Ward, compared to what other Wards have got?

Your WQS is below average, your population growth is high and your per capita allocation is low

How will you:

- Improve your Ward Quality Score
- Deal with your Ward's population growth
- Meet urgent needs of citizens in your Ward





www.ichangemycity.com/budget























Roads

Percentage (%)

0.0

Footpaths

0.0

Storm
Water
Drains

0.0

0.0

Garbage

0.0

Public Amenities

Playgrounds, Parks & Lakes

1.9

Other Infrastructure & Services

Others

Budget 2014-15	(in Rs. Crores)
0.0	0.0

0.0

0.0

0.0

0.2

10.1

98.1

0.0

0.0

10.3

100

Revised estimates 2013-14 (in Rs. Crores)

0.0 0.0

0.0

0.0

0.0

0.1

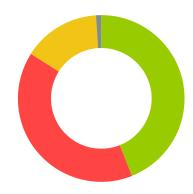
4.9

0.0

5.0



### What is the status of work in your ward budget 2014-15?



### 4.5 Cr. (43.7%)

#### **Current Works**

What are the new works planned for 14-15?

### 1.6 Cr. (15.5%)

### **Spillover Works**

How many projects from past years remain incomplete?

### 4.1 Cr. (39.8%)

#### **Pending Bills**

How much of your budget will go towards paying off bills from last year?

### 0.1 Cr.<sub>(1.0%)</sub>

#### **Unassigned Works**

Where's the status of work for these projects?



### What other funds are there in Budget 2014-15 to develop your Ward?

## Funds for your AC (8 Wards) **Amount** (in Rs. Crores) % of Total Budget 2014-15 No. of Works

#### Funds for your Zone (15 Wards)







#### Funds not assigned to any Ward/AC/Zone (all 198 Wards)







<sup>\*</sup> The funds for your AC are those funds which do not have the ward specified but can be assigned to any or all wards in your AC. The same applies for funds in your zone and the city. Speak to your corporator requesting for allocation from these buckets.



www.ichangemycity.com/budget

Area:

 $4.7_{\rm km^2}$ 

\*Inner Ward / Outer Ward :

### **OUTER WARD**

\*Inner Wards are mostly BMP Wards. Outer Wards were newly added to BMP in 2009.

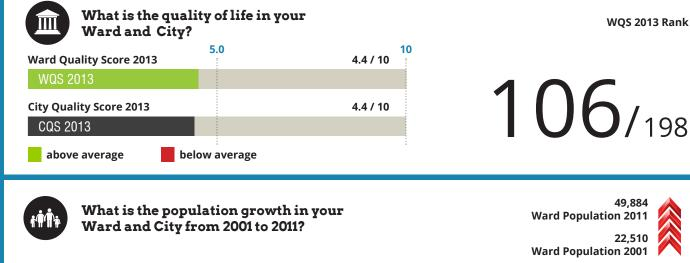
#188 BILEKHALLI

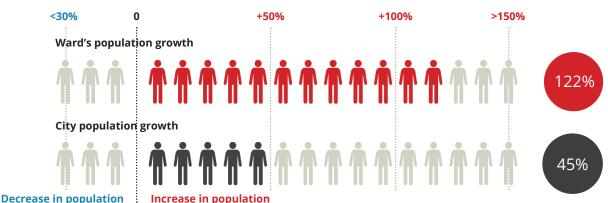
Smt. M Roopa Ramesh

Assembly Constituency (AC): BOMMANAHALLI

Zone :

**BOMMANAHALLI** 







₹

10.8 Cr. is your Ward's share in

**Budget 2014-15** 

9.8C

is the average share of a Ward in Budget 2014-15

Rs.2,170 is allocated to every citizen in your ward



Have you got enough funds for your Ward, compared to what other Wards have got?

Your WQS is average, your population growth is high and your per capita allocation is low

#### How will you:

- Improve your Ward Quality Score
- Deal with your Ward's population growth
- Meet urgent needs of citizens in your Ward





www.ichangemycity.com/budget





















= Total

Percentage (%)

Footpaths

Storm Water Drains

Garbage

Public Amenities

Playgrounds, Parks & Lakes

Other Infrastructure & Services

Others

100	0.0	90.7	0.0	0.0	0.0	0.0	0.0	9.3
						ores)	-15 (in Rs. Cr	Budget 2014
10.8	0.0	9.8	0.0	0.0	0.0	0.0	0.0	1.0
					res)	14 (in Rs. Cro	nates 2013-1	Revised esti
4 8	0.0	44	0.0	0.0	0.0	0.0	0.0	0.4



### What is the status of work in your ward budget 2014-15?



### 4.4 Cr. (40.8%)

#### **Current Works**

What are the new works planned for 14-15?

### 1.6 Cr. (14.8%)

#### **Spillover Works**

How many projects from past years remain incomplete?

### 4.7 Cr. (43.5%)

#### **Pending Bills**

How much of your budget will go towards paying off bills from last year?

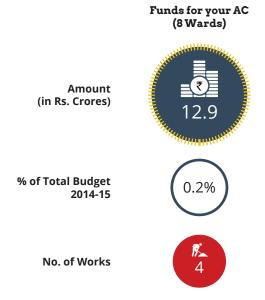
### 0.1 Cr. (0.9%)

#### **Unassigned Works**

Where's the status of work for these projects?



### What other funds are there in Budget 2014-15 to develop your Ward?



### Funds for your Zone (15 Wards)







### Funds not assigned to any Ward/AC/Zone (all 198 Wards)







<sup>\*</sup> The funds for your AC are those funds which do not have the ward specified but can be assigned to any or all wards in your AC. The same applies for funds in your zone and the city. Speak to your corporator requesting for allocation from these buckets.



www.ichangemycity.com/budget

Area:

\*Inner Ward / Outer Ward :

### OUTFR WARD

WQS 2013 Rank

\*Inner Wards are mostly BMP Wards. Outer Wards were newly added to BMP in 2009.

#189 HONGASANDRA

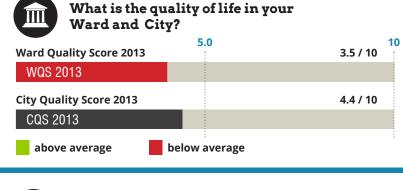
**Smt. Sukanda** 

Assembly Constituency (AC):

BOMMANAHALLI

Zone:

BOMMANAHALLI



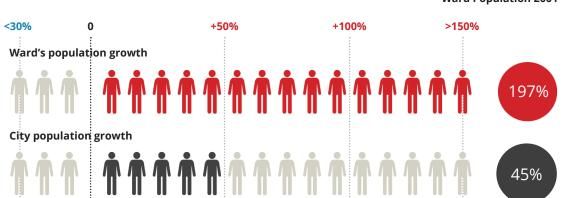
178/198



What is the population growth in your Ward and City from 2001 to 2011?

68 554 **Ward Population 2011** 

23,058 Ward Population 2001



**Decrease in population** 



What is your Ward's share in Budget 2014-15?



is your Ward's share in **Budget 2014-15** 



is the average share of a Ward in Budget 2014-15

Rs.1,441 is allocated to every citizen in your ward



Have you got enough funds for your Ward, compared to what other Wards have got?

Your WQS is below average, your population growth is high and your per capita allocation is low

#### How will you:

- Improve your Ward Quality Score
- Deal with your Ward's population growth
- Meet urgent needs of citizens in your Ward





www.ichangemycity.com/budget





















= Total

Roads

Footpaths

Storm
Water
Drains

Garbage

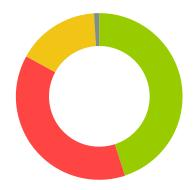
Public Amenities Playgrounds, Parks & Lakes

Other Infrastructure & Services Others

							)	Percentage (%)
100	0.0	100.0	0.0	0.0	0.0	0.0	0.0	0.0
						es)	5 (in Rs. Crore	Budget 2014-15
9.8	0.0	9.8	0.0	0.0	0.0	0.0	0.0	0.0
					s)	in Rs. Crore	ates 2013-14 (	Revised estima
4.4	0.0	4.4	0.0	0.0	0.0	0.0	0.0	0.0



### What is the status of work in your ward budget 2014-15?



4.4 Cr. (44.9%)

### **Current Works**

What are the new works planned for 14-15?

1.6 Cr. (16.3%)

#### **Spillover Works**

How many projects from past years remain incomplete?

3.7 Cr. (37.8%)

#### **Pending Bills**

How much of your budget will go towards paying off bills from last year?


0.1 Cr.<sub>(1.0%)</sub>

#### **Unassigned Works**

Where's the status of work for these projects?



### What other funds are there in Budget 2014-15 to develop your Ward?



### Funds for your Zone (15 Wards)







### Funds not assigned to any Ward/AC/Zone (all 198 Wards)





<sup>\*</sup> The funds for your AC are those funds which do not have the ward specified but can be assigned to any or all wards in your AC. The same applies for funds in your zone and the city. Speak to your corporator requesting for allocation from these buckets.



www.ichangemycity.com/budget

Area:

\*Inner Ward / Outer Ward :

### OUTFR WARD

WQS 2013 Rank

\*Inner Wards are mostly BMP Wards. Outer Wards were newly added to BMP in 2009.

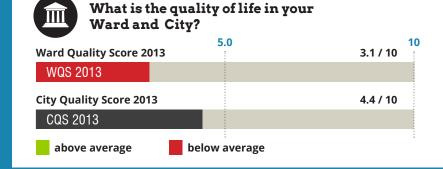
#190 MANGAMMANAPALYA

**Smt. Syed Haseena Taj** 

Assembly Constituency (AC): BOMMANAHALLI

Zone:

BOMMANAHALLI



187/198



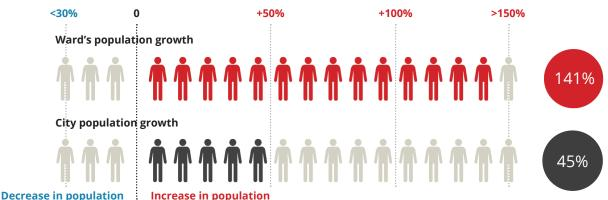
What is the population growth in your Ward and City from 2001 to 2011?

65 890 **Ward Population 2011** 

27,391

**Ward Population 2001** 







What is your Ward's share in Budget 2014-15?



is your Ward's share in **Budget 2014-15** 



is the average share of a Ward in Budget 2014-15

Rs.1,954 is allocated to every citizen in your ward



Have you got enough funds for your Ward, compared to what other Wards have got?

Your WQS is below average, your population growth is high and your per capita allocation is low

How will you:

- Improve your Ward Quality Score
- Deal with your Ward's population growth
- Meet urgent needs of citizens in your Ward





www.ichangemycity.com/budget



















= Total

00

Roads

Percentage (%)

0.0

Footpaths

Storm
Water
Drains

0.0

Garbage

0.0

Public Amenities

Playgrounds, Parks & Lakes

0.0

Other Infrastructure & Services

4.4

Others

	23.4	0.0	0.0	0.0	0.0	0.0	76.6	0.0	1
Bu	3.0	(in Rs. Crore	es) 0.0	0.0	0.0	0.0	9.8	0.0	12
Re	vised estimat	tes 2013-14 (	in Rs. Crores	;)					



### What is the status of work in your ward budget 2014-15?

0.0



4.4 Cr. (34.4%)

0.0

#### **Current Works**

What are the new works planned for 14-15?

1.6 Cr. (12.5%)

#### **Spillover Works**

How many projects from past years remain incomplete?

3.7 Cr. (28.9%)

0.0

#### **Pending Bills**

How much of your budget will go towards paying off bills from last year?


3.1 Cr. (24.2%)

#### **Unassigned Works**

Where's the status of work for these projects?



### What other funds are there in Budget 2014-15 to develop your Ward?



### Funds for your Zone (15 Wards)







### Funds not assigned to any Ward/AC/Zone (all 198 Wards)





<sup>\*</sup> The funds for your AC are those funds which do not have the ward specified but can be assigned to any or all wards in your AC. The same applies for funds in your zone and the city. Speak to your corporator requesting for allocation from these buckets.



www.ichangemycity.com/budget

Area:

 $9.4_{\rm km^2}$ 

\*Inner Ward / Outer Ward :

### **OUTER WARD**

\*Inner Wards are mostly BMP Wards. Outer Wards were newly added to BMP in 2009.

#191 SINGASANDRA

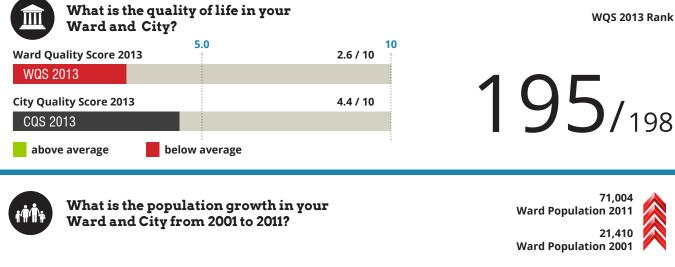
Smt. Kavitha Baburaj

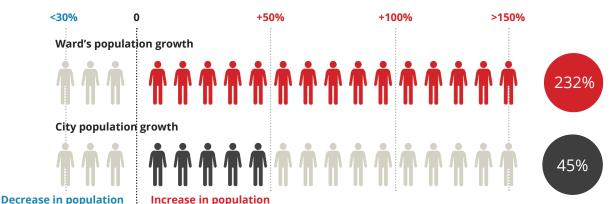
**Assembly Constituency (AC):** 

**ANEKAL** 

Zone:

BOMMANAHALLI







What is your Ward's share in Budget 2014-15?



9.8 Cr.

is your Ward's share in Budget 2014-15



9.8Cr

is the average share of a Ward in Budget 2014-15

Rs.1,391 is allocated to every citizen in your ward



Have you got enough funds for your Ward, compared to what other Wards have got?

Your WQS is below average, your population growth is high and your per capita allocation is low

#### How will you:

- Improve your Ward Quality Score
- Deal with your Ward's population growth
- Meet urgent needs of citizens in your Ward





www.ichangemycity.com/budget



















= Total

Footpaths

Storm Water

Garbage

Public

Playgrounds, Parks &


Other Infrastructure & Services

Others

			Drains		Amemues	Lakes	& Services		
F	Percentage (%)								
	0.0	0.0	0.0	0.0	0.0	0.0	100.0	0.0	100
ı	Budget 2014-15 (	in Rs. Crore	es)						
	0.0	0.0	0.0	0.0	0.0	0.0	9.8	0.0	9.8
ı	Revised estimat	es 2013-14 (	in Rs. Crores	;)					
	0.0	0.0	0.0	0.0	0.0	0.0	4.4	0.0	4.4



### What is the status of work in your ward budget 2014-15?



### 4.4 Cr. (44.9%)

#### **Current Works**

What are the new works planned for 14-15?

### 1.6 Cr. (16.3%)

#### **Spillover Works**

How many projects from past years remain incomplete?

### 3.7 Cr. (37.8%)

#### **Pending Bills**

How much of your budget will go towards paying off bills from last year?

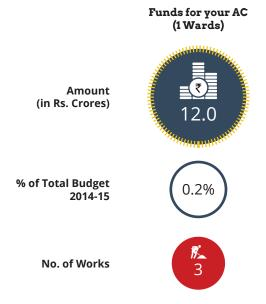
### 0.1 Cr.<sub>(1.0%)</sub>

#### **Unassigned Works**

Where's the status of work for these projects?



### What other funds are there in Budget 2014-15 to develop your Ward?



### Funds for your Zone (15 Wards)







### Funds not assigned to any Ward/AC/Zone (all 198 Wards)





<sup>\*</sup> The funds for your AC are those funds which do not have the ward specified but can be assigned to any or all wards in your AC. The same applies for funds in your zone and the city. Speak to your corporator requesting for allocation from these buckets.



www.ichangemycity.com/budget

Area:

18.8 km<sup>2</sup>

\*Inner Ward / Outer Ward :

### **OUTER WARD**

\*Inner Wards are mostly BMP Wards.
Outer Wards were newly added to BMP in 2009.

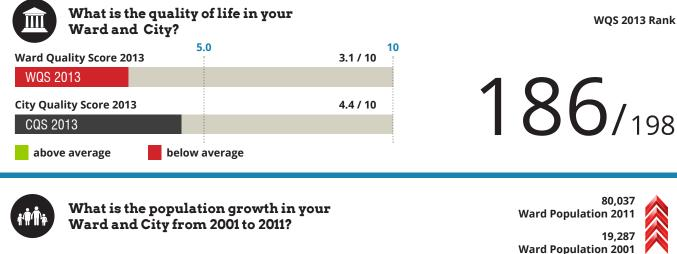
#192 BEGUR

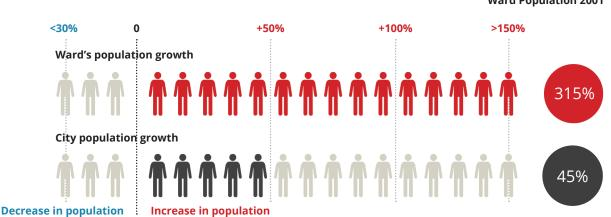
Sri. M Srinivas

Assembly Constituency (AC): BANGALORE SOUTH

Zone:

**BOMMANAHALLI** 







What is your Ward's share in Budget 2014-15?



9.8 Cr.

is your Ward's share in Budget 2014-15



9.8Cr

is the average share of a Ward in Budget 2014-15

Rs.1,234 is allocated to every citizen in your ward



Have you got enough funds for your Ward, compared to what other Wards have got?

Your WQS is below average, your population growth is high and your per capita allocation is low

#### How will you:

- Improve your Ward Quality Score
- Deal with your Ward's population growth
- Meet urgent needs of citizens in your Ward





www.ichangemycity.com/budget











Public

Amenities









Total

Footpaths

Storm Water Drains

Garbage

Lakes

Playgrounds, Parks &

Other Infrastructure & Services

Others

Perc	entage (%)								
	0.0	0.0	0.0	0.0	0.0	0.0	100.0	0.0	100
Bud	get 2014-15 (	in Rs. Crores	5)						
	0.0	0.0	0.0	0.0	0.0	0.0	9.8	0.0	9.8
Revi	sed estimate	es 2013-14 (i	n Rs. Crores	)					
	0.0	0.0	0.0	0.0	0.0	0.0	4.4	0.0	4.4



### What is the status of work in your ward budget 2014-15?



### 4.4 Cr. (44.9%)

#### **Current Works**

What are the new works planned for 14-15?

### 1.6 Cr. (16.3%)

#### **Spillover Works**

How many projects from past years remain incomplete?

### 3.7 Cr. (37.8%)

#### **Pending Bills**

How much of your budget will go towards paying off bills from last year?


### 0.1 Cr.<sub>(1.0%)</sub>

#### **Unassigned Works**

Where's the status of work for these projects?



### What other funds are there in Budget 2014-15 to develop your Ward?



#### Funds for your Zone (15 Wards)







#### Funds not assigned to any Ward/AC/Zone (all 198 Wards)







<sup>\*</sup> The funds for your AC are those funds which do not have the ward specified but can be assigned to any or all wards in your AC. The same applies for funds in your zone and the city. Speak to your corporator requesting for allocation from these buckets.



www.ichangemycity.com/budget

Area:

\*Inner Ward / Outer Ward :

### OUTFR WARD

WQS 2013 Rank

\*Inner Wards are mostly BMP Wards. Outer Wards were newly added to BMP in 2009.

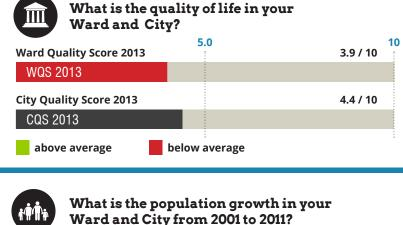
#193 ARAKERE

Sri. A N Purushotham

Assembly Constituency (AC): BOMMANAHALLI

Zone:

**BOMMANAHALLI** 



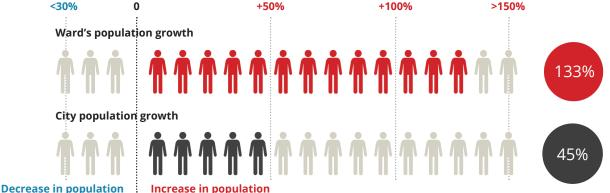
155/198



Ward and City from 2001 to 2011?

58 355 **Ward Population 2011** 

25,003 Ward Population 2001





What is your Ward's share in Budget 2014-15?



is your Ward's share in **Budget 2014-15** 



is the average share of a Ward in Budget 2014-15

Rs.1,693 is allocated to every citizen in your ward



Have you got enough funds for your Ward, compared to what other Wards have got?

Your WQS is below average, your population growth is high and your per capita allocation is low

#### How will you:

- Improve your Ward Quality Score
- Deal with your Ward's population growth
- Meet urgent needs of citizens in your Ward





www.ichangemycity.com/budget





















= Total

Roads

Footpaths

Storm
Water
Drains

Garbage

Public Amenities Playgrounds, Parks &

Other Infrastructure & Services Others

			Drains			Lakes	& Services		
Percentage (%)									
	0.0	0.0	0.0	0.0	0.0	0.0	100.0	0.0	100
Budget 2014-15 (in Rs. Crores)									
	0.0	0.0	0.0	0.0	0.0	0.0	9.8	0.0	9.8
Revised estimates 2013-14 (in Rs. Crores)									
	0.0	0.0	0.0	0.0	0.0	0.0	4.4	0.0	4.4



### What is the status of work in your ward budget 2014-15?



4.4 Cr. (44.9%)

### **Current Works**

What are the new works planned for 14-15?

1.6 Cr. (16.3%)

#### **Spillover Works**

How many projects from past years remain incomplete?

3.7 Cr. (37.8%)

#### **Pending Bills**

How much of your budget will go towards paying off bills from last year?


0.1 Cr.<sub>(1.0%)</sub>

#### **Unassigned Works**

Where's the status of work for these projects?



### What other funds are there in Budget 2014-15 to develop your Ward?



#### Funds for your Zone (15 Wards)







### Funds not assigned to any Ward/AC/Zone (all 198 Wards)





<sup>\*</sup> The funds for your AC are those funds which do not have the ward specified but can be assigned to any or all wards in your AC. The same applies for funds in your zone and the city. Speak to your corporator requesting for allocation from these buckets.



www.ichangemycity.com/budget

Area:

\*Inner Ward / Outer Ward :

### OUTFR WARD

WQS 2013 Rank

\*Inner Wards are mostly BMP Wards. Outer Wards were newly added to BMP in 2009.

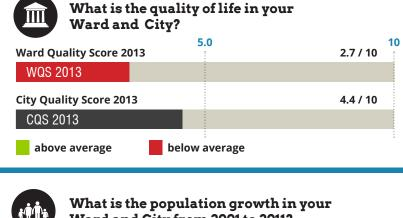
#194 GOTTIGERE

Smt. S K Pushpa

**Assembly Constituency (AC):** BANGALORE SOUTH

Zone:

**BOMMANAHALLI** 



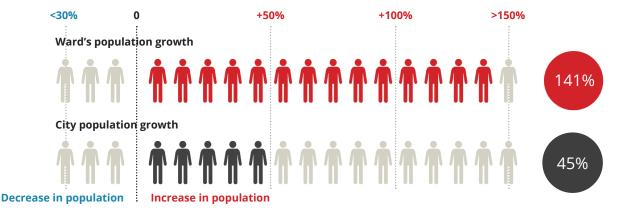
194/198



Ward and City from 2001 to 2011?

51,911 **Ward Population 2011** 21,526







What is your Ward's share in Budget 2014-15?



is your Ward's share in **Budget 2014-15** 



is the average share of a Ward in Budget 2014-15

Rs.1,903 is allocated to every citizen in your ward



Have you got enough funds for your Ward, compared to what other Wards have got?

Your WQS is below average, your population growth is high and your per capita allocation is low

How will you:

- Improve your Ward Quality Score
- Deal with your Ward's population growth
- Meet urgent needs of citizens in your Ward





www.ichangemycity.com/budget











Public

Amenities

0.0









Total

Percentage (%)

0.0

0.0

Footpaths

Storm Water Drains

0.0

Garbage

Playgrounds, Parks &

Lakes

0.0

Other Infrastructure & Services

100.0

Others

0.0

Revised estimat
0.0

0.0

0.0

0.0

0.0

0.0

0.0

0.0

9.8

0.0

9.8

100

### tes 2013-14 (in Rs. Crores)

0.0	0.0

Budget 2014-15 (in Rs. Crores)

0

0.0

0.0

0.0

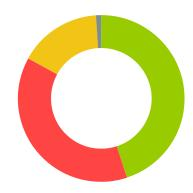
0.0

4.4

0.0



### What is the status of work in your ward budget 2014-15?



### 4.4 Cr. (44.9%)

#### **Current Works**

What are the new works planned for 14-15?

### 1.6 Cr. (16.3%)

#### **Spillover Works**

How many projects from past years remain incomplete?

### 3.7 Cr. (37.8%)

#### **Pending Bills**

How much of your budget will go towards paying off bills from last year?


### 0.1 Cr.<sub>(1.0%)</sub>

### **Unassigned Works**

Where's the status of work for these projects?



### What other funds are there in Budget 2014-15 to develop your Ward?



#### Funds for your Zone (15 Wards)







#### Funds not assigned to any Ward/AC/Zone (all 198 Wards)







<sup>\*</sup> The funds for your AC are those funds which do not have the ward specified but can be assigned to any or all wards in your AC. The same applies for funds in your zone and the city. Speak to your corporator requesting for allocation from these buckets.



www.ichangemycity.com/budget

Area:

\*Inner Ward / Outer Ward :

### OUTFR WARD

WQS 2013 Rank

\*Inner Wards are mostly BMP Wards. Outer Wards were newly added to BMP in 2009.

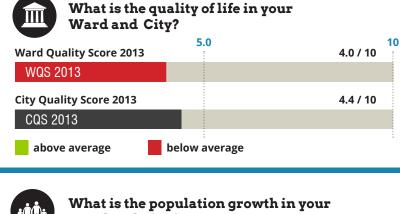
#195 KONANKUNTE

Smt. S Shashirekha Jayram

Assembly Constituency (AC): BANGALORE SOUTH

Zone:

**BOMMANAHALLI** 



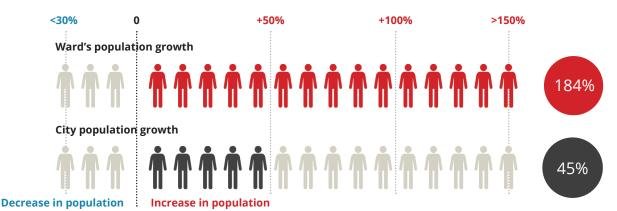
148/198



Ward and City from 2001 to 2011?

57.335 **Ward Population 2011** 20,181 Ward Population 2001







What is your Ward's share in Budget 2014-15?



is your Ward's share in **Budget 2014-15** 



is the average share of a Ward in Budget 2014-15

Rs.2,427 is allocated to every citizen in your ward



Have you got enough funds for your Ward, compared to what other Wards have got?

Your WQS is below average, your population growth is high and your per capita allocation is high

#### How will you:

- Improve your Ward Quality Score
- Deal with your Ward's population growth
- Meet urgent needs of citizens in your Ward





www.ichangemycity.com/budget



















Total

Roads

Percentage (%)

29.5

Footpaths

0.0

Storm
Water
Drains

0.0

Garbage

Public Amenities

Playgrounds, Parks & Lakes

0.0

Other Infrastructure & Services

70.5

Others

0.0

4.1 0.0
---------

Budget 2014-15 (in Rs. Crores)

0.0

0.0

0.0

0.0

0.0

0.0

9.8

0.0

13.9

100

Revised estimates 2013-14 (in Rs. Crores)

0.0 0.0

0.0

0.0

0.0

0.0

4.4

0.0



### What is the status of work in your ward budget 2014-15?



4.4 Cr. (31.7%)

#### **Current Works**

What are the new works planned for 14-15?

1.6 Cr. (11.5%)

#### **Spillover Works**

How many projects from past years remain incomplete?

4.8 Cr. (34.5%)

How much of your budget will go towards paying off bills from last year?


3.1 Cr.<sub>(22.3%)</sub>

#### **Unassigned Works**

Where's the status of work for these projects?



### What other funds are there in Budget 2014-15 to develop your Ward?



#### Funds for your Zone (15 Wards)







#### Funds not assigned to any Ward/AC/Zone (all 198 Wards)







<sup>\*</sup> The funds for your AC are those funds which do not have the ward specified but can be assigned to any or all wards in your AC. The same applies for funds in your zone and the city. Speak to your corporator requesting for allocation from these buckets.



www.ichangemycity.com/budget

Area:

\*Inner Ward / Outer Ward :

### OUTFR WARD

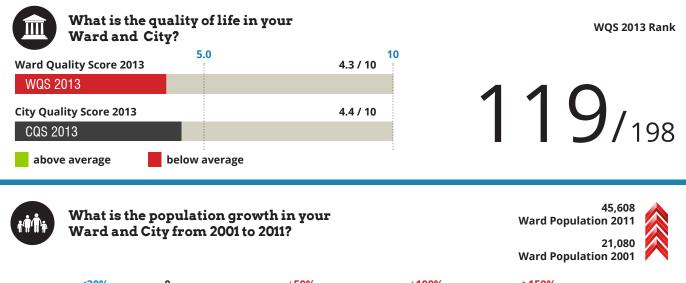
\*Inner Wards are mostly BMP Wards. Outer Wards were newly added to BMP in 2009.

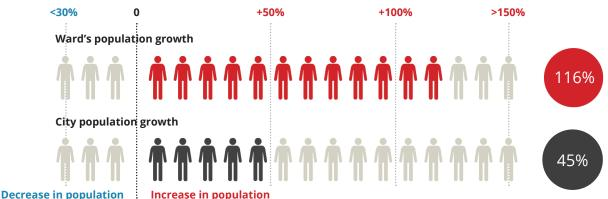
#196 ANJANAPURA

Sri. S Gangadhar

**Assembly Constituency (AC): BANGALORE SOUTH** 

**BOMMANAHALLI** 







**Budget 2014-15** 

is your Ward's share in is the average share of a Ward in Budget 2014-15

Rs.2,224 is allocated to every citizen in your ward



Have you got enough funds for your Ward, compared to what other Wards have got?

Your WQS is below average, your population growth is high and your per capita allocation is low

#### How will you:

- Improve your Ward Quality Score
- Deal with your Ward's population growth
- Meet urgent needs of citizens in your Ward





www.ichangemycity.com/budget



















Total

Roads

Percentage (%)

0.0

Footpaths

0.0

Storm Water Drains

0.0

Garbage

Public Amenities

0.0

Playgrounds, Parks & Lakes

Other Infrastructure & Services

Others

0.0

0.0 0.0
---------

Budget 2014-15 (in Rs. Crores)

0.0

0.0

0.0

0.0

0.0

0.0

0.0

10.1

100.0

0.0

0.0

10.1

100

Revised estimates 2013-14 (in Rs. Crores)

0.0 0.0

0.0

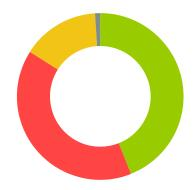
0.0

0.0

4.9



### What is the status of work in your ward budget 2014-15?



### 4.4 Cr. (43.6%)

#### **Current Works**

What are the new works planned for 14-15?

### 1.6 Cr. (15.8%)

#### **Spillover Works**

How many projects from past years remain incomplete?

### 4.0 Cr. (39.6%)

#### **Pending Bills**

How much of your budget will go towards paying off bills from last year?


### 0.1 Cr.<sub>(1.0%)</sub>

### **Unassigned Works**

Where's the status of work for these projects?



### What other funds are there in Budget 2014-15 to develop your Ward?



#### Funds for your Zone (15 Wards)







#### Funds not assigned to any Ward/AC/Zone (all 198 Wards)







<sup>\*</sup> The funds for your AC are those funds which do not have the ward specified but can be assigned to any or all wards in your AC. The same applies for funds in your zone and the city. Speak to your corporator requesting for allocation from these buckets.



www.ichangemycity.com/budget

Area:

\*Inner Ward / Outer Ward :

### OUTFR WARD

WQS 2013 Rank

\*Inner Wards are mostly BMP Wards. Outer Wards were newly added to BMP in 2009.

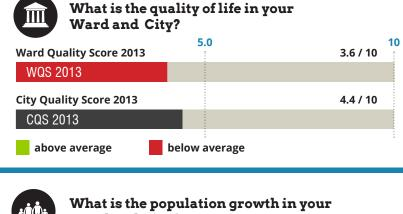
#197 VASANTHAPURA

Smt. A Vijaya

Assembly Constituency (AC): **BANGALORE SOUTH** 

Zone:

**BOMMANAHALLI** 



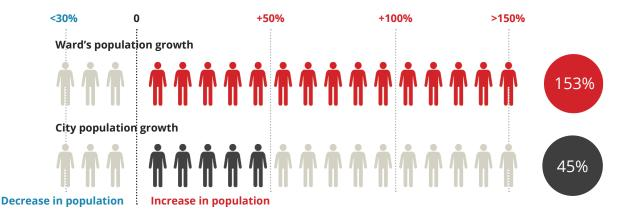
173/198



Ward and City from 2001 to 2011?

62 057 **Ward Population 2011** 

**Ward Population 2001** 





What is your Ward's share in Budget 2014-15?



is your Ward's share in **Budget 2014-15** 



is the average share of a Ward in Budget 2014-15

Rs.1,648 is allocated to every citizen in your ward



Have you got enough funds for your Ward, compared to what other Wards have got?

Your WQS is below average, your population growth is high and your per capita allocation is low

#### How will you:

- Improve your Ward Quality Score
- Deal with your Ward's population growth
- Meet urgent needs of citizens in your Ward





www.ichangemycity.com/budget



















Total

Roads

Footpaths

Storm
Water
Drains

Garbage

Public Amenities

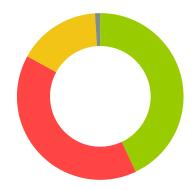
Playgrounds, Parks & Lakes

Other Infrastructure & Services Others

Percentage (%)										
100	0.0	96.1	0.0	0.0	0.0	0.0	0.0	3.9		
Budget 2014-15 (in Rs. Crores)										
10.2	0.0	9.8	0.0	0.0	0.0	0.0	0.0	0.4		
Revised estimates 2013-14 (in Rs. Crores)										
4.4	0.0	4.4	0.0	0.0	0.0	0.0	0.0	0.0		



### What is the status of work in your ward budget 2014-15?



4.4 Cr. (43.1%)

#### **Current Works**

What are the new works planned for 14-15?

1.6 Cr. (15.7%)

### Spillover Works

How many projects from past years remain incomplete?

4.1 Cr. (40.2%)

#### **Pending Bills**

How much of your budget will go towards paying off bills from last year?


0.1 Cr.<sub>(1.0%)</sub>

#### **Unassigned Works**

Where's the status of work for these projects?



### What other funds are there in Budget 2014-15 to develop your Ward?



### Funds for your Zone (15 Wards)







### Funds not assigned to any Ward/AC/Zone (all 198 Wards)





<sup>\*</sup> The funds for your AC are those funds which do not have the ward specified but can be assigned to any or all wards in your AC. The same applies for funds in your zone and the city. Speak to your corporator requesting for allocation from these buckets.



www.ichangemycity.com/budget

Area:

28.6 km²

\*Inner Ward / Outer Ward :

### **OUTER WARD**

\*Inner Wards are mostly BMP Wards.
Outer Wards were newly added to BMP in 2009.

#198 HEMMIGEPURA

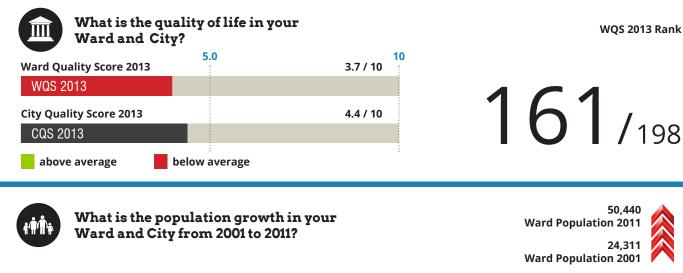
Smt. Veena Nagaraju

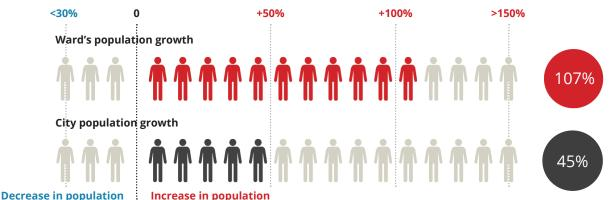
Assembly Constituency (AC):

YESHWANTHPUR

Zone:

**RR NAGARA** 







16.3 Cr. is your Ward's share in

**Budget 2014-15** 

₹

9.8Cr

is the average share of a Ward in Budget 2014-15

Rs.3,247 is allocated to every citizen in your ward



## Have you got enough funds for your Ward, compared to what other Wards have got?

Your WQS is below average, your population growth is high and your per capita allocation is high

#### How will you:

- Improve your Ward Quality Score
- Deal with your Ward's population growth
- Meet urgent needs of citizens in your Ward





www.ichangemycity.com/budget









0.0

0.0

0.0













100

16.3

Roads

Percentage (%)

33.8

5.5

1.3

Budget 2014-15 (in Rs. Crores)

Footpaths

0.0

0.0

Revised estimates 2013-14 (in Rs. Crores)

0.0

Storm Water Drains

0.0

0.0

0.0

Garbage

age

Public Amenities

0.0

0.0

0.0

Playgrounds, Parks & Lakes

6.1

1.0

0.0

Other Infrastructure & Services

60.1

9.8

4.4

Others

0.0

0.0

0.0

### What is the status of work in your ward budget 2014-15?



4.4 Cr. (27.0%)

#### **Current Works**

What are the new works planned for 14-15?

1.6 Cr. (9.8%)

#### **Spillover Works**

How many projects from past years remain incomplete?

3.7 Cr. (22.7%)

#### **Pending Bills**

How much of your budget will go towards paying off bills from last year?


6.6 Cr. (40.5%)

#### **Unassigned Works**

Where's the status of work for these projects?



### What other funds are there in Budget 2014-15 to develop your Ward?



#### Funds for your Zone (8 Wards)





### Funds not assigned to any Ward/AC/Zone (all 198 Wards)





<sup>\*</sup> The funds for your AC are those funds which do not have the ward specified but can be assigned to any or all wards in your AC. The same applies for funds in your zone and the city. Speak to your corporator requesting for allocation from these buckets.